HOMECREST. OUTDOOR LIVING

CLASSIC. CONTEMPORARY. COMFORTABLE.

2022 COLLECTIONS







TABLE OF CONTENTS

Outdoor spaces are more important today than ever before. We crave fresh air and warm sunshine, and we love how time outside leaves us both relaxed and invigorated. With durable, timeless furniture from Homecrest, it's easy to create an outdoor haven that is comfortable and inviting. Browse our full lineup of stylish outdoor furniture so you can transform your outdoor space into your favorite living area.

CUSHION SEATING		TABL	TABLES		OUTDOOR ESSENTIALS	
6	Allure	72	Breeze	141	Fire Jewelry	
10	Elements	92	Concrete	141	Fire Table Accessories	
18	Emory	74	Dockside	141	Table Accessories	
22	Grace	76	Eden	143	Throw Pillows	
30	Holly Hill	78	Glass	144	Umbrellas & Bases	
38	Liberty	80	Mesh			
40	Magneta	84	Mode	FABR	ICS & FINISHES	
44	Revive	88	Mode Club	154	Brisa® Fabrics	
50	Sutton	100	Sandstone	156	Finishes	
		108	Shadow Rock	154	Outdura® Fabrics	
AIR SEATING		116	Slate	154	Recacril® Fabrics	
12	Elements	124	Stonegate	152	Sensation Fabrics	
24	Grace	132	Timber	153	Slingable Fabrics	
34	Infiniti			154	Sunbrella® Fabrics	
46	46 Revive FI		TABLES	154	Tempotest® Fabrics	
		73	Breeze	154	Welt Fabrics	
SLING SEATING		96	Concrete			
8	Allure	85	Mode	EXTR	EXTRAS	
14	Elements	104	Sandstone	155	Antimicrobial Properties	
16	Elevate	112	Shadow Rock	67	Café Seating	
20	Emory	120	Slate	160	Homecrest History	
26	Grace	128	Stonegate	158	Replacements	
28	Harbor	136	Timber	151	Seating Options	
32	Holly Hill			162	Warranty	
36	Kashton	UMB	UMBRELLAS			
42	Magneta	146	Arbor			
48	Stella	144	Market			

METAL SEATING

Sutton

147

Soren

56 Allure

58 Echo

60 Elevate

62 Florida

64 Manhattan

HOMECRES I...





MOTION AND COMFORT

Enjoy the outdoors in utmost relaxation with Homecrest stationary and motion pieces. Homecrest outdoor furniture has been a consumer favorite for decades, offering unsurpassed comfort and exceptional longevity. Available in sling, padded sling, air, and cushion.

ALLURE

ULTRACORE™ CUSHION | ALUMINUM

Allure modular is built on the comfort
Homecrest is known for. This collection features
sumptuous, all-weather cushions; generously
proportioned seating; and clean, modern
lines in a chic profile. While Allure modular
is exceptionally comfortable, it also allows
endless versatility for creating unique seating
configurations. This collection is perfect for
both residential and commercial usage.



ARMLESS CLUB CHAIR
1135A

H: 29" W: 34.5" D: 35.5" Seat Ht: 17" Arm Ht: N/A



CLUB CHAIR

C 1137A

H: 29" W: 36.5" D: 35.5" Seat Ht: 17" Arm Ht: 28"



Simply switch the back cushion to create a right arm or left arm club chair for endless configurations.



LEFT OR RIGHT ARM CLUB CHAIR

0 1137LR

H: 29" W: 35.5" D: 35.5" Seat Ht: 17" Arm Ht: 28"



CORNER

0 1110A

H: 29" W: 35.5" D: 35.5" Seat Ht: 17" Arm Ht: N/A



OTTOMAN

C 1112A

H: 17" W: 35.5" D: 35.5" Seat Ht: 17" Arm Ht: N/A



LEFT ARM PILLOW

0 1135POLH

H: 12" W: 4" D: 26.5" Seat Ht: N/A Arm Ht: N/A



RIGHT ARM PILLOW

0 1135PORH

H: 12" W: 4" D: 26.5" Seat Ht: N/A Arm Ht: N/A





Complete your outdoor space with coordinating Allure sling (shown on page 8) and mesh (shown on page 56) pieces!





ALLURE

SLING | ALUMINUM

The clean lines of the Allure collection, met with the strength and durability of powder-coated aluminum, provide premium comfort. Allure features a field-replaceable double layer sling with no welting, and carries an unprecedented sling warranty. The quick-drying café chairs are available with or without arms.



ARMLESS CAFÉ CHAIR

s 11350

H: 32.5" W: 20" D: 21" Seat Ht: 18" Arm Ht: N/A



ARMLESS CAFÉ CHAIR

s 12350 s 12350-4 (4 Pack*)

H: 32.5" W: 21.5" D: 21" Seat Ht: 18" Arm Ht: N/A (Stackable: 4-6)



CAFÉ CHAIR

s 11370

H: 32.5" W: 22.5" D: 21" Seat Ht: 18" Arm Ht: 24.5"



CAFÉ CHAIR

S 12370 S 12370-4 (4 Pack*)

H: 32.5" W: 24.5" D: 21" Seat Ht: 18" Arm Ht: 24.5" (Stackable: 4-6)



CHAT CHAIR

s 11380

H: 31" W: 28" D: 24.5" Seat Ht: 16.5" Arm Ht: 21.5"



ARMLESS BALCONY STOOL

s 11550

H: 38.5" W: 20" D: 21" Seat Ht: 24" Arm Ht: N/A



BALCONY STOOL

s 11580

H: 38.5" W: 24.5" D: 21" Seat Ht: 24" Arm Ht: 30.5"



ARMLESS BAR STOOL

s 11450

H: 43.5" W: 20" D: 21" Seat Ht: 29" Arm Ht: N/A



BAR STOOL

s 11480

H: 43.5" W: 24.5" D: 21" Seat Ht: 29" Arm Ht: 35.5"



s 11430

H: 31" W: 78" D: 24.5" Seat Ht: 16.5" Arm Ht: 21.5"



ARMLESS ADJUSTABLE CHAISE

s 11310 s 11310-2 (2 Pack*)

H: 35" W: 28" L: 77" Seat Ht: 16" Arm Ht: N/A (Stackable: 4-6)



ARMLESS ADJUSTABLE CHAISE (with Wheels)

S 11300 S 11300-2 (2 Pack*)

H: 35" W: 28" L: 77" Seat Ht: 16" Arm Ht: N/A (Stackable: 4-6)



ARMLESS ADJUSTABLE DOUBLE CHAISE

s 11310D

H: 35" W: 50.5" L: 77" Seat Ht: 16" Arm Ht: N/A



ARMLESS ADJUSTABLE DOUBLE CHAISE (with Wheels)

s 11300D

H: 35" W: 50.5" L: 77" Seat Ht: 16" Arm Ht: N/A




WIND KIT SET

11370WS - 5 66 lbs

Note: The Wind Kit set is not available on the chaises. When ordering a sofa, order three sets.



Our café chairs pair with café height tables. Want to use these café chairs with a dining height table? Add a Lift Kit (KIT175) to raise the 37XX series dining base on all Natural Series and Breeze tables an additional 1.75", increasing the table height from dining to café in minutes!





ELEMENTS

DREAMCORE™ CUSHION | ALUMINUM

With Homecrest's Elements cushion collection, you'll never have to sacrifice style for comfort again. This deep seating series combines the fresh and transitional look of Homecrest's popular Elements sling and air collections with the supreme comfort guaranteed by Homecrest's DreamCore cushions. These cushions use High Resilient foam to ensure durability, longevity, and unparalleled comfort. Unlike conventional foam, Homecrest's DreamCore cushions have an unbeatable elasticity, which makes for an unmatched seating experience.





CHAT CHAIR C 5139A

H: 35" W: 30" D: 33" Seat Ht: 18" Arm Ht: 23.5"



SWIVEL ROCKER CHAT CHAIR

C 5190A

H: 35" W: 30" D: 33" Seat Ht: 18" Arm Ht: 23.5"



HIGH BACK SWIVEL ROCKER CHAT CHAIR

C 5192A

H: 41" W: 30" D: 33" Seat Ht: 18" Arm Ht: 23.5"



LOVESEAT C 5142A

H: 35" W: 54" D: 33" Seat Ht: 18" Arm Ht: 23.5"



SOFA

C 5143A

H: 35" W: 78" D: 33" Seat Ht: 18" Arm Ht: 23.5"



ARMLESS CHAT CHAIR*

0 5139N

H: 35" W: 24.75" D: 33" Seat Ht: 18" Arm Ht: N/A



LEFT ARM CHAT CHAIR*

0 5139L

H: 35" W: 27.5" D: 33" Seat Ht: 18" Arm Ht: 23.5"



RIGHT ARM CHAT CHAIR*

© 5139R

H: 35" W: 27.5" D: 33" Seat Ht: 18" Arm Ht: 23.5"



ARMLESS LOVESEAT

c 5142N

H: 35" W: 48.75" D: 33" Seat Ht: 18" Arm Ht: N/A



LEFT ARM LOVESEAT

© 5142L

H: 35" W: 51.5" D: 33" Seat Ht: 18" Arm Ht: 23.5"



RIGHT ARM LOVESEAT*

© 5142R

H: 35" W: 51.5" D: 33" Seat Ht: 18" Arm Ht: 23.5"



ARMLESS SOFA*

C 5143N

H: 35" W: 72.75" D: 33" Seat Ht: 18" Arm Ht: N/A



LEFT ARM SOFA*

© 5143L

H: 35" W: 75.5" D: 33" Seat Ht: 18" Arm Ht: 23.5"



RIGHT ARM SOFA*

© 5143R

H: 35" W: 75.5" D: 33" Seat Ht: 18" Arm Ht: 23.5"



CORNER*

C 5110A

H: 35" W: 33" D: 33" Seat Ht: 18" Arm Ht: N/A



OTTOMAN

© 5112A

H: 16" W: 29.5" D: 27" Seat Ht: 16" Arm Ht: N/A





Cushions are secured to withstand wind and ensure long-lasting performance.



*Units are not standalone pieces. We recommend using end units with arms on all modular configurations due to exposed brackets on armless versions.

ELEMENTS

AlR | ALUMINUM

The Elements air collection features the appearance and comfort of deep seating in a foam-free, cushionless construction. Luxurious Sensation sling fabric is used for the ultimate in low-maintenance comfort and also features benefits such as exceptional shape retention and surface memory. The Elements double layer sling design is extremely comfortable and field-replaceable. Elements offers a versatile, stylish, and low-maintenance solution for your outdoor seating needs. Elements air coordinates with all Elements cushion and sling dining collections.



ARMLESS CHAT CHAIR

A 51AR350

H: 34" W: 26.5" D: 33" Seat Ht: 14.5" Arm Ht: N/A



CHAT CHAIR

A 51AR390

H: 34" W: 32.5" D: 33" Seat Ht: 14.5" Arm Ht: 21"



SWIVEL ROCKER CHAT CHAIR

A 51AR901

H: 34" W: 32.5" D: 33" Seat Ht: 14.5" Arm Ht: 21"



LEFT ARM CHAT CHAIR

A 51AR39L

H: 34" W: 29.5" D: 33" Seat Ht: 14.5" Arm Ht: 21"



RIGHT ARM CHAT CHAIR

A 51AR39R

H: 34" W: 29.5" D: 33" Seat Ht: 14.5" Arm Ht: 21"





ARMLESS LOVESEAT

A 51AR42N

H: 34" W: 52.5" D: 33" Seat Ht: 14.5" Arm Ht: N/A



LOVESEAT

A 51AR420

H: 34" W: 58.5" D: 33" Seat Ht: 14.5" Arm Ht: 21"



LEFT ARM LOVESEAT

A 51AR42L

H: 34" W: 55.5" D: 33" Seat Ht: 14.5" Arm Ht: 21"



RIGHT ARM LOVESEAT

A 51AR42R

H: 34" W: 55.5" D: 33" Seat Ht: 14.5" Arm Ht: 21"



ARMLESS SOFA

A 51AR43N

H: 34" W: 79" D: 33" Seat Ht: 14.5" Arm Ht: N/A



SOFA

A 51AR430

H: 34" W: 85" D: 33" Seat Ht: 14.5" Arm Ht: 21"



LEFT ARM SOFA

A 51AR43L

H: 34" W: 82" D: 33" Seat Ht: 14.5" Arm Ht: 21"



RIGHT ARM SOFA

A 51AR43R

H: 34" W: 82" D: 33" Seat Ht: 14.5" Arm Ht: 21"



MODE CORNER UNIT

1310016 - Side Table Height H: 16" W: 35.5" D: 23"

1310020 - End Table Height H: 20" W: 35.5" D: 23"



STONEGATE CORNER UNIT

1310016SG - Side Table Height H: 16.5" W: 37.5" D: 24"

1310020SG - End Table Height H: 21.5" W: 37.5" D: 24"

Note: Depending on the desired configuration and use, we recommend ordering multi-seat units versus single-seat units to eliminate multiple legs for a cleaner look (i.e. order an armless sofa versus three armless chat chairs).






ELEMENTS

SLING & PADDED | ALUMINUM

Available in: S Sling PS Padded Sling Dilection is an industry favorite.

Uniquely transitional and highly functional, Homecrest's Elements sling collection is an industry favorite. Subtle curves and simple angles combine to create a collection that can be artfully classic or freshly modern, depending on your design sensibilities and your outdoor space. Available in low back, high back, and balcony seating, Elements has the added versatility of complementing a wide range of deep seating styles with ease and grace.







LOW BACK SWIVEL ROCKER

s 51360 PS 51390 H: 35" W: 26" D: 30" Seat Ht: 17.5" Arm Ht: 24"



HIGH BACK DINING CHAIR

s 51379 PS 51479 H: 43.5" W: 26" D: 28.5" Seat Ht: 17.5" Arm Ht: 24"



HIGH BACK SWIVEL ROCKER

S 51900 PS 51910 H: 43.5" W: 26" D: 30" Seat Ht: 17.5" Arm Ht: 24"



SWIVEL ROCKER BALCONY STOOL

s 51780 Ps 51790 H: 40" W: 26" D: 30" Seat Ht: 21" Arm Ht: 29"



ARMLESS ADJUSTABLE CHAISE

S 10301 PS 10201 H: 43.5" W: 24" L: 82.5" Seat Ht: 16" Arm Ht: N/A



ELEVATE

SLING | ALUMINUM

The Elevate sling collection shows that elegance and strength can go hand in hand. Elevate features defined lines with added weight for resistance against strong winds. Created from custom, solid aluminum, these pieces offer tremendous resistance to wind, salt, sun, and snow. All these features combine to make Elevate sling ideal for hospitality, workplace, rooftop, and balcony environments.



ARMLESS CAFÉ CHAIR

\$ 56350 \$ 56350-2 (2 Pack*)
H: 32.5" W: 25" D: 21"
Seat Ht: 18" Arm Ht: N/A
(Stackable: 4-6)



CAFÉ CHAIR

\$ 56370 \$ 56370-2 (2 Pack*)
H: 32.5" W: 25" D: 21"
Seat Ht: 18" Arm Ht: 24"
(Stackable: 4-6)



ARMLESS BALCONY STOOL

s 56550

H: 38.5" W: 25" D: 21" Seat Ht: 24" Arm Ht: N/A



BALCONY STOOL

s 56570

H: 38.5" W: 25" D: 21" Seat Ht: 24" Arm Ht: 30"



ARMLESS BAR STOOL

s 56450

H: 44.5" W: 25" D: 21" Seat Ht: 30" Arm Ht: N/A




BAR STOOL

s 56470

H: 44.5" W: 25" D: 21" Seat Ht: 30" Arm Ht: 36"

TAKE NOTICE

Our café chairs pair with café height tables. Want to use these café chairs with a dining height table? Add a Lift Kit (KIT175) to raise the 37XX series dining base on all Natural Series and Breeze tables an additional 1.75", increasing the table height from dining to café in minutes!









EMORY

LUXE OUTDOOR CUSHION | ALUMINUM

Beautiful, strong, comfortable, and unbelievably functional, the Emory cushion collection has the perfect style for any outdoor space. Emory offers a wide variety of seating options, in both low and high back models, across gliding and swivel rocking motion pieces. Featuring Homecrest Luxe Outdoor cushions, Emory offers tremendous comfort and value in well-proportioned pieces that offer seating options for any space.



SWIVEL ROCKER CHAT CHAIR
2M90A

H: 36" W: 29.5" D: 35" Seat Ht: 18" Arm Ht: 24"

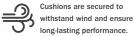


HIGH BACK SWIVEL ROCKER CHAT CHAIR

2M92A

H: 43" W: 29.5" D: 35" Seat Ht: 18" Arm Ht: 24"











SINGLE GLIDER ° 2M40A

H: 35" W: 29.5" D: 35" Seat Ht: 19" Arm Ht: 25"



HIGH BACK SINGLE GLIDER © 2M41A

H: 43" W: 29.5" D: 35" Seat Ht: 19" Arm Ht: 25"



LOVESEAT GLIDER

© 2M44A

H: 35" W: 55" D: 35" Seat Ht: 19" Arm Ht: 25"



SOFA GLIDER

© 2M46A

H: 35" W: 79.5" D: 35" Seat Ht: 19" Arm Ht: 25"



OTTOMAN

© 2M12A

H: 18.5" W: 27.5" D: 22.5" Seat Ht: 18.5" Arm Ht: N/A



EMORY

SLING & PADDED | ALUMINUM

Gorgeous artisanal styling meets rugged outdoor construction in the Emory sling collection. This collection features old-world scrolled solid aluminum and is not only visually engaging, but also remarkably comfortable. Available in both dining and balcony heights, Emory brings beauty and relaxation to the outdoors.



HIGH BACK DINING CHAIR

s 2M379 PS 2M479 H: 43.5" W: 24.5" D: 28.5" Seat Ht: 17.5" Arm Ht: 24"



HIGH BACK SWIVEL ROCKER

S 2M900 PS 2M910 H: 43.5" W: 24.5" D: 30" Seat Ht: 17.5" Arm Ht: 24"



SWIVEL ROCKER BALCONY STOOL

S 2M780 PS 2M790 H: 40" W: 24.5" D: 30" Seat Ht: 21" Arm Ht: 29"



ADJUSTABLE CHAISE

S 2M300 PS 2M200 H: 43.5" W: 25.5" L: 76" Seat Ht: 16" Arm Ht: 24"



Coordinate Emory sling collection pieces with Emory cushion, shown on page 18. There, you'll find great gliding and motion cushion pieces to complete your dream space!







GRACE

ULTRACORE™ CUSHION | ALUMINUM

Create the ultimate retreat with the elegant and inviting Grace collection. Grace offers a wide selection of freestanding and modular units in different orientations and sizes. This collection can be scaled to your space, and pieces can be freely moved to suit the needs of the moment. Unleash your inner designer and select complementary fabrics for back upholstery and seating fabrics. Grace features a 10" UltraCore seat cushion and contoured back cushion. Some pieces come standard with arm pillows, as shown in the images below.



CHAT CHAIR 0 10391

H: 31" W: 36" D: 33" Seat Ht: 16" Arm Ht: 23"



SWIVEL CHAT CHAIR

0 10991

H: 31" W: 36" D: 33" Seat Ht: 16" Arm Ht: 23"



0 10381

H: 31" W: 43" D: 33" Seat Ht: 16" Arm Ht: 23"



SWIVEL CLUB CHAIR

0 10981

H: 31" W: 43" D: 33" Seat Ht: 16" Arm Ht: 23"



LOVESEAT

0 10421

H: 31" W: 64" D: 33" Seat Ht: 16" Arm Ht: 23"



SOFA

0 10431

H: 31" W: 78" D: 33" Seat Ht: 16" Arm Ht: 23"



ARMLESS CHAT CHAIR*

C 1039N

H: 31" W: 28" D: 33" Seat Ht: 16" Arm Ht: N/A



LEFT ARM CHAT CHAIR*

0 1039L

H: 31" W: 32" D: 33" Seat Ht: 16" Arm Ht: 23"



RIGHT ARM CHAT CHAIR*

0 1039R

H: 31" W: 32" D: 33" Seat Ht: 16" Arm Ht: 23"



ARMLESS CLUB CHAIR*

0 1038N

H: 31" W: 35" D: 33" Seat Ht: 16" Arm Ht: N/A



LEFT ARM CLUB CHAIR*

0 1038L

H: 31" W: 39" D: 33" Seat Ht: 16" Arm Ht: 23"



RIGHT ARM CLUB CHAIR*

0 1038R

H: 31" W: 39" D: 33" Seat Ht: 16" Arm Ht: 23"



ARMLESS LOVESEAT*

0 1042N

H: 31" W: 56" D: 33" Seat Ht: 16" Arm Ht: N/A



LEFT ARM LOVESEAT*

0 1042L

H: 31" W: 60" D: 33" Seat Ht: 16" Arm Ht: 23"



RIGHT ARM LOVESEAT*

c 1042R

H: 31" W: 60" D: 33" Seat Ht: 16" Arm Ht: 23"



ARMLESS SOFA*

0 1043N

H: 31" W: 70" D: 33" Seat Ht: 16" Arm Ht: N/A



LEFT ARM SOFA*

0 1043L

H: 31" W: 74" D: 33" Seat Ht: 16" Arm Ht: 23"



RIGHT ARM SOFA*

0 1043R

H: 31" W: 74" D: 33" Seat Ht: 16" Arm Ht: 23"



CORNER*

0 10100

H: 31" W: 36" D: 36" Seat Ht: 16" Arm Ht: N/A



0 10120

H: 16" W: 28" D: 35" Seat Ht: 16" Arm Ht: N/A





Cushions are secured to withstand wind and ensure long-lasting performance.

Note: A solid color fabric selection is required for the back of each unit, with the cushion being the same color or a coordinating pattern. See page 154 for fabric information and options. Solid color fabrics that have a woven texture or color direction will run the opposite direction on the back frame slip cover of all Grace pieces. Grade and appropriate upcharge for the back frame slip cover fabric selection is calculated separately from the cushion fabric grade.



TAKE NOTICE

If you would like your cushion widths to match when creating a modular configuration, pair the chat chair with the loveseat and the club chair with the sofa.

PRODUCT FEATURE

Grace is constructed with 4" heavy wall aluminum extrusion arms and 10" foam core inserts that are wrapped in moisture-resistant ticking. The back is engineered with a multimedia cushion for added comfort.

Available in: Cushion



*Units are not standalone pieces. We recommend using end units with arms Grace cushion has coordinating sling pieces on pages 26 and 27. on all modular configurations due to exposed brackets on armless versions.

GRACE

AIR | ALUMINUM

Available in: A Air

The Grace air collection features the comfort of a deep seating piece in a foam-free, cushionless construction. Luxurious Sensation sling fabric is used for the ultimate in low-maintenance comfort and also features benefits such as exceptional shape retention and surface memory. The Grace air double layer sling design is durable and comfortable. Grace air offers a versatile, stylish, and low-maintenance solution for your outdoor seating needs and coordinates with all Grace cushion and sling pieces.



ARMLESS CHAT CHAIR

A 51AR350 H: 34" W: 26.5" D: 33" Seat Ht: 14.5" Arm Ht: N/A



A 10AR390 H: 34" W: 34.5" D: 33"

Seat Ht: 14.5" Arm Ht: 21"



SWIVEL ROCKER CHAT CHAIR

A 10AR901

H: 34" W: 34.5" D: 33" Seat Ht: 14.5" Arm Ht: 21"



LEFT ARM CHAT CHAIR

A 10AR39L

H: 34" W: 30.5" D: 33" Seat Ht: 14.5" Arm Ht: 21"



RIGHT ARM CHAT CHAIR

A 10AR39R

H: 34" W: 30.5" D: 33" Seat Ht: 14.5" Arm Ht: 21"





ARMLESS LOVESEAT

A 51AR42N

H: 34" W: 52.5" D: 33" Seat Ht: 14.5" Arm Ht: N/A



LOVESEAT

A 10AR420

H: 34" W: 60.5" D: 33" Seat Ht: 14.5" Arm Ht: 21"



LEFT ARM LOVESEAT

A 10AR42L

H: 34" W: 56.5" D: 33" Seat Ht: 14.5" Arm Ht: 21"



RIGHT ARM LOVESEAT

A 10AR42R

H: 34" W: 56.5" D: 33" Seat Ht: 14.5" Arm Ht: 21"



ARMLESS SOFA

A 51AR43N

H: 34" W: 79" D: 33" Seat Ht: 14.5" Arm Ht: N/A



SOFA

A 10AR430

H: 34" W: 87" D: 33" Seat Ht: 14.5" Arm Ht: 21"



LEFT ARM SOFA

A 10AR43L

H: 34" W: 83" D: 33" Seat Ht: 14.5" Arm Ht: 21"

Note: Depending on the desired configuration and use, we recommend ordering multi-seat units versus single-seat units to eliminate multiple legs for a cleaner look (i.e. order an armless sofa versus three armless chat chairs).



RIGHT ARM SOFA

A 10AR43R

H: 34" W: 83" D: 33" Seat Ht: 14.5" Arm Ht: 21"



MODE CORNER UNIT

1310016 - Side Table Height H: 16" W: 35.5" D: 23"


1310020 - End Table Height H: 20" W: 35.5" D: 23"



STONEGATE CORNER UNIT

1310016SG - Side Table Height H: 16.5" W: 37.5" D: 24"

1310020SG - End Table Height H: 21.5" W: 37.5" D: 24"



GRACE

SLING & PADDED | ALUMINUM

Grace sling offers clean lines and an open design, making it endlessly adaptable across all environments and design preferences. Its gentle minimalism allows it to stay current and fresh, even as trends evolve over time. Rock-solid aluminum and Homecrest's signature comfort make Grace a collection that is equally at home in commercial spaces and residential environments. When looking to furnish multiple areas at work or at play, complement Grace sling with cushion and air collections.





LOW BACK DINING CHAIR

s 10370 PS 10470 H: 35" W: 26.75" D: 26" Seat Ht: 17.5" Arm Ht: 23"



LOW BACK CAFÉ CHAIR

s 10680 PS 10690 H: 37.5" W: 26.75" D: 26" Seat Ht: 19.5" Arm Ht: 25"



ADJUSTABLE CHAISE

S 10302 PS 10202 H: 43.5" W: 27" L: 82.5" Seat Ht: 16" Arm Ht: 23.25"



ARMLESS ADJUSTABLE CHAISE

S 10301 PS 10201 H: 43.5" W: 24" L: 82.5" Seat Ht: 16" Arm Ht: N/A TAKE NOTICE

This collection features both dining and café height seating. Our café chairs pair with café height tables. Want to use these café chairs with a dining height table? Add a Lift Kit (KIT175) to raise the 37XX series dining base on all Natural Series and Breeze tables an additional 1.75", increasing the table height from dining to café in minutes!

Available in: S Sling PS Padded Sling



HARBOR

SLING & PADDED | ALUMINUM

Harbor features gently curved arms and our signature double layer sling. Harbor is one of our "Designed with Weight" collections, making it ideal for windy conditions. Custom aluminum extrusions are used for the arms and base to provide a low-maintenance and corrosion-free material for those high-wear components, while powder-coated, solid-steel cross bars and internal side rails add weight.



HIGH BACK DINING CHAIR

S 32379 PS 32479 H: 43" W: 24.5" D: 30" Seat Ht: 17.5" Arm Ht: 21.5"



HIGH BACK SWIVEL ROCKER

S 32910 PS 32900 H: 43" W: 24.5" D: 30" Seat Ht: 17.5" Arm Ht: 21.5"



LOW BACK CAFÉ CHAIR

s 32680 PS 32690 H: 37.5" W: 24.5" D: 30" Seat Ht: 19.5" Arm Ht: 23.5"



SWIVEL ROCKER BALCONY STOOL

s 32780 PS 32790 H: 36.5" W: 24" D: 30" Seat Ht: 21" Arm Ht: 29"



Frames are designed with added weight to withstand wind and stay in place.

PRODUCT FEATURE

This collection features powder-coated, solid-steel cross bars and internal side rails for added weight. The entire swivel rocker undercarriage is zinc-plated prior to powder coating. A 2-3/4" x 3/8" solid-steel plate is designed into the undercarriage for additional weight.





TAKE NOTICE

This collection features both dining and café height seating. Our café chairs pair with café height tables. Want to use these café chairs with a dining height table? Add a Lift Kit (KIT175) to raise the 37XX series dining base on all Natural Series and Breeze tables an additional 1.75", increasing the table height from dining to café in minutes!







HOLLY HILL

DINING CUSHION | ALUMINUM

The enduring appeal of the Holly Hill cushion collection is just one of the reasons it is an industry favorite. Our Holly Hill aluminum cushion collection is elegantly engineered and timeless in design. Cushions are removable and easy to care for. The Holly Hill cushion collection coordinates with all Holly Hill sling pieces.





HIGH BACK DINING CHAIR

c 2247F

H: 43" W: 24.5" D: 30" Seat Ht: 17.5" Arm Ht: 23.25"



HIGH BACK SWIVEL ROCKER

© 2292F

H: 45" W: 24.5" D: 30" Seat Ht: 18" Arm Ht: 23.5"



OTTOMAN

C 2212A

H: 17.5" W: 20" D: 17" Seat Ht: 17.5" Arm Ht: N/A

MIX @ MATCH

Coordinate Holly Hill cushion with Holly Hill sling pieces, shown on page 32. Both collections are industry favorites!

Available in: Cushion



HOLLY HILL

SLING & PADDED | ALUMINUM

An industry favorite, our Holly Hill collection is made of aluminum and comes in a wide variety of styles, frames, and seating options. With a simple design and broad appeal, this classic Homecrest collection lends itself to any environment. Holly Hill is available in sling and padded sling. Be sure to view the Holly Hill cushion collection for complementary pieces.



HIGH BACK DINING CHAIR

s 2A379 PS 2A479 H: 41" W: 24.5" D: 30"

Seat Ht: 17.5" Arm Ht: 23.25"



HIGH BACK SWIVEL ROCKER

S 2A900 PS 2A910 H: 42" W: 24.5" D: 30" Seat Ht: 17.5" Arm Ht: 23.25"



SWIVEL ROCKER BALCONY STOOL

S 2A780 PS 2A790 H: 40" W: 24.5" D: 30" Seat Ht: 21" Arm Ht: 29"



SWIVEL BAR STOOL

S 2A480 PS 2A490 H: 49" W: 24.5" D: 30" Seat Ht: 29.5" Arm Ht: 38.5"



HIGH BACK LOVESEAT GLIDER

S 2A449 PS 2A459 H: 42" W: 46" D: 30" Seat Ht: 17.5" Arm Ht: 24.25"



s 32121 PS 32131 H: 17.5" W: 20" D: 20.5" Seat Ht: 17.5" Arm Ht: N/A



Coordinate Holly Hill sling with Holly Hill cushion pieces, shown on page 30. Both collections are industry favorites!







INFINITI

AIR | ALUMINUM

Infiniti's generous proportions and simple design make it adaptable to all kinds of environments, space designs, and functional requirements. Crafted with Homecrest's elastomeric Sensation fabric, Infiniti offers a luxurious sit, as well as exceptional shape retention and surface memory, without the maintenance that comes with a traditional cushion. Paired with the adaptable Infiniti tables, this collection offers flexibility and the incomparable quality of Homecrest's American manufacturing.



ARMLESS CHAT CHAIR

A 21350

H: 34.5" W: 26.5" D: 34" Seat Ht: 18.5" Arm Ht: N/A



A 21120

H: 18" W: 26.5" D: 25.5" Seat Ht: N/A Arm Ht: N/A



ARMLESS CHAISE

A 21300

H: 34.5" W: 26.5" L: 52.5" Seat Ht: 18.5" Arm Ht: N/A



END TABLE

361235

H: 21" W: 12" L: 35"



COFFEE TABLE

362844 H: 18" W: 28" L: 44"



3610021 - End Table Height H: 21" W: 34" L: 23.5"







PRODUCT FEATURE

This collection comes with optional connectors. These easy-to-install hidden connectors help maintain a desired seating configuration. All units come standard with black floor glides.









KASHTON

SLING & PADDED | ALUMINUM

Celebrate outdoor dining with the Kashton collection from Homecrest. Featuring Homecrest's industry-leading coil spring swivel rocker mechanism and an open, inviting design, Kashton unites fashion with utility, making it an excellent choice for families across the nation.



HIGH BACK DINING CHAIR

s 1K371 PS 1K471 H: 44" W: 25" D: 28" Seat Ht: 17.5" Arm Ht: 24.25"



HIGH BACK SWIVEL ROCKER

S 1K901 PS 1K911 H: 44" W: 25" D: 30" Seat Ht: 17.5" Arm Ht: 24.25"



SWIVEL ROCKER BALCONY STOOL

s 1K781 PS 1K791 H: 41.25" W: 26" D: 30" Seat Ht: 20.25" Arm Ht: 30"



ARMLESS ADJUSTABLE CHAISE

s 1K300 PS 1K200 H: 43.5" W: 26" L: 76" Seat Ht: 16" Arm Ht: N/A





LIBERTY

DREAMCORE™ CUSHION | ALUMINUM

Liberty's timeless design and unparalleled comfort will enhance outdoor spaces for generations to come. Create an environment of relaxation and serenity with a full complement of deep seating pieces, all made in the USA. The crisp tailoring and clean lines will create an engaging ambiance that celebrates the past and the future.



CHAT CHAIR

0 1639A

H: 42" W: 28" D: 35" Seat Ht: 18" Arm Ht: 24"



SWIVEL ROCKER CHAT CHAIR

0 1690A

H: 42" W: 28" D: 35" Seat Ht: 18" Arm Ht: 24"



LOVESEAT

0 1642A

H: 42" W: 52.5" D: 35" Seat Ht: 18" Arm Ht: 24"



0 1643A

H: 42" W: 76.5" D: 35" Seat Ht: 18" Arm Ht: 24"



OTTOMAN

0 1612A

H: 16" W: 27" D: 27.5" Seat Ht: 16" Arm Ht: N/A



Available in: Cushion







MAGNETA

DREAMCORE™ CUSHION | ALUMINUM

Sleek, modern, and aerodynamic: meet our Magneta cushion collection. Its accentuated, curving arms place this series firmly in the Streamline Moderne style, which originally emerged as an international evolution of French Art Deco design. In addition to its cosmopolitan visual appeal, our Magneta cushion pieces feature Homecrest's DreamCore cushions, which are designed for both weather resistance and delivering a luxury seating experience.



0 4139A

H: 35" W: 30" D: 33" Seat Ht: 18" Arm Ht: 23.75"



SWIVEL ROCKER CHAT CHAIR

0 4190A

H: 35" W: 30" D: 33" Seat Ht: 18" Arm Ht: 23.75"



LOVESEAT

0 4142A

H: 35" W: 54" D: 33" Seat Ht: 18" Arm Ht: 23.75"



SOFA

c 4143A

H: 35" W: 78" D: 33" Seat Ht: 18" Arm Ht: 23.75"



COLLECTION WATCH

Magneta cushion has coordinating sling pieces shown on pages 42 and 43.



Cushions are secured to withstand wind and ensure long-lasting performance.

Note: A solid color fabric selection is required for the back of each unit, with the cushion being the same color or a coordinating pattern. See page 154 for fabric information and options. Solid color fabrics that have a woven texture or color direction will run the opposite direction on the back frame slip cover of all Magneta pieces. Grade and appropriate upcharge for the back frame slip cover fabric selection is calculated separately from the cushion fabric grade.







MAGNETA

SLING & PADDED | ALUMINUM

We've complemented our Magneta cushion collection with these sleek, modern sling options. Magneta, one of our "Designed with Weight" collections, takes inspiration from the dynamic Streamline Moderne school of design, which originally emerged as an international evolution of French Art Deco. This makes our Magneta sling collection not just contemporary, but also cosmopolitan. And of course, our double layer sling pairs wonderfully with the visual appeal by providing a luxury seating experience.



HIGH BACK DINING CHAIR



Seat Ht: 17.5" Arm Ht: 23.5"



HIGH BACK SWIVEL ROCKER

S 41910 PS 41900 H: 43" W: 28" D: 30" Seat Ht: 17.5" Arm Ht: 23.5"



LOW BACK CAFÉ CHAIR

S 41680 PS 41690 H: 37.5" W: 28" D: 27.5" Seat Ht: 19.5" Arm Ht: 25.5"



SWIVEL ROCKER BALCONY STOOL

s 41780 PS 41790 H: 36.5" W: 28" D: 30" Seat Ht: 21" Arm Ht: 29.5"

COLLECTION WATCH

Magneta sling seating has coordinating cushion pieces shown on pages 40 and 41.

PRODUCT FEATURE

This collection features powder-coated, solid-steel cross bars and internal side rails for added weight. The entire swivel rocker undercarriage is zinc-plated prior to powder coating. A 2-3/4" x 3/8" solid-steel plate is designed into the undercarriage for additional weight.





TAKE NOTICE

This collection features both dining and café height seating. Our café chairs pair with café height tables. Want to use these café chairs with a dining height table? Add a Lift Kit (KIT1.75) to raise the 37XX series dining base on all Natural Series and Breeze tables an additional 1.75", increasing the table height from dining to café in minutes!







REVIVE

DREAMCORE™ CUSHION | ALUMINUM

Homecrest's Revive collection celebrates mid-century modern design and the artists who shaped a generation. Featuring our signature DreamCore cushion technology, Revive offers supreme comfort and a striking design aesthetic, plus all of the industry-leading quality specifications that are built into every piece of Homecrest furniture. Sit back, relax, and enjoy the sunshine knowing that this gorgeous furniture that celebrates a dynamic era will be enjoyed by generations to come.



CHAT CHAIR C 6139A

H: 35" W: 30.5" D: 33" Seat Ht: 18" Arm Ht: 25"



SWIVEL ROCKER CHAT CHAIR

C 6190A H: 35" W: 30.5" D: 30" Seat Ht: 18" Arm Ht: 25"



LOVESEAT

C 6142A H: 35" W: 54.5" D: 33" Seat Ht: 18" Arm Ht: 25"



0 6143A

H: 35" W: 78.5" D: 33" Seat Ht: 18" Arm Ht: 25"



ARMLESS CHAT CHAIR*

6139N H: 35" W: 25" D: 33" Seat Ht: 18" Arm Ht: N/A



LEFT ARM CHAT CHAIR*

C 6139L

H: 35" W: 28" D: 33" Seat Ht: 18" Arm Ht: 25"



RIGHT ARM CHAT CHAIR*

0 6139R

H: 35" W: 28" D: 33" Seat Ht: 18" Arm Ht: 25"



ARMLESS LOVESEAT*

6142N

H: 35" W: 49" D: 33" Seat Ht: 18" Arm Ht: N/A



LEFT ARM LOVESEAT*

H: 35" W: 52" D: 33" Seat Ht: 18" Arm Ht: 25"



RIGHT ARM LOVESEAT*

H: 35" W: 52" D: 33" Seat Ht: 18" Arm Ht: 25"



ARMLESS SOFA*

6143N

H: 35" W: 73" D: 33" Seat Ht: 18" Arm Ht: N/A



LEFT ARM SOFA*

0 6143L

H: 35" W: 76" D: 33" Seat Ht: 18" Arm Ht: 25"



RIGHT ARM SOFA*

6143R

H: 35" W: 76" D: 33" Seat Ht: 18" Arm Ht: 25"



CORNER*

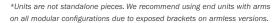
C 6110A

H: 35" W: 34" D: 34" Seat Ht: 18" Arm Ht: N/A





Revive cushion has coordinating air pieces on pages 46 and 47.















REVIVE

AIR | ALUMINUM

The mid-century modern era was a great time to be in furniture design. Decades later, this iconic style is experiencing a renaissance, but with all of the benefits of current technology. The Revive air collection uses our unique Sensation sling material, which offers incredible stretch, memory, and UV resistance, providing the look and feel of a cushion with none of the maintenance.



ARMLESS CHAT CHAIR A 61AR350

H: 35" W: 26.5" D: 30" Seat Ht: 18" Arm Ht: N/A



CHAT CHAIR

A 61AR390 H: 35" W: 33" D: 33" Seat Ht: 18" Arm Ht: 25"



SWIVEL ROCKER CHAT CHAIR

A 61AR901

H: 35" W: 33" D: 30" Seat Ht: 18" Arm Ht: 25"



LEFT ARM CHAT CHAIR

A 61AR39L H: 35" W: 30" D: 33" Seat Ht: 18" Arm Ht: 25"



RIGHT ARM CHAT CHAIR

A 61AR39R

H: 35" W: 30" D: 33" Seat Ht: 18" Arm Ht: 25"



ARMLESS LOVESEAT

A 61AR42N

H: 35" W: 53" D: 30" Seat Ht: 18" Arm Ht: N/A



LOVESEAT

A 61AR420

H: 35" W: 59.5" D: 33" Seat Ht: 18" Arm Ht: 25"



LEFT ARM LOVESEAT

A 61AR42L

H: 35" W: 56.5" D: 33" Seat Ht: 18" Arm Ht: 25"



RIGHT ARM LOVESEAT

A 61AR42R

H: 35" W: 56.5" D: 33" Seat Ht: 18" Arm Ht: 25"



ARMLESS SOFA

A 61AR43N H: 35" W: 79" D: 30" Seat Ht: 18" Arm Ht: N/A



SOFA

A 61AR430

H: 35" W: 85.5" D: 33" Seat Ht: 18" Arm Ht: 25"



LEFT ARM SOFA

A 61AR43L

H: 35" W: 82.5" D: 33" Seat Ht: 18" Arm Ht: 25"



RIGHT ARM SOFA

A 61AR43R

H: 35" W: 82.5" D: 33" Seat Ht: 18" Arm Ht: 25"



MODE CORNER UNIT

1310016 - Side Table Height H: 16" W: 35.5" D: 23"

1310020 - End Table Height H: 20" W: 35.5" D: 23"



STONEGATE CORNER UNIT

1310016SG - Side Table Height H: 16.5" W: 37.5" D: 24"

1310020SG - End Table Height H: 21.5" W: 37.5" D: 24"





Note: Depending on the desired configuration and use, we recommend ordering multi-seat units versus single-seat units to eliminate multiple legs for a cleaner look (i.e. order an armless sofa versus three armless chat chairs).





STELLA

SLING & PADDED | ALUMINUM

Stella features elegantly sloped arms and our signature double layer sling. Stella is one of our "Designed with Weight" collections, making it ideal for windy conditions. Custom aluminum extrusions are used for the arms and base to provide a low-maintenance and corrosion-free material for those high-wear components, while powder-coated, solid-steel cross bars and internal side rails add weight.



HIGH BACK DINING CHAIR

S 7A379 PS 7A479 H: 43" W: 24.5" D: 30" Seat Ht: 17.5" Arm Ht: 21.5"



HIGH BACK SWIVEL ROCKER

S 7A910 PS 7A900 H: 43" W: 24.5" D: 30" Seat Ht: 17.5" Arm Ht: 21.5"



HIGH BACK LOVESEAT

S 7A420 PS 7A429 H: 43" W: 45.5" D: 30" Seat Ht: 17.5" Arm Ht: 21.5"



HIGH BACK SOFA

S 7A430 PS 7A439 H: 43" W: 66.25" D: 30" Seat Ht: 17.5" Arm Ht: 21.5"



LOW BACK LOVESEAT

S 7A450 PS 7A459 H: 35" W: 45.5" D: 30" Seat Ht: 17.5" Arm Ht: 21.5"



LOW BACK SOFA

S 7A460 PS 7A469 H: 35" W: 66.25" D: 30" Seat Ht: 17.5" Arm Ht: 21.5"



LOW BACK CAFÉ CHAIR

S 7A680 PS 7A690 H: 37.5" W: 24.5" D: 30" Seat Ht: 19.5" Arm Ht: 23.5"



SWIVEL ROCKER BALCONY STOOL

S 7A780 PS 7A790

H: 36.5" W: 24" D: 30" Seat Ht: 21" Arm Ht: 29"

Available in: S Sling PS Padded Sling

PRODUCT FEATURE

This collection features powder-coated, solid-steel cross bars and internal side rails for added weight. The entire swivel rocker undercarriage is zinc-plated prior to powder coating. A 2-3/4" x 3/8" solid-steel plate is designed into the undercarriage for additional weight.





MIX & MATCH

Check out our Kashton coordinating adjustable chaise on page 36.

TAKE NOTICE

This collection features both dining and café height seating. Our café chairs pair with café height tables. Want to use these café chairs with a dining height table? Add a Lift Kit (KIT175) to raise the 37XX series dining base on all Natural Series and Breeze tables an additional 1.75", increasing the table height from dining to café in minutes!





SUTTON

LUXE OUTDOOR CUSHION | ALUMINUM

Plush, all-weather back and seat cushions, plus strong lines and durable aluminum frames, are just the beginning of the story that describes Homecrest's Sutton cushion collection. Creating an outdoor space is easy with Sutton's bold shapes. Gently sloping backs promote restful lounging while Homecrest's plush cushions hug your body with softness and support. From every angle, the innovative design of the Sutton collection strikes a modern pose.



CHAT CHAIR

0 4537A
H: 36" W: 30.5" D: 34"
Seat Ht: 18" Arm Ht: 24.5"



SWIVEL ROCKER CHAT CHAIR

C 4590A

H: 36" W: 30.5" D: 34"

Seat Ht: 18" Arm Ht: 24.5"



HIGH BACK CHAT CHAIR

C 4539A

H: 43" W: 30.5" D: 34"

Seat Ht: 18" Arm Ht: 24.5"



HIGH BACK SWIVEL ROCKER CHAT CHAIR

C 4592A

H: 43" W: 30.5" D: 34"

Seat Ht: 18" Arm Ht: 24.5"



LOVESEAT

© 4542A

H: 36" W: 55.5" D: 34"

Seat Ht: 18" Arm Ht: 24.5"



C 4543A H: 36" W: 80.5" D: 34" Seat Ht: 18" Arm Ht: 24.5"

Available in: Cushion







SUTTON

SLING & PADDED | ALUMINUM

The Sutton sling collection offers refined comfort in our signature double layer sling. Sutton is one of our "Designed with Weight" collections, making it ideal for windy conditions. Custom aluminum extrusions are used for the arms and base to provide a low-maintenance and corrosion-free material for those high-wear components, while powder-coated, solid-steel cross bars and internal side rails add weight.



LOW BACK DINING CHAIR

s 45370 PS 45470

H: 35" W: 24.75" D: 28" Seat Ht: 17.5" Arm Ht: 23.625"



LOW BACK SWIVEL ROCKER

s 45360 PS 45390

H: 35" W: 24.75" D: 30" Seat Ht: 17.5" Arm Ht: 23.75"



HIGH BACK DINING CHAIR

S 45379 PS 45479

H: 43.5" W: 24.75" D: 28" Seat Ht: 17.5" Arm Ht: 23.625"



HIGH BACK SWIVEL ROCKER

S 45900 PS 45910

H: 43.5" W: 24.75" D: 30" Seat Ht: 17.5" Arm Ht: 23.75"



SWIVEL ROCKER BALCONY STOOL

S 45780 PS 45790

H: 41" W: 24.75" D: 30"


Seat Ht: 21" Arm Ht: 30"

PRODUCT FEATURE

This collection features powder-coated, solid-steel cross bars and internal side rails for added weight. The entire swivel rocker undercarriage is zinc-plated prior to powder coating. A 2-3/4" x 3/8" solid-steel plate is designed into the undercarriage for additional weight.

















QUALITY AND DURABILITY

Our dedication to commercial-grade materials and craftsmanship speaks for itself. Our customers tell us time and time again how truly satisfied they are with the quality and longevity of our products in the demands of various commercial environments.

All of our products go through rigorous commercial testing to ensure that what you specify and purchase is truly worthy of your project or property. Your guests' experience is paramount to us.





ALLURE

MESH | ALUMINUM

Homecrest's Allure mesh line is durable and functional. Ideal for patio or poolside, this collection is built for superior weather resistance, whether your climate is coastal, arid, or anywhere in between. With several options for finishes, this sleek collection will transform your commercial and residential locations.



ARMLESS CAFÉ CHAIR

M 1135M

H: 34" W: 20" D: 21" Seat Ht: 18" Arm Ht: N/A



ARMLESS CAFÉ CHAIR

M 1235M M 1235M-4 (4 Pack*) H: 34" W: 21.5" D: 21"

Seat Ht: 18" Arm Ht: N/A (Stackable: 4-6)



M 1137M

H: 34" W: 22.5" D: 21" Seat Ht: 18" Arm Ht: 24.5"



CAFÉ CHAIR

(Stackable: 4-6)

M 1237M M 1237M-4 (4 Pack*) H: 34" W: 24.5" D: 21" Seat Ht: 18" Arm Ht: 24.5"



ARMLESS BALCONY STOOL

м 1155М

H: 40" W: 20" D: 21" Seat Ht: 24" Arm Ht: N/A



BALCONY STOOL

M 1158M

H: 40" W: 24.5" D: 21" Seat Ht: 24" Arm Ht: 30.5"



ARMLESS BAR STOOL

M 1145M

H: 43.5" W: 20" D: 21" Seat Ht: 29" Arm Ht: N/A



BAR STOOL

M 1148M

H: 43.5" W: 24.5" D: 21" Seat Ht: 29" Arm Ht: 35.5"



ARMLESS ADJUSTABLE CHAISE

M 1131M M 1131M-2 (2 Pack*)

H: 35" W: 28" L: 77"

Seat Ht: 16" Arm Ht: N/A (Stackable: 4-6)



ARMLESS ADJUSTABLE CHAISE (with Wheels)

M 1130M M 1130M-2 (2 Pack*)

H: 35" W: 28" L: 77" Seat Ht: 16" Arm Ht: N/A (Stackable: 4-6)



WIND KIT SET

11370WS - 5 66 lbs Note: The wind kit set is not available on the chaises.







TAKE NOTICE

Our café chairs pair with café height tables. Want to use these café chairs with a dining height table? Add a Lift Kit (KIT175) to raise the 37XX series dining base on all Natural Series and Breeze tables an additional 1.75", increasing the table height from dining to café in minutes!





ECHO

METAL | STEEL

Inspired by the organic shapes found in nature, the Echo collection is an expansion of our popular Manhattan line. Make any outdoor setting more inviting with the addition of this beautiful and unique collection. Echo is available in café, balcony, and bar heights, and is available with a metal seat, padded seat, and removable cushion option. This modern, high-quality collection is sure to become a hospitality favorite.



ARMLESS CAFÉ CHAIR

M 94350 M 94350-2 (2 Pack*)

© 9435P © 9435P-2 (2 Pack*)

H: 35" W: 18.5" D: 21" Seat Ht: 19" Arm Ht: N/A (Stackable: 4-6)



M 94370 M 94370-2 (2 Pack*)

© 9437P © 9437P-2 (2 Pack*)

H: 35" W: 20" D: 21" Seat Ht: 19" Arm Ht: 25.75" (Stackable: 4-6)



ARMLESS BALCONY STOOL

M 94580 C 9458P

H: 40.5" W: 18.5" D: 21" Seat Ht: 24" Arm Ht: N/A



ARMLESS BAR STOOL

M 94480 C 9448P

H: 45.5" W: 18.5" D: 21" Seat Ht: 29" Arm Ht: N/A



REMOVABLE SEAT PAD

CH-PAD (with Ties)

CH-PADNT (without Ties) H: 1" W: 16" D: 17" Seat Ht: N/A Arm Ht: N/A

PRODUCT FEATURE The Echo café chairs stack 4-6 chairs high! A metal and padded seat option is available for all Echo chairs.





Available in: M Metal Seat C Padded Seat

TAKE NOTICE

Our café chairs pair with café height tables. Want to use these café chairs with a dining height table? Add a Lift Kit (KIT175) to raise the 37XX series dining base on all Natural Series and Breeze tables an additional 1.75", increasing the table height from dining to café in minutes!





ELEVATE

MESH | ALUMINUM

Our Elevate mesh collection puts a twist on our classic visual designs, while adding features that make it the ideal choice for hospitality, workplace, rooftop, and balcony environments. Crafted with solid aluminum frames for added weight and resistance against strong winds, these pieces have a unique shape that makes both the armed and armless units fully stackable. In addition, this collection is resistant to salt, sun, snow, and anything else nature can throw at it.



ARMLESS CAFÉ CHAIR

M 5635M M 5635M-2 (2 Pack*) H: 34" W: 25" D: 21" Seat Ht: 18" Arm Ht: N/A (Stackable: 4-6)



M 5637M M 5637M-2 (2 Pack*) H: 34" W: 25" D: 21" Seat Ht: 18" Arm Ht: 24" (Stackable: 4-6)



ARMLESS BALCONY STOOL

M 5655M H: 40" W: 25" D: 21" Seat Ht: 24" Arm Ht: N/A



BALCONY STOOL

M 5657M H: 40" W: 25" D: 21" Seat Ht: 24" Arm Ht: 30"



ARMLESS BAR STOOL

M 5645M H: 46" W: 25" D: 21" Seat Ht: 30" Arm Ht: N/A



BAR STOOL

M 5647M H: 46" W: 25" D: 21" Seat Ht: 30" Arm Ht: 36"

PRODUCT FEATURE

The Elevate mesh arm and armless café chairs stack 4-6 high!





*When ordering multi-pack, quantity of one equals two pieces, as denoted in model #-x.





FLORIDA

MESH | ALUMINUM

The Florida collection is a long-standing commercial and hospitality favorite. The design is achieved by combining modern materials and original techniques to build a maintenance-free, durable collection, with all the comfort and support expected from Homecrest.



HIGH BACK DINING CHAIR

M 2F370 M 2F370-2 (2 Pack*) H: 40" W: 24.5" D: 29" Seat Ht: 16.5" Arm Ht: 24.5"



HIGH BACK SWIVEL ROCKER

M 2F900

H: 40" W: 24.5" D: 29" Seat Ht: 16.5" Arm Ht: 24.75"



(Stackable: 4-6)

CAFÉ CHAIR

M 2F320 M 2F320-4 (4 Pack*) H: 33" W: 23" D: 25.5" Seat Ht: 18" Arm Ht: 25.5" (Stackable: 4-6)



BAR STOOL

M 2F240 H: 45" W: 23" D: 26" Seat Ht: 29" Arm Ht: 35.5"



SWIVEL BAR STOOL

M 2F480

H: 44" W: 26" D: 26" Seat Ht: 29" Arm Ht: 35.5"



ADJUSTABLE CHAISE

M 29400 M 29400-2 (2 Pack*)

H: 42" W: 28.5" L: 77" Seat Ht: 14.5" Arm Ht: N/A (Stackable: 4-6)



SIDE TABLE/OTTOMAN

M 2F120

H: 16.5" W: 23" D: 23" Seat Ht: 16.5" Arm Ht: N/A



PRODUCT FEATURE The Florida mesh

café chair, high back dining chair, and adjustable chaise stack 4-6 high!



*When ordering multi-pack, quantity of one equals two or four pieces, as denoted in model #-x.





MANHATTAN

METAL | STEEL

The Manhattan collection is available in café, balcony, and bar heights, and it is built to last with its powder-coated steel construction. Available in all Homecrest finishes, Manhattan comes with a metal seat and optional removable cushion or an attached padded seat.



ARMLESS CAFÉ CHAIR

M CH590-CH M CH590-CH2 (2 Pack*)

C CH590-PD C CH590-PD2 (2 Pack*)

H: 35" W: 18.5" D: 21" Seat Ht: 18.75" Arm Ht: N/A (Stackable: 4-6)



M CH320-CH M CH320-CH2 (2 Pack*)

C CH320-PD C CH320-PD2 (2 Pack*) H: 35" W: 20" D: 21"

Seat Ht: 18.75" Arm Ht: 25.75" (Stackable: 4-6)



ARMLESS BALCONY STOOL

M CH250-CH C CH250-PD

H: 40.5" W: 18.5" D: 21" Seat Ht: 24" Arm Ht: N/A



ARMLESS BAR STOOL

M CH240-CH C CH240-PD

H: 45.5" W: 18.5" D: 21" Seat Ht: 29" Arm Ht: N/A



REMOVABLE SEAT PAD

CH-PAD (with Ties)

C CH-PADNT (without Ties) H: 1" W: 16" D: 17" Seat Ht: N/A Arm Ht: N/A





Available in: M Metal Seat C Padded Seat

TAKE NOTICE

Our café chairs pair with café height tables. Want to use these café chairs with a dining height table? Add a Lift Kit (KIT175) to raise the 37XX series dining base on all Natural Series and Breeze tables an additional 1.75", increasing the table height from dining to café in minutes!

*When ordering multi-pack, quantity of one equals two pieces, as denoted in model #-x.



CAFÉ SEATING

Café seating pieces have an average seat height of 19" and are commonly used in restaurants, bars, and other active seating venues. Most café collections are stackable and available with and without arms. Be sure to select café heights for both the table, which has a 30" average height, and the seating collection to ensure proper fit.



ALLURE ARMLESS CAFÉ CHAIR

s 11350

H: 32.5" W: 20" D: 21" Seat Ht: 18" Arm Ht: N/A



ALLURE ARMLESS CAFÉ CHAIR

S 12350 S 12350-4* H: 32.5" W: 21.5" D: 21" Seat Ht: 18" Arm Ht: N/A



ALLURE CAFÉ CHAIR

5 11370

H: 32.5" W: 22.5" D: 21" Seat Ht: 18" Arm Ht: 24.5"



ALLURE CAFÉ CHAIR

S 12370 S 12370-4* H: 32.5" W: 24.5" D: 21" Seat Ht: 18" Arm Ht: 24.5"



ALLURE ARMLESS CAFÉ CHAIR

M 1135M

H: 34" W: 20" D: 21" Seat Ht: 18" Arm Ht: N/A



ALLURE ARMLESS CAFÉ CHAIR

M 1235M M 1235M-4* H: 34" W: 21.5" D: 21" Seat Ht: 18" Arm Ht: N/A



(Stackable: 4-6)

ALLURE CAFÉ CHAIR

M 1137M

H: 34" W: 22.5" D: 21" Seat Ht: 18" Arm Ht: 24.5"



ALLURE CAFÉ CHAIR

M 1237M M 1237M-4* H: 34" W: 24.5" D: 21" Seat Ht: 18" Arm Ht: 24.5" (Stackable: 4-6)



(Stackable: 4-6)

ECHO ARMLESS CAFÉ CHAIR

M 94350 M 94350-2*

© 9435P © 9435P-2*

H: 35" W: 18.5" D: 21" Seat Ht: 19" Arm Ht: N/A (Stackable: 4-6)



ECHO CAFÉ CHAIR

M 94370 M 94370-2*

© 9437P © 9437P-2*

H: 35" W: 20" D: 21" Seat Ht: 19" Arm Ht: 25.75" (Stackable: 4-6)



(Stackable: 4-6)

ELEVATE ARMLESS CAFÉ CHAIR

S 56350 S 56350-2* H: 32.5" W: 25" D: 21" Seat Ht: 18" Arm Ht: N/A



ELEVATE CAFÉ CHAIR

S 56370 S 56370-2* H: 32.5" W: 25" D: 21" Seat Ht: 18" Arm Ht: 24" (Stackable: 4-6)



ELEVATE ARMLESS CAFÉ CHAIR

M 5635M M 5635M-2* H: 34" W: 25" D: 21" Seat Ht: 18" Arm Ht: N/A (Stackable: 4-6)



ELEVATE CAFÉ CHAIR

M 5637M M 5637M-2* H: 34" W: 25" D: 21" Seat Ht: 18" Arm Ht: 24" (Stackable: 4-6)



FLORIDA CAFÉ CHAIR

M 2F320 M 2F320-4* H: 33" W: 23" D: 25.5"

Seat Ht: 18" Arm Ht: 25.5" (Stackable: 4-6)



(Stackable: 4-6)

GRACE LOW BACK CAFÉ CHAIR

S 10680 PS 10690 H: 37.5" W: 26.75" D: 26" Seat Ht: 19.5" Arm Ht: 25"



HARBOR LOW BACK CAFÉ CHAIR

s 32680 PS 32690 H: 37.5" W: 24.5" D: 30" Seat Ht: 19.5" Arm Ht: 23.5"



MAGNETA LOW BACK CAFÉ CHAIR

s 41680 PS 41690 H: 37.5" W: 28" D: 27.5" Seat Ht: 19.5" Arm Ht: 25.5"



MANHATTAN ARMLESS CAFÉ CHAIR

M CH590-CH M CH590-CH2*

C CH590-PD C CH590-PD2*

H: 35" W: 18.5" D: 21" Seat Ht: 18.75" Arm Ht: N/A (Stackable: 4-6)



MANHATTAN CAFÉ CHAIR

M CH320-CH M CH320-CH2* C CH320-PD C CH320-PD2*

H: 35" W: 20" D: 21" Seat Ht: 18.75" Arm Ht: 25.75" (Stackable: 4-6)



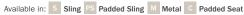
STELLA LOW BACK CAFÉ CHAIR

S 7A680 PS 7A690 H: 37.5" W: 24.5" D: 30" Seat Ht: 19.5" Arm Ht: 23.5"



TAKE NOTICE

Our café chairs pair with café height tables. Want to use these café chairs with a dining height table? Add a Lift Kit (KIT175) to raise the 37XX series dining base on all Natural Series and Breeze tables an additional 1.75", increasing the table height from dining to café in minutes!















EXPERIENCE HEAT AND VERSATILITY

Experience the outdoors all year long with Homecrest outdoor tables and fire tables. Outdoor dining and conversation spaces have consistently been a rising trend in outdoor living design and function. Our gorgeous tables and fire pits provide a stylish focal point that visually transforms any outdoor space, creating a warm, inviting, and functional atmosphere.





BREEZE ALUMINUM

Enjoy the beauty of the outdoors with Homecrest's stunning Breeze collection. The attractive and functional Breeze tables and fire tables feature an all-aluminum construction and are well-suited for both dining and deep seating applications. Whether for residential or commercial, Breeze combines style and function to create a fresh look in any outdoor space.

END & CHAT TABLES Model #'s include both top and base. Features a 1.5" edge profile.







42" CHAT 3042RC (with Hole) H: 19"

DINING TABLES Model #'s include both top and base. Features a 1.5" edge profile.



3042RD (with Hole) H: 27.5"



3048RD (with Hole) H: 27.5"



3054RD (with Hole) H: 27.5"



304482D (with Hole) H: 27.5"

BALCONY TABLES Model #'s include both top and base. Features a 1.5" edge profile.



42" BALCONY 3042RB (with Hole) H: 34"



48" BALCONY 3048RB (with Hole) H: 34"



54" BALCONY 3054RB (with Hole) H: 34"



42" x 82" BALCONY 304482B (with Hole) H: 34"

BAR TABLES Model #'s include both top and base. Features a 1.5" edge profile.



3042RBR (with Hole) H: 40'



3048RBR (with Hole) H: 40"



54" BAR 3054RBR (with Hole) H: 40"



42" x 82" BAR 304482BR (with Hole)

PRODUCT FEATURE

Homecrest Breeze tables with an umbrella hole come with a coordinating, smooth, metal plug.

NEED A CAFÉ HEIGHT TABLE?

The Breeze 37XX dining table base (27.5" in height) is designed to easily convert to a café table base (29.25" in height) by adding a Lift Kit (KIT175). Simply attach the hardware to the base frame for an additional 1.75" in height. The Lift Kit can be removed to convert the café table base back to a dining table base. Lift Kits are available in all finishes.







FIRE PITS | AURORA BASE & ACCESSORIES Features a 1.5" edge profile.

Note: Each fire table comes standard with a 12" x 24" rectangular 65,000 BTU stainless steel black powder-coated burner, external key valve, match-light ignition, 20 lbs of fire jewelry (select one or two colors), and a black 3/4" fire burner riser. The burner is available as either Liquid Propane (XXX-JLP) or Natural Gas (XXX-JNG)—if one is not selected, the burner will default to the Liquid Propane option.



32" x 52" COFFEE 893252XLBR (-JLP or -JNG) Aurora Base - H: 19' Use fire table cover 006139



893252XCBR (-JLP or -JNG) Aurora Base - H: 24.5' Use fire table cover 006139



14" x 26.25" BURNER COVER Smooth aluminum



15.5" x 28.5" GLASS GUARD 006086

Use in windy conditions



HORIZONTAL LP TANK 005269 - 20 lbs Use with all 19" height fire pits, sold separately

FIRE PITS | NOVA BASE & ACCESSORIES Features a 1.5" edge profile.

Note: Each fire table comes standard with a 12" round 30,000 BTU stainless steel black powder-coated burner, external key valve, match-light ignition, natural gas orifice, 10 lbs of fire jewelry (select one color), and a black 3/4" fire burner riser



30" CHAT 3430CBR Nova Base - H: 24.5'



3436CBR Nova Base - H: 24.5'



12.25" BURNER COVER 91007 Smooth aluminum



14.5" GLASS GUARD 006840 H: 6'

Use in windy conditions

FIRE PITS & FIRE TABLES | VALERO BASE & ACCESSORIES Features a 1.5" edge profile.

Note: Each fire table comes standard with a 20" round 65,000 BTU stainless steel black powder-coated burner, external key valve, match-light ignition, 20 lbs of fire jewelry (select one or two colors), and a black 3/4" fire burner riser. The burner is available as either Liquid Propane (XXX-JLP) or Natural Gas (XXX-JNG)—if one is not selected, the burner will default to the Liquid Propane option. Duo-Tone option is available (select a frame color and a side panel color).



42" COFFFF 4642LBR (-JLP or -JNG) Valero Base - H: 19"



4654LBR (-JLP or -JNG) Valero Base - H: 19" Use fire table cover 005108



42" CHAT 4642CBR (-JLP or -JNG) Valero Base - H: 24.5' Use fire table cover 005369



54" CHAT 4654CBR (-JLP or -JNG) Valero Base - H: 24.5" Use fire table cover 005108



42" DINING 4642DBR (-JLP or -JNG) Valero Base - H: 27.5" Use fire table cover 005369



54" DINING 4654DBR (-JLP or -JNG) Valero Base - H: 27.5" Use fire table cover 005108



4642BBR (-JLP or -JNG) Valero Base - H: 34.5" Use fire table cover 005369



4654BBR (-JLP or -JNG) Valero Base - H: 34.5" Use fire table cover 005108



22" BURNER COVER Smooth aluminum



22" LAZY SUSAN 91003 H· 1 125" Smooth aluminum



22.5" GLASS GUARD 005561 H: 6.75" Use in windy conditions



HORIZONTAL LP TANK 005269 - 20 lbs Use with all 19" height fire pits, sold separately

FIRE JEWELRY

Note: When ordering fire jewelry individually (without a fire table), use the six-digit model number. When ordering with a fire table, use the two-digit color code number that is next to the color name.



13 - CRYSTAL ICE 006117



20 - PLATINUM 006124 - Reflective



16 - COPPER 006120 - Reflective



14 - BRONZE 006118 - Reflective



19 - MIDNIGHT BLACK 15 - GUNMETAL 006123 - Reflective



006119 - Reflective



17 - SAPPHIRE 006121 - Reflective



18 - CARIBBEAN BLUE 006122 - Reflective

PRODUCT FEATURE

Every Homecrest fire table features easy propane access, a removable key valve for flame control, and a standard burner riser to keep the table surface cool. We also offer glass guards, which are recommended for use in windy conditions to contain the flame.









DOCKSIDE ALUMINUM

Homecrest Dockside tables feature clean, sleek styling in a tough, all-aluminum construction. Available in several heights, Dockside offers a wide array of table sizes, as well as attractive bench options. This popular collection also features Homecrest Duo-Tone, allowing the option to select contrasting finishes for the frame and interior slats at no extra charge.

BENCHES & OCCASIONAL TABLES Model #'s include both top and base. Features a 3" edge profile and 2" square leg.



16" x 50.5" BENCH

M 311650 H· 16"



16" x 50 5" CAFÉ BENCH

M 311950 H· 19"



16" x 50.5" CUSHION

C 311650C H: 4.5"



16" x 59 5" BENCH

M 311660 H: 16"



16" x 59 5" CAFÉ BENCH

M 311960 H· 19"



16" x 59.5" CUSHION

311660C H: 4.5'



17" SIDE/BENCH

M 3117S (no Hole)

H: 16"



17" CUSHION

C 3117SC H: 4.5"



3128S (no Hole) H: 21"



312844 (no Hole)

H: 18"



45" CHAT

314545C (no Hole) H: 21"

DINING TABLES Model #'s include both top and base. Features a 3" edge profile and 2" square leg.



32" DINING 313232D (no Hole) H: 27.5"



32" x 62" DINING 313264D (no Hole) H: 27.5"



44" x 62" DINING 314462D (with Hole) H: 27.5"



44" x 70" DINING 314470D (with Hole) H: 27.5"



44" x 87" DINING 314487D (with Hole) H: 27.5"



314545D (with Hole) H: 27.5"

CAFÉ TABLES Model #'s include both top and base. Features a 3" edge profile and 2" square leg.



32" CAFÉ 313232F (no Hole) H: 30'



32" x 62" CAFÉ 313264F (no Hole) H: 30"



44" x 62" CAFÉ 314462F (with Hole) H: 30'



44" x 70" CAFÉ 314470F (with Hole) H: 30"



44" x 87" CAFÉ 314487F (with Hole) H: 30"



45" CAFÉ 314545F (with Hole) H: 30"

BALCONY TABLES Model #'s include both top and base. Features a 3" edge profile and 2" square leg.



32" BALCONY 313232B (no Hole) H: 34.5"



32" x 62" BALCONY 313264B (no Hole) H: 34.5"



44" x 62" BALCONY 314462B (with Hole) H: 34.5"



44" x 70" BALCONY 314470B (with Hole) H: 34.5"



44" v 87" BAI CONY 314487B (with Hole) H: 34.5"



45" BALCONY 314545B (with Hole) H: 34.5"

BAR TABLES Model #'s include both top and base. Features a 3" edge profile and 3" square leg.



32" BAR 313232BR (no Hole) H: 39.5"



32" x 62" BAR 313264BR (no Hole) H: 39.5"



44" x 62" BAR 314462BR (with Hole) H: 39.5"



44" x 70" BAR 314470BR (with Hole) H: 39.5"



44" x 87" BAR 314487BR (with Hole) H: 39.5"




45" BAR 314545BR (with Hole) H: 39.5"









EDEN HDPE | ALUMINUM

Eden's warmly functional seating is sparked by Swedish simplicity, clean lines, and flawless craftsmanship. Constructed with HDPE materials, Eden is a slatted, teak-inspired top with an aluminum base that is available in all of Homecrest's textured powder-coated finishes. Available in café, balcony, and bar heights, the modern appearance of the Eden collection bears the essence of cool sophistication and the welcoming warmth of comfort you expect from your Homecrest outdoor furniture.

BENCHES Model #'s include both top and base. Features a 3.5" edge profile.



15.5" x 48" CAFÉ BENCH 261948 H: 19"



15.5" x 48" BALCONY BENCH 262348 H: 23"



15.5" x 48" BAR BENCH/SOFA TABLE 262948 H: 29"

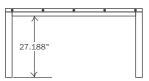
CAFÉ TABLES Model #'s include both top and base. Features a 3.5" edge profile.



35.5" x 60" CAFÉ 263060 (no Hole) H: 30"



35.5" x 110" CAFÉ 2630110 (no Hole) H: 30"



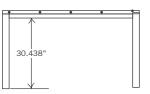
BALCONY TABLES Model #'s include both top and base. Features a 3.5" edge profile.



35.5" x 60" BALCONY 263460 (no Hole) H: 34"



35.5" x 110" BALCONY 2634110 (no Hole) H: 34"



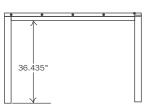
BAR TABLES Model #'s include both top and base. Features a 3.5" edge profile.



35.5" x 60" BAR 264060 (no Hole)



35.5" x 110" BAR 2640110 (no Hole) H: 40"



AVAILABLE TOP COLORS Colors are representations, refer to an actual sample.











GLASS AQUATEX | ALUMINUM

Homecrest has you covered with our Glass table top collection. Enjoy the reflective appeal of the classic Aquatex table tops for a low-maintenance look. Our glass tables complement many of our seating collections in both traditional and contemporary settings.

OCCASIONAL TABLES Model #'s include both top and base. Features a 1.5" edge profile.







17304 (no Hole) H: 19.5" - 29"

DINING TABLES Model #'s include both top and base. Features a 1.5" edge profile.



43" x 78" DINING 1778501 (with Hole) H: 27"

TABLE TOP DESIGN





TOP CONSTRUCTION

Our Aquatex glass has a slight ripple pattern and is quite opaque. It is 3/16" thick and is tempered. Tempered glass is about four times stronger than regular glass and offers enhanced safety.

AQUATEX

PRODUCT FEATURE

Homecrest glass tables with an umbrella hole come with a clear vinyl plug and grommet. Refer to the product specifications to confirm whether your table comes with or without a hole.





MESH ALUMINUM

The mesh outdoor table by Homecrest brings low-maintenance style to your outdoor space. An aluminum mesh top allows water to drain so your table is always ready to enjoy. The aluminum, pedestal-inspired base design allows for maximum leg room. Our mesh tables feature a durable powder-coated finish and an umbrella opening.

MESH | TOP + TABLE BASE COMBINATIONS | DINING & CAFÉ

			-	_		.,
numbe the cor	Use BOTH top and base model rs when ordering. Height listed is implete table height and can vary 1./4". Table tops feature a 1.5" rofile.	Dining Aluminum Base* H: 27.5"	Dining Aluminum Base* H: 27.5"	Café Aluminum Base* H: 29.25"	Café Aluminum Base* H: 29.25"	Café Steel/Aluminum Base H: 29.75"
	30" ROUND TOP (with Hole)	TOP: 1930R BASE: 23275B		TOP: 1930R BASE: 2330B		
	30" ROUND TOP (no Hole)	TOP: 1930RNU BASE: 23275B		TOP: 1930RNU BASE: 2330B		TOP: 1930RNU BASE: 1800B
	36" ROUND TOP (with Hole)	TOP: 1936R BASE: 23275B		TOP: 1936R BASE: 2330B		
	36" ROUND TOP (no Hole)	TOP: 1936RNU BASE: 23275B		TOP: 1936RNU BASE: 2330B		TOP: 1936RNU BASE: 1800B
	42" ROUND TOP (with Hole)		TOP: 1942R BASE: 33275B		TOP: 1942R BASE: 3330B	
	42" ROUND TOP (no Hole)		TOP: 1942RNU BASE: 33275B		TOP: 1942RNU BASE: 3330B	
	48" ROUND TOP (with Hole)		TOP: 1948R BASE: 33275B		TOP: 1948R BASE: 3330B	
	48" ROUND TOP (no Hole)		TOP: 1948RNU BASE: 33275B		TOP: 1948RNU BASE: 3330B	
+	UMBRELLA BASE PLATE (Zinc-plated, Solid-steel)	23UMBP (Required with Umbrella)	33UMBP (Required with Umbrella)	23UMBP (Required with Umbrella)	33UMBP (Required with Umbrella)	N/A

MESH | TOP + TABLE BASE COMBINATIONS | BALCONY & BAR

	Use BOTH top and base model ers when ordering. Height listed is	Ť	7	T	Ť	T	T
the cor	mplete table height and can vary	man of the same	200	700	200	7	
up to 1	1/4". Table tops feature a 1.5"	Balcony	Balcony	Balcony	Bar	Bar	Bar
edge p	rofile.	Aluminum Base* H: 33.25"	Aluminum Base* H: 33.25"	Steel/Aluminum Base H: 33.75"	Aluminum Base* H: 39.25"	Aluminum Base* H: 39.25"	Steel/Aluminum Base H: 39.75"
	30" ROUND TOP (with Hole)	TOP: 1930R BASE: 2334B			TOP: 1930R BASE: 2340B		
	30" ROUND TOP (no Hole)	TOP: 1930RNU BASE: 2334B		TOP: 1930RNU BASE: 0834B	TOP: 1930RNU BASE: 2340B		TOP: 1930RNU BASE: 0800B
	36" ROUND TOP (with Hole)	TOP: 1936R BASE: 2334B			TOP: 1936R BASE: 2340B		
	36" ROUND TOP (no Hole)	TOP: 1936RNU BASE: 2334B		TOP: 1936RNU BASE: 0834B	TOP: 1936RNU BASE: 2340B		TOP: 1936RNU BASE: 0800B
	42" ROUND TOP (with Hole)		TOP: 1942R BASE: 3334B			TOP: 1942R BASE: 3340B	
	42" ROUND TOP (no Hole)		TOP: 1942RNU BASE: 3334B			TOP: 1942RNU BASE: 3340B	
	48" ROUND TOP (with Hole)		TOP: 1948R BASE: 3334B			TOP: 1948R BASE: 3340B	
	48" ROUND TOP (no Hole)		TOP: 1948RNU BASE: 3334B			TOP: 1948RNU BASE: 3340B	
+	UMBRELLA BASE PLATE (Zinc-plated, Solid-steel)	23UMBP (Required with Umbrella)	33UMBP (Required with Umbrella)	N/A	23UMBP (Required with Umbrella)	33UMBP (Required with Umbrella)	N/A

PRODUCT FEATURE

Homecrest Mesh table tops with an umbrella hole come with a coordinating, smooth, metal plug.

UMBRELLA BASE PLATE

An <u>umbrella base plate is required</u> when using 23XXX and 33XXX table bases with an umbrella. This zinc-plated, solid-steel umbrella base is available in all frame finishes and attaches to the table base. It can also be used to add weight to any 23XXX and 33XXX table base. To view, refer to page 81.



18" UMBRELLA BASE PLATE 23UMBP

Use with base 23275B, 2330B, 2334B, & 2340B



24" UMBRELLA BASE PLATE 33UMBP

Use with base 33275B, 3330B, 3334B, & 3340B



*These bases feature adjustable floor glides for leveling.

*These bases feature adjustable floor glides for leveling.







MODE ALUMINUM

Add an element of sophistication to your outdoor space with Homecrest's Mode collection. With clean lines and contemporary inspiration, Mode sets the standard in casual chic. Mode features floating aluminum rectangular panels and a sleek appearance that brings an elegant style to your outdoor space. Customize your Mode table with a wide variety of heights and sizes to complement your outdoor seating. The aluminum top panels that float over the base frame are available in all finishes. Duo-Tone your Mode table or fire pit by selecting one color for the top panels and a coordinating color for the base.

SIDE & END TABLES Model #'s include both top and base. Features a 3" edge profile.



13210 (no Hole) H: 16"



13220 (no Hole) H: 20"



30" SIDE 13310 (no Hole) H: 16"



13300 (no Hole) H: 20"



35.5" x 23" SIDE 1310016 (no Hole) H: 16"



35.5" x 23" END 1310020 (no Hole) H: 20"

COFFEE & CHAT TABLES Model #'s include both top and base. Features a 3" edge profile.



22" x 44" COFFEE 132244 (no Hole)

H: 15'



44" COFFEE 134444L (no Hole) H: 15" (Base coordinates

with dining)



44" CHAT 134444C (no Hole) H: 21" (Base coordinates with dining)





DINING TABLES Model #'s include both top and base. Features a 3" edge profile.



44" DINING 134444D (no Hole) H: 27.5'



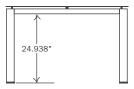
44" x 66" DINING 134466D (no Hole) H: 27.5'



44" x 88" DINING 134488D (no Hole) H: 27.5'



44" x 110" DINING 1344110D (no Hole) H: 27.5'



CAFÉ TABLES Model #'s include both top and base. Features a 3" edge profile.



134444F (no Hole) H: 30"



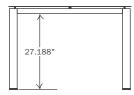
44" x 66" CAFÉ 134466F (no Hole) H: 30"



44" x 88" CAFÉ 134488F (no Hole) H: 30"



44" x 110" CAFÉ 1344110F (no Hole) H: 30"



BALCONY TABLES Model #'s include both top and base. Features a 3" edge profile.



44" BALCONY 134444B (no Hole)



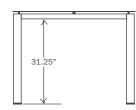
44" x 66" BALCONY 134466B (no Hole) H: 34"



44" x 88" BALCONY 134488B (no Hole) H: 34"



44" x 110" BALCONY 1344110B (no Hole) H: 34"



BAR TABLES Model #'s include both top and base. Features a 3" edge profile.



134444BR (no Hole) H: 40"



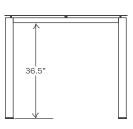
44" x 66" BAR 134466BR (no Hole) H: 40"



44" x 88" BAR 134488BR (no Hole) H: 40"



44" x 110" BAR 1344110BR (no Hole) H: 40"





FIRE PITS | AURORA BASE & ACCESSORIES Features a 3" edge profile.

Note: Each fire table comes standard with a 12" x 24" rectangular 65,000 BTU stainless steel black powder-coated burner, external key valve, match-light ignition, 20 lbs of fire jewelry (select one or two colors), and a black 3/4" fire burner riser. The burner is available as either Liquid Propane (XXX-JLP) or Natural Gas (XXX-JNG)—if one is not selected, the burner will default to the Liquid Propane option.



32" x 52" COFFEE133252L (-JLP or -JNG)

Aurora Base - H: 19"

Use fire table cover 006139



36" x 60" COFFEE133660L (-JLP or -JNG)

Aurora Base - H: 19"

Use fire table cover 006138



32" x 52" CHAT 133252C (-JLP or -JNG) Aurora Base - H: 24.5" Use fire table cover 006139



36" x **60"** CHAT 133660C (-JLP or -JNG) Aurora Base - H: 24.5" Use fire table cover 006138



14" x **26.25"** BURNER COVER 91006

Smooth aluminum



15.5" x **28.5"** GLASS GUARD 006086 H: 5.8"

Use in windy conditions



HORIZONTAL LP TANK 005269 - 20 lbs Use with all 19" height fire pits, sold separately

PRODUCT FEATURE

Every Homecrest fire table features easy propane access, a removable key valve for flame control, and a standard burner riser to keep the table surface cool. We also offer glass guards, which are recommended for use in windy conditions to contain the flame







FIRE PITS | NOVA BASE & ACCESSORIES Features a 1.75" edge profile.

Note: Each fire table comes standard with a 12" round 30,000 BTU stainless steel black powder-coated burner, external key valve, match-light ignition, natural gas orifice, 10 lbs of fire jewelry (select one color), and a black 3/4" fire burner riser. Duo-Tone option is available (select a top panel color and a frame color).



30" CHAT 3430CMD Nova Base - H: 24.5"



36" CHAT

3436CMD Nova Base - H: 24.5"



12.25" BURNER COVER
91007
1: 24.5" Smooth aluminum



14.5" GLASS GUARD 006840

H: 6"

Use in windy conditions

FIRE JEWELRY

Note: When ordering fire jewelry individually (without a fire table), use the six-digit model number. When ordering with a fire table, use the two-digit color code number that is next to the color name.



13 - CRYSTAL ICE 006117



20 - PLATINUM 006124 - Reflective



16 - COPPER 006120 - Reflective



14 - BRONZE 006118 - Reflective



19 - MIDNIGHT BLACK 006123 - Reflective



15 - GUNMETAL 006119 - Reflective



17 - SAPPHIRE 006121 - Reflective



18 - CARIBBEAN BLUE 006122 - Reflective







MODE CLUB ALUMINUM

Building on our popular Mode collection, Homecrest's Mode Club is a complementary series of contemporary table tops that are uniquely designed for hospitality applications. Mode Club tables feature clean lines and smooth contours in a variety of shapes and sizes that are specifically selected for outdoor spaces in public places. Like its sister collection, Mode Club tops are available in Duo-Tone color options. Pair these sophisticated tops with the Homecrest base that appropriately meets the height, functional, and aesthetic requirements of your project.



MODE CLUB | TOP + TABLE BASE COMBINATIONS | DINING & CAFÉ

Note: Use BOTH top and base model numbers when ordering. Height listed is the complete table height and can vary up to 1/4". Table tops feature a 1.75"











*These bases feature adjustable floor glides for leveling.

edge p	rofile. The rectangle and square ave 1" radius corners.	Dining Aluminum Base* H: 27.5"	Dining Aluminum Base* H: 27.5"	Café Aluminum Base* H: 29.25"	Café Aluminum Base* H: 29.25"	Café Steel/Aluminum Base H: 29.25"
	24" SQUARE TOP (with Hole)	TOP: 1324S BASE: 23275B		TOP: 1324S BASE: 2330B		
	24" SQUARE TOP (no Hole)	TOP: 1324SNU BASE: 23275B		TOP: 1324SNU BASE: 2330B		TOP: 1324SNU BASE: 1800B
	24" x 30" RECTANGLE TOP (with Hole)	TOP: 132430X BASE: 23275B		TOP: 132430X BASE: 2330B		
	24" x 30" RECTANGLE TOP (no Hole)	TOP: 132430XNU BASE: 23275B		TOP: 132430XNU BASE: 2330B		TOP: 132430XNU BASE: 1800B
•	30" ROUND TOP (with Hole)	TOP: 1330R BASE: 23275B		TOP: 1330R BASE: 2330B		
•	30" ROUND TOP (no Hole)	TOP: 1330RNU BASE: 23275B		TOP: 1330RNU BASE: 2330B		TOP: 1330RNU BASE: 1800B
	30" SQUARE TOP (with Hole)	TOP: 1330S BASE: 23275B		TOP: 1330S BASE: 2330B		
•	30" SQUARE TOP (no Hole)	TOP: 1330SNU BASE: 23275B		TOP: 1330SNU BASE: 2330B		TOP: 1330SNU BASE: 1800B
•	36" ROUND TOP (with Hole)	TOP: 1336R BASE: 23275B		TOP: 1336R BASE: 2330B		
•	36" ROUND TOP (no Hole)	TOP: 1336RNU BASE: 23275B		TOP: 1336RNU BASE: 2330B		TOP: 1336RNU BASE: 1800B
	36" SQUARE TOP (with Hole)	TOP: 1336S BASE: 23275B		TOP: 1336S BASE: 2330B		
•	36" SQUARE TOP (no Hole)	TOP: 1336SNU BASE: 23275B		TOP: 1336SNU BASE: 2330B		TOP: 1336SNU BASE: 1800B
	42" ROUND TOP (with Hole)		TOP: 1342R BASE: 33275B		TOP: 1342R BASE: 3330B	
	42" ROUND TOP (no Hole)		TOP: 1342RNU BASE: 33275B		TOP: 1342RNU BASE: 3330B	
•	42" SQUARE TOP (with Hole)		TOP: 1342S BASE: 33275B		TOP: 1342S BASE: 3330B	
•	42" SQUARE TOP (no Hole)		TOP: 1342SNU BASE: 33275B		TOP: 1342SNU BASE: 3330B	
•	48" ROUND TOP (with Hole)		TOP: 1348R BASE: 33275B		TOP: 1348R BASE: 3330B	
•	48" ROUND TOP (no Hole)		TOP: 1348RNU BASE: 33275B		TOP: 1348RNU BASE: 3330B	
+	UMBRELLA BASE PLATE (Zinc-plated, Solid-steel)	23UMBP (Required with Umbrella)	33UMBP (Required with Umbrella)	23UMBP (Required with Umbrella)	33UMBP (Required with Umbrella)	N/A

PRODUCT FEATURE

Homecrest Mode Club table tops with an umbrella hole come with a clear, smooth, plastic plug.

UMBRELLA BASE PLATE

An umbrella base plate is required when using 23XXX and 33XXX table bases with an umbrella. This zinc-plated, solid-steel umbrella base is available in all frame finishes and attaches to the table base. It can also be used to add weight to any 23XXX and 33XXX table base. To view, refer to page 81.



18" UMBRELLA BASE PLATE 23UMBP

Use with base 23275B, 2330B, 2334B, & 2340B



24" UMBRELLA BASE PLATE 33UMBP

Use with base 33275B, 3330B, 3334B, & 3340B



MODE CLUB | TOP + TABLE BASE COMBINATIONS | BALCONY & BAR

*These bases feature adjustable floor glides for leveling.

Note: Use BOTH top and base model numbers when ordering. Height listed is the complete table height and can vary up to 1/4". Table tops feature a 1.75" edge profile. The rectangle and square



Balcony



Balcony Steel/Aluminum Base H: 33.75"



Bar Aluminum Base*



Base* Steel/Aluminum Base



	ave 1" radius corners.	Aluminum Base* H: 33.25"	Aluminum Base* H: 33.25"	Steel/Aluminum Base H: 33.75"	Aluminum Base* H: 39.25"	Aluminum Base* H: 39.25"	Steel/Aluminum Base H: 39.75"
	24" SQUARE TOP (with Hole)	TOP: 1324S BASE: 2334B			TOP: 1324S BASE: 2340B		
	24" SQUARE TOP (no Hole)	TOP: 1324SNU BASE: 2334B		TOP: 1324SNU BASE: 0834B	TOP: 1324SNU BASE: 2340B		TOP: 1324SNU BASE: 0800B
	24" x 30" RECTANGLE TOP (with Hole)	TOP: 132430X BASE: 2334B			TOP: 132430X BASE: 2340B		
	24" x 30" RECTANGLE TOP (no Hole)	TOP: 132430XNU BASE: 2334B		TOP: 132430XNU BASE: 0834B	TOP: 132430XNU BASE: 2340B		TOP: 132430XNU BASE: 0800B
	30" ROUND TOP (with Hole)	TOP: 1330R BASE: 2334B			TOP: 1330R BASE: 2340B		
	30" ROUND TOP (no Hole)	TOP: 1330RNU BASE: 2334B		TOP: 1330RNU BASE: 0834B	TOP: 1330RNU BASE: 2340B		TOP: 1330RNU BASE: 0800B
	30" SQUARE TOP (with Hole)	TOP: 1330S BASE: 2334B			TOP: 1330S BASE: 2340B		
	30" SQUARE TOP (no Hole)	TOP: 1330SNU BASE: 2334B		TOP: 1330SNU BASE: 0834B	TOP: 1330SNU BASE: 2340B		TOP: 1330SNU BASE: 0800B
	36" ROUND TOP (with Hole)	TOP: 1336R BASE: 2334B			TOP: 1336R BASE: 2340B		
•	36" ROUND TOP (no Hole)	TOP: 1336RNU BASE: 2334B		TOP: 1336RNU BASE: 0834B	TOP: 1336RNU BASE: 2340B		TOP: 1336RNU BASE: 0800B
	36" SQUARE TOP (with Hole)	TOP: 1336S BASE: 2334B			TOP: 1336S BASE: 2340B		
	36" SQUARE TOP (no Hole)	TOP: 1336SNU BASE: 2334B		TOP: 1336SNU BASE: 0834B	TOP: 1336SNU BASE: 2340B		TOP: 1336SNU BASE: 0800B
	42" ROUND TOP (with Hole)		TOP: 1342R BASE: 3334B			TOP: 1342R BASE: 3340B	
	42" ROUND TOP (no Hole)		TOP: 1342RNU BASE: 3334B			TOP: 1342RNU BASE: 3340B	
	42" SQUARE TOP (with Hole)		TOP: 13425 BASE: 3334B			TOP: 1342S BASE: 3340B	
	42" SQUARE TOP (no Hole)		TOP: 1342SNU BASE: 3334B			TOP: 1342SNU BASE: 3340B	
	48" ROUND TOP (with Hole)		TOP: 1348R BASE: 3334B			TOP: 1348R BASE: 3340B	
	48" ROUND TOP (no Hole)		TOP: 1348RNU BASE: 3334B			TOP: 1348RNU BASE: 3340B	
+	UMBRELLA BASE PLATE (Zinc-plated, Solid-steel)	23UMBP (Required with Umbrella)	33UMBP (Required with Umbrella)	N/A	23UMBP (Required with Umbrella)	33UMBP (Required with Umbrella)	N/A







CONCRETE TABLES NATURAL SERIES

Offering a simple yet sophisticated style to your outdoor space design has never been easier than with Homecrest's Concrete table tops. A member of our Natural Series collection, our Concrete tables are crafted using the latest in composite technology, giving you a contemporary, industrial-chic piece that is as durable as it is beautiful. This collection is sure to please those with an eye for innovative aesthetics.



INDIVIDUALLY Note: Each top is individually handcrafted and will vary in color. Colors are representations, refer to an actual sample. Homecrest Concrete tables and table tops with an umbrella hole come with a coordinating resin plug. For fire table options, including coffee, chat, dining, and balcony options, check out pages 96 and 97.



AVAILABLE TOP COLORS



21 - DRIFT

CONCRETE | COMPLETE TABLES | OCCASIONAL

Note: The complete table units below only require one model number when ordering. Height listed is the complete table height and can vary up to 1/4". Table tops feature a 2" straight edge profile.



Aluminum Base H: 21.25"

•	42" ROUND (no Hole)	TOP & BASE: 3742RCCTNU
	54" ROUND	TOP & BASE:
	(no Hole)	3754RCCTNU

CONCRETE | TOP + TABLE BASE COMBINATIONS | OCCASIONAL

Note: Use BOTH top and base model numbers when ordering. Height listed is the complete table height and can vary up to 1/4". Table tops feature a 2" straight edge profile.













2" STRAIGHT EDGE PROFILE SHOWN IN DRIFT

Aluminum Base Aluminum Base Aluminum Base Aluminum Base Aluminum Base Aluminum Base H: 18.25" - 30.75" H: 20.75" H: 15.5" H: 15.75" H: 21" H: 16" 24" SOUARE TOP TOP: **C2424SCT** TOP: **C2424SCT** TOP: **C2424SCT** BASE: 1122B BASE: 5724B BASE: 5723B (no Hole) 26" x 44" RECTANGLE TOP TOP: C2644XCT TOP: **C2644XCT** (no Hole) BASE: **5744B** BASE: **5743B** TOP: COO30RCT 30" ROUND TOP BASE: **1330B** (no Hole) 30" SOUARE TOP TOP: C3030SCT TOP: C3030SCT (no Hole) BASE: 5724B BASE: 5723B

CONCRETE | COMPLETE TABLES | DINING & CAFÉ

require one model number when ordering. Height listed is the complete table height and can vary up to 1/4". Table tops feature a 2" straight edge profile.













Aluminum Base Aluminum Base Aluminum Base Aluminum Base Aluminum Base Aluminum Base H: 27.25" H: 27.25" H: 27.25" H: 27.25" H: 30.25' H: 30.25" 42" ROUND TOP & BASE:

	(with Hole)	3742RDCT					
	42" ROUND (no Hole)	TOP & BASE: 3742RDCTNU					
	42" SQUARE (with Hole)		TOP & BASE: 2542SDCT			TOP & BASE: 2542SFCT	
	42" SQUARE (no Hole)		TOP & BASE: 2542SDCTNU			TOP & BASE: 2542SFCTNU	
	42" x 62" RECTANGLE (with Hole)			TOP & BASE: 374262DCT	TOP & BASE: 254262DCT		TOP & BASE: 254262FCT
	42" x 84" RECTANGLE (with Hole)			TOP & BASE: 374284DCT	TOP & BASE: 254284DCT		TOP & BASE: 254284FCT
	48" ROUND (with Hole)	TOP & BASE: 3748RDCT					
	54" ROUND (with Hole)	TOP & BASE: 3754RDCT					
+	*LIFT KIT (Convert Dining to Café Height)	KIT175 (Adds 1.75" in Height)	N/A	KIT175 (Adds 1.75" in Height)	N/A	N/A	N/A

NEED TO CHANGE YOUR DINING TABLE TO A CAFÉ HEIGHT?

The Natural Series 37XX dining table base (27.5" in height) is designed to easily convert to a café table base (29.25" in height) by adding a Lift Kit (KIT175). Simply attach the hardware to the base frame for an additional 1.75" in height. The Lift Kit can be removed to convert the café table base back to a dining table base. Lift Kits are available in all finishes.



CONCRETE TABLES NATURAL SERIES

AVAILABLE TOP COLORS



21 - DRIFT



CONCRETE | TOP + TABLE BASE COMBINATIONS | DINING & CAFÉ

Note: Use BOTH top and base model numbers when ordering. Height listed is the complete table height and can vary up to 1/4". Table tops feature a 2" straight edge profile. Dining Aluminum Base*

Dining Aluminum Base* H: 27.5" Café Aluminum Base*

Café Aluminum Base* H: 29.25"

Café ase* Steel/Aluminum Base

Café um Base Aluminum Base

*These bases feature adjustable floor glides for leveling.

H: 27.5" H: 29.25" H: 29.75" H: 30" 24" SQUARE TOP TOP: **C2424SCTWH** TOP: C2424SCTWH (with Hole) BASE: 23275B BASE: 2330B 24" SQUARE TOP TOP: **C2424SCT** TOP: C2424SC1 TOP: **C2424SCT** BASE: 23275B BASE: 2330B BASE: 1800B (no Hole) 30" ROUND TOP TOP: COO30RCTWH TOP: COO30RCTWH (with Hole) BASE: 23275B BASE: 2330B TOP: COO30RCT 30" ROUND TOP TOP: COO30RCT TOP: COO30RCT (no Hole) BASE: 23275B BASE: 1800B TOP: C3030SCTWH TOP: C3030SCTWH 30" SQUARE TOP (with Hole) BASE: 23275B BASE: 2330B 30" SQUARE TOP TOP: **C3030SCT** TOP: C3030SCT TOP: **C3030SCT** (no Hole) BASE: 23275B BASE: 2330B BASE: **1800B** 36" ROUND TOP TOP: C0036RCT TOP: COO36RCT (with Hole) BASE: 23275B BASE: 2330B 36" ROUND TOP TOP: COO36RCTNU TOP: COO36RCTNU TOP: COO36RCTNU (no Hole) BASE: 23275B BASE: 2330B BASE: 1800B 36" SQUARE TOP TOP: C3636SCT TOP: **C3636SCT** TOP: **C3636SCT** BASE: **23275B** BASE: 2330B BASE: 18ADAB (with Hole) 36" SQUARE TOP TOP: C3636SCTNU TOP: C3636SCTNU TOP: C3636SCTNU TOP: C3636SCTNU BASE: 23275B BASE: 2330B BASE: **1800B** BASE: 18ADAB (no Hole) 42" ROUND TOP TOP: C0042RCT TOP: C0042RCT (with Hole) BASE: 33275B BASE: 3330B 42" ROUND TOP TOP: COO42RCTNU TOP: COO42RCTNU (no Hole) BASE: 33275B BASE: 3330B 42" SOUARE TOP TOP: **C4242SCT** TOP: **C4242SCT** BASE: 33275B BASE: 3330B (with Hole) TOP: C4242SCTNU 42" SQUARE TOP TOP: C4242SCTNU (no Hole) BASE: 33275B BASE: **3330B** 48" ROUND TOP TOP: C0048RCT TOP: C0048RCT BASE: **33275B** BASE: **3330B** (with Hole) 48" ROUND TOP TOP: COO48RCTNU TOP: COO48RCTNU (no Hole) BASE: 33275B BASE: 3330B UMBRELLA BASE PLATE 23UMBP 33UMBP 23UMBP **33UMBP** N/A N/A

UMBRELLA BASE PLATE

(Zinc-plated, Solid-steel)

An <u>umbrella base plate is required</u> when using 23XXX and 33XXX table bases with an umbrella. This zinc-plated, solid-steel umbrella base is available in all frame finishes and attaches to the table base. It can also be used to add weight to any 23XXX and 33XXX table base. To view, refer to page 81.

(Required with Umbrella)



(Required with Umbrella)

18" UMBRELLA BASE PLATE 23UMBP

Use with base 23275B, 2330B, 2334B, & 2340B

(Required with Umbrella) (Required with Umbrella)

-

24" UMBRELLA BASE PLATE 33UMBP

Use with base 33275B, 3330B, 3334B, & 3340B



CONCRETE | COMPLETE TABLES | BALCONY & BAR

Note: The complete table units below only require one model number when ordering. Height listed is the complete table height













and can vary up to 1/4". Table tops feature a 2" straight edge profile.		Balcony Aluminum Base H: 34.25"	Balcony Aluminum Base H: 34.25"	Balcony Aluminum Base H: 34.25"	Balcony Aluminum Base H: 34.25"	Bar Aluminum Base H: 40"	Bar Aluminum Base H: 40"
	42" ROUND (with Hole)	TOP & BASE: 3742RBCT					
	42" ROUND (no Hole)	TOP & BASE: 3742RBCTNU					
	42" SQUARE (with Hole)		TOP & BASE: 2542SBCT			TOP & BASE: 2542SBRCT	
	42" SQUARE (no Hole)		TOP & BASE: 2542SBCTNU			TOP & BASE: 2542SBRCTNU	
	42" x 62" RECTANGLE (with Hole)			TOP & BASE: 374262BCT	TOP & BASE: 254262BCT		TOP & BASE: 254262BRCT
	42" x 84" RECTANGLE (with Hole)			TOP & BASE: 374284BCT	TOP & BASE: 254284BCT		TOP & BASE: 254284BRCT
	48" ROUND (with Hole)	TOP & BASE: 3748RBCT					
•	54" ROUND (with Hole)	TOP & BASE: 3754RBCT					

CONCRETE | TOP + TABLE BASE COMBINATIONS | BALCONY & BAR

Note: Use BOTH top and base model numbers when ordering. Height listed is the complete table height and can vary














	/4". Table tops feature a ight edge profile.	Balcony Aluminum Base* H: 33.25"	Balcony Aluminum Base* H: 33.25"	Balcony Steel/Aluminum Base H: 33.75"	Bar Aluminum Base* H: 39.25"	Bar Aluminum Base* H: 39.25"	Bar Steel/Aluminum Base H: 39.75"
	24" SQUARE TOP (with Hole)	TOP: C2424SCTWH BASE: 2334B			TOP: C2424SCTWH BASE: 2340B		
	24" SQUARE TOP (no Hole)	TOP: C2424SCT BASE: 2334B		TOP: C2424SCT BASE: 0834B	TOP: C2424SCT BASE: 2340B		TOP: C2424SCT BASE: 0800B
	30" ROUND TOP (with Hole)	TOP: C0030RCTWH BASE: 2334B			TOP: C0030RCTWH BASE: 2340B		
	30" ROUND TOP (no Hole)	TOP: C0030RCT BASE: 2334B		TOP: C0030RCT BASE: 0834B	TOP: C0030RCT BASE: 2340B		TOP: C0030RCT BASE: 0800B
	30" SQUARE TOP (with Hole)	TOP: C3030SCTWH BASE: 2334B			TOP: C3030SCTWH BASE: 2340B		
	30" SQUARE TOP (no Hole)	TOP: C3030SCT BASE: 2334B		TOP: C3030SCT BASE: 0834B	TOP: C3030SCT BASE: 2340B		TOP: C3030SCT BASE: 0800B
	36" ROUND TOP (with Hole)	TOP: C0036RCT BASE: 2334B			TOP: C0036RCT BASE: 2340B		
	36" ROUND TOP (no Hole)	TOP: C0036RCTNU BASE: 2334B		TOP: C0036RCTNU BASE: 0834B	TOP: C0036RCTNU BASE: 2340B		TOP: C0036RCTNU BASE: 0800B
	36" SQUARE TOP (with Hole)	TOP: C3636SCT BASE: 2334B			TOP: C3636SCT BASE: 2340B		
	36" SQUARE TOP (no Hole)	TOP: C3636SCTNU BASE: 2334B		TOP: C3636SCTNU BASE: 0834B	TOP: C3636SCTNU BASE: 2340B		TOP: C3636SCTNU BASE: 0800B
•	42" ROUND TOP (with Hole)		TOP: C0042RCT BASE: 3334B			TOP: C0042RCT BASE: 3340B	
	42" ROUND TOP (no Hole)		TOP: C0042RCTNU BASE: 3334B			TOP: C0042RCTNU BASE: 3340B	
	42" SQUARE TOP (with Hole)		TOP: C4242SCT BASE: 3334B			TOP: C4242SCT BASE: 3340B	
	42" SQUARE TOP (no Hole)		TOP: C4242SCTNU BASE: 3334B			TOP: C4242SCTNU BASE: 3340B	
	48" ROUND TOP (with Hole)		TOP: C0048RCT BASE: 3334B			TOP: C0048RCT BASE: 3340B	
	48" ROUND TOP (no Hole)		TOP: C0048RCTNU BASE: 3334B			TOP: C0048RCTNU BASE: 3340B	
+	UMBRELLA BASE PLATE (Zinc-plated, Solid-steel)	23UMBP (Required with Umbrella)	33UMBP (Required with Umbrella)	N/A	23UMBP (Required with Umbrella)	33UMBP (Required with Umbrella)	N/A

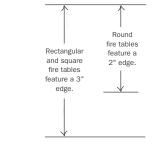
CONCRETE FIRE TABLES NATURAL SERIES

This is the perfect top for achieving a modern, industrial look. Our Concrete tops are a part of our Natural Series collection, which brings a sophisticated organic design element to outdoor spaces utilizing the latest in composite technology. Homecrest fire tables offer a powerful burner (up to 65,000 BTUs) and come standard with your choice of fire jewelry, as well as a secure key and black 3/4" aluminum fire burner riser.

AVAILABLE TOP COLORS



21 - DRIFT





INDIVIDUALLY Note: Each top is individually handcrafted and will vary in color. Colors are representations, refer to an actual HANDCRAFTED sample. For table options, including occasional, dining, café, balcony, and bar options, check out pages 92-95.



FIRE PITS | AURORA BASE & ACCESSORIES Features a 3" straight edge profile.

Note: Each fire table comes standard with a 12" x 24" rectangular or 20" round 65,000 BTU stainless steel black powder-coated burner, external key valve, match-light ignition, 20 lbs of fire jewelry (select one or two colors), and a black 3/4" fire burner riser. The burner is available as either Liquid Propane (XXX-JLP) or Natural Gas (XXX-JNG)—if one is not selected, the burner will default to the Liquid Propane option.



42" COFFEE8942SLCT (-JLP or -JNG)
Aurora Base - H: 19"
Use fire table cover 005106



42" CHAT

8942SCCT (-JLP or -JNG)

Aurora Base - H: 24.5"

Use fire table cover 005106



32" x 52" COFFEE

893252XLCT (-JLP or -JNG)

Aurora Base - H: 19"

Use fire table cover 006139



36" x **60"** COFFEE 893660XLCT (-JLP or -JNG) Aurora Base - H: 19" Use fire table cover 006138



32" x **52"** CHAT 893252XCCT (-JLP or -JNG) Aurora Base - H: 24.5" Use fire table cover 006139



36" x **60"** CHAT 893660XCCT (-JLP or -JNG) Aurora Base - H: 24.5" Use fire table cover 006138



22" BURNER COVER 91004 Smooth aluminum



14" x 26.25" BURNER COVER 91006 Smooth aluminum



22" LAZY SUSAN 91003 H: 1.125" Smooth aluminum



22.5" GLASS GUARD
005561
H: 6.75"
Use in windy conditions



006086 H: 5.8" Use in windy conditions

15.5" x 28.5" GLASS GUARD



HORIZONTAL LP TANK 005269 - 20 lbs Use with all 19" height fire pits, sold separately

FIRE PITS & FIRE TABLES | VALERO BASE & ACCESSORIES Features a 2" straight edge profile.

Note: Each fire table comes standard with a 20" round 65,000 BTU stainless steel black powder-coated burner, external key valve, match-light ignition, 20 lbs of fire jewelry (select one or two colors), and a black 3/4" fire burner riser. The burner is available as either Liquid Propane (XXX-JLP) or Natural Gas (XXX-JNG)—if one is not selected, the burner will default to the Liquid Propane option. Duo-Tone option is available (select a frame color and a side panel color).



42" COFFEE4642LCT (-JLP or -JNG)
Valero Base - H: 19"
Use fire table cover 005369



54" COFFEE4654LCT (-JLP or -JNG)
Valero Base - H: 19"
Use fire table cover 005108



42" CHAT
4642CCT (-JLP or -JNG)
Valero Base - H: 24.5"
Use fire table cover 005369



54" CHAT
4654CCT (-JLP or -JNG)
Valero Base - H: 24.5"
Use fire table cover 005108



42" DINING 4642DCT (-JLP or -JNG) Valero Base - H: 27.5" Use fire table cover 005369



54" DINING 4654DCT (-JLP or -JNG) Valero Base - H: 27.5" Use fire table cover 005108



42" BALCONY
4642BCT (-JLP or -JNG)
Valero Base - H: 34.5"
Use fire table cover 005369



54" BALCONY 4654BCT (-JLP or -JNG) Valero Base - H: 34.5" Use fire table cover 005108



22" BURNER COVER 91004 Smooth aluminum



22" LAZY SUSAN 91003 H: 1.125" Smooth aluminum



22.5" GLASS GUARD 005561 H: 6.75" Use in windy conditions



HORIZONTAL LP TANK 005269 - 20 lbs Use with all 19" height fire pits, sold separately

FIRE JEWELRY

Note: When ordering fire jewelry individually (without a fire table), use the six-digit model number. When ordering with a fire table, use the two-digit color code number that is next to the color name.



13 - CRYSTAL ICE 006117



20 - PLATINUM 006124 - Reflective



16 - COPPER 006120 - Reflective



14 - BRONZE 006118 - Reflective



19 - MIDNIGHT BLACK 006123 - Reflective



15 - GUNMETAL 006119 - Reflective



17 - SAPPHIRE 006121 - Reflective



18 - CARIBBEAN BLUE 006122 - Reflective

PRODUCT FEATURE

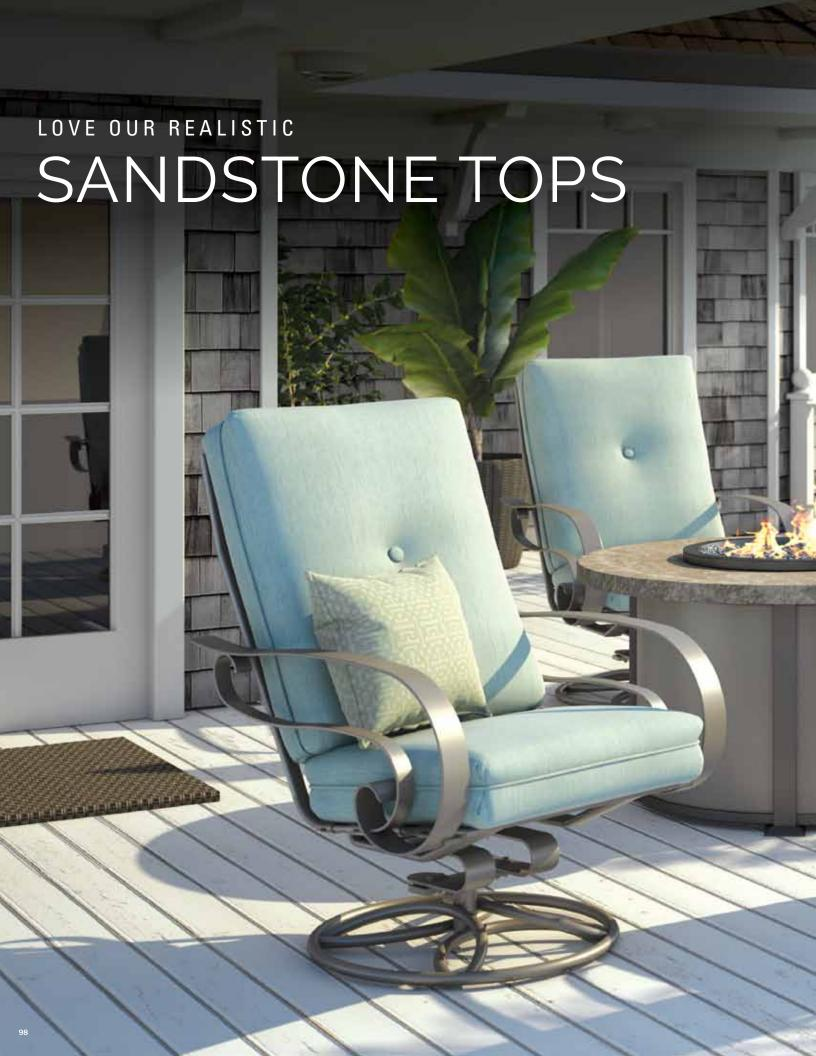
Every Homecrest fire table features easy propane access, a removable key valve for flame control, and a standard burner riser to keep the table surface cool. We also offer glass guards, which are recommended for use in windy conditions to contain the flame.













SANDSTONE TABLES NATURAL SERIES

Homecrest's Sandstone tops give your outdoor space a solid foundation. The inspiration for this natural-looking top comes from the Southwestern quarries of the United States. Full of beautiful, rough-hewn detail, Sandstone tops offer years of low-maintenance and architecturally pleasing outdoor enjoyment. With its flawlessly natural look, this durable top will provide the perfect finishing touch for any outdoor furniture set.



INDIVIDUALLY HANDCRAFTED

Note: Each top is individually handcrafted and will vary in color. Colors are representations, refer to an actual sample. Homecrest Sandstone tables and table tops with an umbrella hole come with a coordinating resin plug. For fire table options, including coffee, chat, dining, and balcony options, check out pages 104 and 105.



AVAILABLE TOP COLORS









73 - DUNE

20 - SEOUOIA

21 - DRIFT

70 - CHAR

SANDSTONE | COMPLETE TABLES | OCCASIONAL

Note: The complete table units below only require one model number when ordering. Height listed is the complete table height and can vary up to 1/4". Table tops feature a 1.5" natural edge profile.



Side

Aluminum Base H: 15.5" TOP & BASE:

3724RSS



1.5" NATURAL EDGE PROFILE SHOWN IN CHAR

TOP & BASE: 3723RSS

(no Hole)

24" ROUND
(no Hole)

SANDSTONE | TOP + TABLE BASE COMBINATIONS | OCCASIONAL

Note: Use BOTH top and base model numbers when ordering. Height listed is the complete table height and can vary up to 1/4". Table tops feature a 1.5"













Adjustable

natur	al edge profile.	H: 15.5"	H: 15.75"	H: 21"	H: 18.25" - 30.75"	H: 16"	H: 20.75"
	24" SQUARE TOP (no Hole)	TOP: C2424SSS BASE: 1122B	TOP: C2424SSS BASE: 5724B	TOP: C2424SSS BASE: 5723B			
	24" x 30" RECTANGLE TOP (no Hole)	TOP: C2430XSS BASE: 1122B	TOP: C2430XSS BASE: 5724B	TOP: C2430XSS BASE: 5723B			
	26" x 44" RECTANGLE TOP (no Hole)					TOP: C2644XSS BASE: 5744B	TOP: C2644XSS BASE: 5743B
	30" ROUND TOP (no Hole)				TOP: C0030RSS BASE: 1330B		

SANDSTONE | COMPLETE TABLES | DINING & CAFÉ

Note: The complete table units below only require one model number when ordering. Height listed is the complete table height and can vary up to 1/4". Table tops feature a 1.5" natural edge profile.







Dining/Café³ Aluminum Base H: 27.25'

•	42" ROUND (with Hole)	TOP & BASE: 3742RDSS	
•	42" ROUND (no Hole)	TOP & BASE: 3742RDSSNU	
	47" x 67" ELLIPSE (with Hole)		TOP & BASE: 374767DSS
	47" x 84" ELLIPSE (with Hole)		TOP & BASE: 374784DSS
•	54" ROUND (with Hole)	TOP & BASE: 3754RDSS	
+	*LIFT KIT (Convert Dining to Café Height)	KIT175 (Adds 1.75" in Height)	KIT175 (Adds 1.75" in Height)

NEED TO CHANGE YOUR DINING TABLE TO A CAFÉ HEIGHT?

The Natural Series 37XX dining table base (27.5" in height) is designed to easily convert to a café table base (29.25" in height) by adding a Lift Kit (KIT175). Simply attach the hardware to the base frame for an additional 1.75" in height. The Lift Kit can be removed to convert the café table base back to a dining table base. Lift Kits are available in all finishes.



SANDSTONE TABLES NATURAL SERIES

AVAILABLE TOP COLORS









73 - DUNE

20 - SEQUOIA

21 - DRIFT

70 - CHAR

SANDSTONE | TOP + TABLE BASE COMBINATIONS | DINING & CAFÉ

Note: Use BOTH top and base model numbers when ordering. Height listed is













*These bases feature adjustable floor glides for leveling.

the complete table height and can vary

up to 1/4". Table tops feature a 1.5" natural edge profile.		Dining Aluminum Base* H: 27.5"	Dining Aluminum Base* H: 27.5"	Café Aluminum Base* H: 29.25"	Café Aluminum Base* H: 29.25"	Café Steel/Aluminum Base H: 29.75"	Café Aluminum Base H: 30"
	24" SQUARE TOP (with Hole)	TOP: C2424SSSWH BASE: 23275B		TOP: C2424SSSWH BASE: 2330B			
	24" SQUARE TOP (no Hole)	TOP: C2424SSS BASE: 23275B		TOP: C2424SSS BASE: 2330B		TOP: C2424SSS BASE: 1800B	
	24" x 30" RECTANGLE TOP (with Hole)	TOP: C2430XSSWH BASE: 23275B		TOP: C2430XSSWH BASE: 2330B			
	24" x 30" RECTANGLE TOP (no Hole)	TOP: C2430XSS BASE: 23275B		TOP: C2430XSS BASE: 2330B		TOP: C2430XSS BASE: 1800B	
	24" x 36" RECTANGLE TOP (with Hole)	TOP: C2436XSSWH BASE: 23275B		TOP: C2436XSSWH BASE: 2330B			
	24" x 36" RECTANGLE TOP (no Hole)	TOP: C2436XSS BASE: 23275B		TOP: C2436XSS BASE: 2330B		TOP: C2436XSS BASE: 1800B	
•	30" ROUND TOP (with Hole)	TOP: C0030RSSWH BASE: 23275B		TOP: C0030RSSWH BASE: 2330B			
	30" ROUND TOP (no Hole)	TOP: C0030RSS BASE: 23275B		TOP: C0030RSS BASE: 2330B		TOP: C0030RSS BASE: 1800B	
	30" x 42" RECTANGLE TOP (no Hole)						TOP: C3042XSS BASE: 18ADAB
•	36" ROUND TOP (with Hole)	TOP: C0036RSS BASE: 23275B		TOP: C0036RSS BASE: 2330B			
•	36" ROUND TOP (no Hole)	TOP: C0036RSSNU BASE: 23275B		TOP: C0036RSSNU BASE: 2330B		TOP: C0036RSSNU BASE: 1800B	
•	42" ROUND TOP (with Hole)		TOP: C0042RSS BASE: 33275B		TOP: C0042RSS BASE: 3330B		
	42" ROUND TOP (no Hole)		TOP: C0042RSSNU BASE: 33275B		TOP: C0042RSSNU BASE: 3330B		
+	UMBRELLA BASE PLATE (Zinc-plated, Solid-steel)	23UMBP (Required with Umbrella)	33UMBP (Required with Umbrella)	23UMBP (Required with Umbrella)	33UMBP (Required with Umbrella)	N/A	N/A

SANDSTONE | COMPLETE TABLES | BALCONY

Note: The complete table units below only require one model number when ordering. Height listed is the complete table height and can vary up to 1/4". Table tops feature a 1.5" natural edge profile.



Balcony Aluminum Base H: 34.25"



Aluminum Base H: 34.25"

	42" ROUND (with Hole)	TOP & BASE: 3742RBSS	
	42" ROUND (no Hole)	TOP & BASE: 3742RBSSNU	
	47" x 67" ELLIPSE (with Hole)		TOP & BASE: 374767BSS
	47" x 84" ELLIPSE (with Hole)		TOP & BASE: 374784BSS
•	54" ROUND (with Hole)	TOP & BASE: 3754RBSS	

SANDSTONE | TOP + TABLE BASE COMBINATIONS | BALCONY & BAR

Note: Use BOTH top and base model numbers when ordering. Height listed is the complete table height and can vary up to 1/4". Table tops feature a 1.5" natural edge profile.

24" SQUARE TOP

24" SQUARE TOP

24" x 30" RECTANGLE TOP

24" x 30" RECTANGLE TOP

24" x 36" RECTANGLE TOP

24" x 36" RECTANGLE TOP

(with Hole)

(no Hole)

(with Hole)

(no Hole)

(with Hole)

(no Hole)

(with Hole)

(no Hole)
36" ROUND TOP

(with Hole)

(no Hole)
42" ROUND TOP

(with Hole)
42" ROUND TOP

(no Hole)

30" ROUND TOP

30" ROUND TOP

36" ROUND TOP

Balcony

Aluminum Base³

H: 33.25"

TOP: C2424SSSWH

BASE: 2334B

TOP: **C2424SSS**

BASE: **2334B**

TOP: C2430XSSWH

BASE: 2334B

TOP: **C2430XSS**

BASE: **2334B**

TOP: C2436XSSWH

BASE: 2334B

TOP: C2436XSS

BASE: 2334B

TOP: COO30RSSWH

BASE: 2334B

TOP: C0030RSS

BASE: 2334B

TOP: C0036RSS

BASE: **2334B**

TOP: C0036RSSNU

BASE: **2334B**

23UMBP

(Required with Umbrella) (Required with Umbrella)

Balcony Aluminum Base^s

H: 33.25"



Balcony Steel/Aluminum Base H: 33.75"

TOP: **C2424SSS**

BASE: **0834B**

TOP: **C2430XSS**

BASE: **0834B**

TOP: **C2436XSS**

BASE: 0834B

TOP: C0030RSS

BASE: 0834B

TOP: C0036RSSNU

BASE: **0834B**

N/A

I

Bar Aluminum Base* H: 39.25" TOP: **C2424SSSWH**

BASE: 2340B

TOP: **C2424SSS**

BASE: **2340B**

TOP: C2430XSSWH

BASE: 2340B

TOP: **C2430XSS**

BASE: **2340B**

TOP: C2436XSSWH

BASE: 2340B

TOP: C2436XSS

BASE: 2340B

TOP: COO30RSSWH

BASE: **2340B**TOP: **C0030RSS**

BASE: 2340B

TOP: C0036RSS

BASE: 2340B

TOP: COO36RSSNU

BASE: **2340B**

23UMBP

(Required with Umbrella)

I Bar

Bar Steel/Alumin

*These bases feature adjustable floor glides for leveling.

Aluminum Base* H: 39.25"	Steel/Aluminum Base H: 39.75"
	TOP: C2424SSS BASE: 0800B
	TOP: C2430XSS BASE: 0800B
	TOP: C2436XSS BASE: 0800B
	TOP: C0030RSS BASE: 0800B

UMBRELLA BASE PLATE

UMBRELLA BASE PLATE

(Zinc-plated, Solid-steel)

An <u>umbrella base plate is required</u> when using 23XXX and 33XXX table bases with an umbrella. This zinc-plated, solid-steel umbrella base is available in all frame finishes and attaches to the table base. It can also be used to add weight to any 23XXX and 33XXX table base. To view, refer to page 81.



TOP: C0042RSS

BASE: 3334B

TOP: COO42RSSNU

BASE: 3334B

ЗЗИМВР

18" UMBRELLA BASE PLATE

Use with base 23275B, 2330B, 2334B, & 2340B



24" UMBRELLA BASE PLATE

Use with base 33275B, 3330B, 3334B, & 3340B

TOP: C0042RSS

BASE: 3340B

TOP: C0042RSSNU

BASE: 3340B

ЗЗИМВР

(Required with Umbrella)



TOP: COO36RSSNU

BASE: 0800B

N/A



SANDSTONE FIRE TABLES NATURAL SERIES

Inspired by the Southwestern quarries of the United States, Homecrest's natural-looking Sandstone fire tables provide a solid foundation for any outdoor gathering. These low-maintenance fire tables are full of beautiful, rough-hewn detail that will endure for years. Our Sandstone textured top and edge are sure to create an ideal atmosphere around the fire. Homecrest fire tables offer a powerful burner (up to 65,000 BTUs) and come standard with your choice of fire jewelry, as well as a secure key and black 3/4" aluminum fire burner riser.

AVAILABLE TOP COLORS

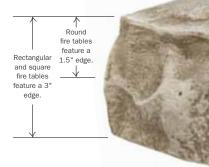


73 - DUNE











INDIVIDUALLY Note: Each top is individually handcrafted and will vary in color. Colors are representations, refer to an actual sample. For table options, including occasional, dining, café, balcony, and bar options, check out pages 100-103.



PRODUCT FEATURE

Every Homecrest fire table features easy propane access, a removable key valve for flame control, and a standard burner riser to keep the table surface cool. We also offer glass guards, which are







FIRE PITS | AURORA BASE & ACCESSORIES Features a 3" natural edge profile.

Note: Each fire table comes standard with a 12" x 24" rectangular 65,000 BTU stainless steel black powder-coated burner, external key valve, match-light ignition, 20 lbs of fire jewelry (select one or two colors), and a black 3/4" fire burner riser. The burner is available as either Liquid Propane (XXX-JLP) or Natural Gas (XXX-JNG)—if one is not selected, the burner will default to the Liquid Propane option.



32" x 52" COFFEE893252XLSS (-JLP or -JNG)
Aurora Base - H: 19"
Use fire table cover 006139



36" x 60" COFFEE 893660XLSS (-JLP or -JNG) Aurora Base - H: 19" Use fire table cover 006138



32" x **52"** CHAT 893252XCSS (-JLP or -JNG) Aurora Base - H: 24.5" Use fire table cover 006139



36" x 60" CHAT893660XCSS (-JLP or -JNG)
Aurora Base - H: 24.5"
Use fire table cover 006138



14" x 26.25" BURNER COVER 91006 Smooth aluminum



15.5" x 28.5" GLASS GUARD 006086 H: 5.8" Use in windy conditions



HORIZONTAL LP TANK 005269 - 20 lbs Use with all 19" height fire pits, sold separately

FIRE PITS | NOVA BASE & ACCESSORIES Features a 1.5" natural edge profile.

Note: Each fire table comes standard with a 12" round 30,000 BTU stainless steel black powder-coated burner, external key valve, match-light ignition, natural gas orifice, 10 lbs of fire jewelry (select one color), and a black 3/4" fire burner riser.



30" CHAT 3430CSS Nova Base - H: 24.5"



36" CHAT

3436CSS Nova Base - H: 24.5"



12.25" BURNER COVER 91007 Smooth aluminum



14.5" GLASS GUARD 006840 H: 6"

Use in windy conditions

FIRE PITS & FIRE TABLES | VALERO BASE & ACCESSORIES Features a 1.5" natural edge profile.

Note: Each fire table comes standard with a 20" round 65,000 BTU stainless steel black powder-coated burner, external key valve, match-light ignition, 20 lbs of fire jewelry (select one or two colors), and a black 3/4" fire burner riser. The burner is available as either Liquid Propane (XXX-JLP) or Natural Gas (XXX-JNG)—if one is not selected, the burner will default to the Liquid Propane option. Duo-Tone option is available (select a frame color and a side panel color).



42" COFFEE4642LSS (-JLP or -JNG)
Valero Base - H: 19"
Lise fire table cover 005369



54" COFFEE4654LSS (-JLP or -JNG)
Valero Base - H: 19"
Use fire table cover 005108



42" CHAT
4642CSS (-JLP or -JNG)
Valero Base - H: 24.5"
Use fire table cover 005369



54" CHAT
4654CSS (-JLP or -JNG)
Valero Base - H: 24.5"
Use fire table cover 005108



42" DINING 4642DSS (-JLP or -JNG) Valero Base - H: 27.5" Use fire table cover 005369



54" DINING 4654DSS (-JLP or -JNG) Valero Base - H: 27.5" Use fire table cover 005108



42" BALCONY
4642BSS (-JLP or -JNG)
Valero Base - H: 34.5"
Use fire table cover 005369



54" BALCONY 4654BSS (-JLP or -JNG) Valero Base - H: 34.5" Use fire table cover 005108



22" BURNER COVER 91004 Smooth aluminum



22" LAZY SUSAN 91003 H: 1.125" Smooth aluminum



22.5" GLASS GUARD

005561 H: 6.75" Use in windy conditions



HORIZONTAL LP TANK 005269 - 20 lbs Use with all 19" height fire pits, sold separately

FIRE JEWELRY

Note: When ordering fire jewelry individually (without a fire table), use the six-digit model number. When ordering with a fire table, use the two-digit color code number that is next to the color name.



13 - CRYSTAL ICE 006117



20 - PLATINUM 006124 - Reflective



16 - COPPER 006120 - Reflective



14 - BRONZE 006118 - Reflective



19 - MIDNIGHT BLACK 006123 - Reflective



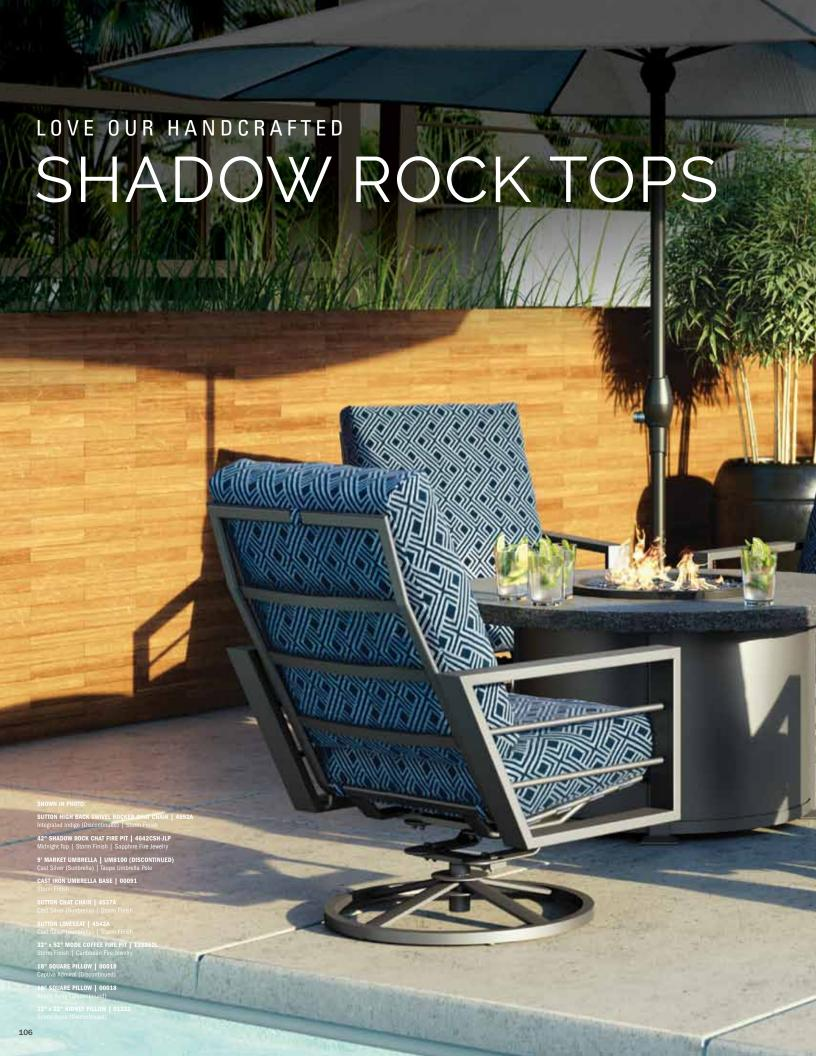
15 - GUNMETAL 006119 - Reflective



17 - SAPPHIRE 006121 - Reflective



18 - CARIBBEAN BLUE 006122 - Reflective





SHADOW ROCK TABLES NATURAL SERIES

Homecrest's elegant Shadow Rock tops provide an attractive look and are the perfect complement to any outdoor furniture set. With its beautiful, distinct texture and natural colors, the Shadow Rock top creates a stunning centerpiece for your outdoor area and provides a laid-back atmosphere of relaxation and conversation. Available in several heights, top sizes, and finishes, Shadow Rock features top-quality, American-made components that will withstand weather and can be used season after season.



INDIVIDUALLY Note: Each top is individually handcrafted and will vary in color. Colors are representations, refer to an actual sample. Homecrest Shadow Rock tables and table tops with an umbrella hole come with a coordinating resin plug. For fire table options, including coffee, chat, dining, and balcony options, check out pages 112 and 113.



AVAILABLE TOP COLORS







71 - PEBBLE

74 - BOULDER

72 - MIDNIGHT

SHADOW ROCK | COMPLETE TABLES | OCCASIONAL

Note: The complete table units below only require one model number when ordering. Height listed is the complete table height and can vary up to 1/4". Table tops feature a 1.5" natural edge profile.



Side Aluminum Base H: 15.5"



H: 19.5"

SHOWN IN MIDNIGHT Aluminum Base

24" ROL
(no Hole

" ROUND	TOP & BAS
Hole)	3724RSF

TOP & BASE: SE: 3723RSH

SHADOW ROCK | TOP + TABLE BASE COMBINATIONS | OCCASIONAL

Note: Use BOTH top and base model numbers when ordering. Height listed is natural edge profile.













1.5" NATURAL EDGE PROFILE

the complete table height and can vary up to 1/4". Table tops feature a 1.5"

Aluminum Base

Aluminum Base

Aluminum Base

Aluminum Base

Coffee Aluminum Base

Aluminum Base

5 ,	H: 15.5"	H: 15.75"	H: 21"	H: 18.25" - 30.75"	H: 16"	H: 20.75"
24" SQUARE TOP (no Hole)	TOP: C2424SSH BASE: 1122B	TOP: C2424SSH BASE: 5724B	TOP: C2424SSH BASE: 5723B			
24" x 30" RECTANGLE TOP (no Hole)	TOP: C2430XSH BASE: 1122B	TOP: C2430XSH BASE: 5724B	TOP: C2430XSH BASE: 5723B			
26" x 44" RECTANGLE TOP (no Hole)					TOP: C2644XSH BASE: 5744B	TOP: C2644XSH BASE: 5743B
30" ROUND TOP (no Hole)				TOP: C0030RSH BASE: 1330B		
30" SQUARE TOP (no Hole)		TOP: C3030SSH BASE: 5724B	TOP: C3030SSH BASE: 5723B			
30" x 48" RECTANGLE TOP (no Hole)					TOP: C3048XSH BASE: 5744B	TOP: C3048XSH BASE: 5743B

SHADOW ROCK | COMPLETE TABLES | DINING & CAFÉ

Note: The complete table units below only











require one model number when ordering. Height listed is the complete table height and can vary up to 1/4". Table tops feature a 1.5" natural edge profile.

Dining/Café* Aluminum Base

Dining/Café* Aluminum Base

Dining Aluminum Base

Dining/Café* Aluminum Base

Café Aluminum Base

	0 1	H: 27.25"	H: 27.25"	H: 27.75"	H: 27.25"	H: 30.25"
	42" ROUND (with Hole)	TOP & BASE: 3742RDSH				
	42" ROUND (no Hole)	TOP & BASE: 3742RDSHNU				
	42" x 62" RECTANGLE (with Hole)			TOP & BASE: 254262DSH	TOP & BASE: 374262DSH	TOP & BASE: 254262FSH
	42" x 72" OVAL (with Hole)		TOP & BASE: 374272DSH			
	42" x 82" RECTANGLE (with Hole)			TOP & BASE: 254282DSH	TOP & BASE: 374282DSH	TOP & BASE: 254282FSH
	44" x 84" OVAL (with Hole)		TOP & BASE: 374484DSH			
	48" ROUND (with Hole)	TOP & BASE: 3748RDSH				
+	*LIFT KIT (Convert Dining to Café Height)	KIT175 (Adds 1.75" in Height)	KIT175 (Adds 1.75" in Height)	N/A	KIT175 (Adds 1.75" in Height)	N/A

NEED TO CHANGE YOUR DINING TABLE TO A CAFÉ HEIGHT?

The Natural Series 37XX dining table base (27.5" in height) is designed to easily convert to a café table base (29.25" in height) by adding a Lift Kit (KIT175). Simply attach the hardware to the base frame for an additional 1.75" in height. The Lift Kit can be removed to convert the café table base back to a dining table base. Lift Kits are available in all finishes.



SHADOW ROCK TABLES NATURAL SERIES

AVAILABLE TOP COLORS







71 - PEBBLE

74 - BOULDER

72 - MIDNIGHT

SHADOW ROCK | TOP + TABLE BASE COMBINATIONS | DINING & CAFÉ

Note: Use BOTH top and base model numbers when ordering. Height listed is the complete table height and can vary









*These bases feature adjustable floor glides for leveling.



	/4". Table tops feature a 1.5" edge profile.	Dining Aluminum Base*	Dining Aluminum Base*	Café Aluminum Base*	Café Aluminum Base*	Café Steel/Aluminum Base	Café Aluminum Base
aturai	eage prome.	H: 27.5"	H: 27.5"	H: 29.25"	H: 29.25"	H: 29.75"	H: 30"
	24" SQUARE TOP (with Hole)	TOP: C2424SSHWH BASE: 23275B		TOP: C2424SSHWH BASE: 2330B			
	24" SQUARE TOP (no Hole)	TOP: C2424SSH BASE: 23275B		TOP: C2424SSH BASE: 2330B		TOP: C2424SSH BASE: 1800B	
	24" x 30" RECTANGLE TOP (with Hole)	TOP: C2430XSHWH BASE: 23275B		TOP: C2430XSHWH BASE: 2330B			
	24" x 30" RECTANGLE TOP (no Hole)	TOP: C2430XSH BASE: 23275B		TOP: C2430XSH BASE: 2330B		TOP: C2430XSH BASE: 1800B	
	24" x 36" RECTANGLE TOP (with Hole)	TOP: C2436XSHWH BASE: 23275B		TOP: C2436XSHWH BASE: 2330B			
	24" x 36" RECTANGLE TOP (no Hole)	TOP: C2436XSH BASE: 23275B		TOP: C2436XSH BASE: 2330B		TOP: C2436XSH BASE: 1800B	
	30" ROUND TOP (with Hole)	TOP: C0030RSHWH BASE: 23275B		TOP: COO3ORSHWH BASE: 2330B			
	30" ROUND TOP (no Hole)	TOP: C0030RSH BASE: 23275B		TOP: C0030RSH BASE: 2330B		TOP: C0030RSH BASE: 1800B	
	30" SQUARE TOP (with Hole)	TOP: C3030SSHWH BASE: 23275B		TOP: C3030SSHWH BASE: 2330B			
	30" SQUARE TOP (no Hole)	TOP: C3030SSH BASE: 23275B		TOP: C3030SSH BASE: 2330B		TOP: C3030SSH BASE: 1800B	
	30" x 48" RECTANGLE TOP (no Hole)	TOP: C3048XSH BASE: 23275B (x2)		TOP: C3048XSH BASE: 2330B (x2)		TOP: C3048XSH BASE: 1800B (x2)	TOP: C3048XSH BASE: 18ADAB
•	36" ROUND TOP (with Hole)	TOP: C0036RSH BASE: 23275B		TOP: C0036RSH BASE: 2330B			
•	36" ROUND TOP (no Hole)	TOP: C0036RSHNU BASE: 23275B		TOP: C0036RSHNU BASE: 2330B		TOP: C0036RSHNU BASE: 1800B	
	36" SQUARE TOP (with Hole)	TOP: C3636SSH BASE: 23275B		TOP: C3636SSH BASE: 2330B			TOP: C3636SSH BASE: 18ADAB
	36" SQUARE TOP (no Hole)	TOP: C3636SSHNU BASE: 23275B		TOP: C3636SSHNU BASE: 2330B		TOP: C3636SSHNU BASE: 1800B	TOP: C3636SSHNI BASE: 18ADAB
•	42" ROUND TOP (with Hole)		TOP: C0042RSH BASE: 33275B		TOP: C0042RSH BASE: 3330B		
•	42" ROUND TOP (no Hole)		TOP: C0042RSHNU BASE: 33275B		TOP: C0042RSHNU BASE: 3330B		
	42" SQUARE TOP (with Hole)		TOP: C4242SSH BASE: 33275B		TOP: C0048RSH BASE: 3330B		
	42" SQUARE TOP (no Hole)		TOP: C4242SSHNU BASE: 33275B		TOP: C0048RSHNU BASE: 3330B		
•	48" ROUND TOP (with Hole)		TOP: C0048RSH BASE: 33275B		TOP: C0048RSH BASE: 3330B		
	48" ROUND TOP (no Hole)		TOP: C0048RSHNU BASE: 33275B		TOP: C0048RSHNU BASE: 3330B		
+	UMBRELLA BASE PLATE (Zinc-plated, Solid-steel)	23UMBP (Required with Umbrella)	33UMBP (Required with Umbrella)	23UMBP (Required with Umbrella)	33UMBP (Required with Umbrella)	N/A	N/A

UMBRELLA BASE PLATE

An umbrella base plate is required when using 23XXX and 33XXX table bases with an umbrella. This zinc-plated, solid-steel umbrella base is available in all frame finishes and attaches to the table base. It can also be used to add weight to any 23XXX and 33XXX table base. To view, refer to page 81.



18" UMBRELLA BASE PLATE Use with base 23275B, 2330B, 2334B, & 2340B



24" UMBRELLA BASE PLATE

Use with base 33275B, 3330B, 3334B, & 3340B



SHADOW ROCK | COMPLETE TABLES | BALCONY & BAR

Note: The complete table units below only require one model number when ordering. Height listed is the complete table height and can vary up to 1/4". Table tops











Aluminum Base Aluminum Base

	e a 1.5" natural edge profile.	Aluminum Base H: 34.25"	Aluminum Base H: 34.25"	Aluminum Base H: 34.25"	Aluminum Base H: 34.25"	Aluminum Base H: 40"
•	42" ROUND (with Hole)	TOP & BASE: 3742RBSH				
•	42" ROUND (no Hole)	TOP & BASE: 3742RBSHNU				
	42" x 62" RECTANGLE (with Hole)			TOP & BASE: 254262BSH	TOP & BASE: 374262BSH	TOP & BASE: 254262BRSH
	42" x 72" OVAL (with Hole)		TOP & BASE: 374272BSH			
	42" x 82" RECTANGLE (with Hole)			TOP & BASE: 254282BSH	TOP & BASE: 374282BSH	TOP & BASE: 254282BRSH
•	44" x 84" OVAL (with Hole)		TOP & BASE: 374484BSH			
	48" ROUND (with Hole)	TOP & BASE: 3748RBSH				

SHADOW ROCK | TOP + TABLE BASE COMBINATIONS | BALCONY & BAR

*These bases feature adjustable floor glides for leveling.

Note: Use BOTH top and base model numbers when ordering. Height listed is











	nplete table height and can vary	245	>	1	945	>k	-
up to 1	/4". Table tops feature a 1.5" edge profile.	Balcony Aluminum Base* H: 33.25"	Balcony Aluminum Base* H: 33.25"	Balcony Steel/Aluminum Base H: 33.75"	Bar Aluminum Base* H: 39.25"	Bar Aluminum Base* H: 39.25"	Bar Steel/Aluminum Base H: 39.75"
	24" SQUARE TOP (with Hole)	TOP: C2424SSHWH BASE: 2334B			TOP: C2424SSHWH BASE: 2340B		
	24" SQUARE TOP (no Hole)	TOP: C2424SSH BASE: 2334B		TOP: C2424SSH BASE: 0834B	TOP: C2424SSH BASE: 2340B		TOP: C2424SSH BASE: 0800B
	24" x 30" RECTANGLE TOP (with Hole)	TOP: C2430XSHWH BASE: 2334B			TOP: C2430XSHWH BASE: 2340B		
	24" x 30" RECTANGLE TOP (no Hole)	TOP: C2430XSH BASE: 2334B		TOP: C2430XSH BASE: 0834B	TOP: C2430XSH BASE: 2340B		TOP: C2430XSH BASE: 0800B
	24" x 36" RECTANGLE TOP (with Hole)	TOP: C2436XSHWH BASE: 2334B			TOP: C2436XSHWH BASE: 2340B		
	24" x 36" RECTANGLE TOP (no Hole)	TOP: C2436XSH BASE: 2334B		TOP: C2436XSH BASE: 0834B	TOP: C2436XSH BASE: 2340B		TOP: C2436XSH BASE: 0800B
•	30" ROUND TOP (with Hole)	TOP: C0030RSHWH BASE: 2334B			TOP: C0030RSH BASE: 2340B		
•	30" ROUND TOP (no Hole)	TOP: C0030RSH BASE: 2334B		TOP: C0030RSH BASE: 0834B	TOP: C0030RSH BASE: 2340B		TOP: C0030RSH BASE: 0800B
	30" SQUARE TOP (with Hole)	TOP: C3030SSHWH BASE: 2334B			TOP: C3030SSHWH BASE: 2340B		
	30" SQUARE TOP (no Hole)	TOP: C3030SSH BASE: 2334B		TOP: C3030SSH BASE: 0834B	TOP: C3030SSH BASE: 2340B		TOP: C3030SSH BASE: 0800B
	30" x 48" RECTANGLE TOP (no Hole)	TOP: C3048XSH BASE: 2334B (x2)		TOP: C3048XSH BASE: 0834B (x2)	TOP: C3048XSH BASE: 2340B (x2)		TOP: C3048XSH BASE: 0800B (x2)
	36" ROUND TOP (with Hole)	TOP: C0036RSH BASE: 2334B			TOP: C0036RSH BASE: 2340B		
	36" ROUND TOP (no Hole)	TOP: C0036RSHNU BASE: 2334B		TOP: C0036RSHNU BASE: 0834B	TOP: C0036RSHNU BASE: 2340B		TOP: C0036RSHNU BASE: 0800B
	36" SQUARE TOP (with Hole)	TOP: C3636SSH BASE: 2334B			TOP: C3636SSH BASE: 2340B		
	36" SQUARE TOP (no Hole)	TOP: C3636SSHNU BASE: 2334B		TOP: C3636SSHNU BASE: 0834B	TOP: C3636SSHNU BASE: 2340B		TOP: C3636SSHNU BASE: 0800B
	42" ROUND TOP (with Hole)		TOP: C0042RSH BASE: 3334B			TOP: C0042RSH BASE: 3340B	
	42" ROUND TOP (no Hole)		TOP: C0042RSHNU BASE: 3334B			TOP: C0042RSHNU BASE: 3340B	
	42" SQUARE TOP (with Hole)		TOP: C4242SSH BASE: 3334B			TOP: C4242SSH BASE: 3340B	
	42" SQUARE TOP (no Hole)		TOP: C4242SSHNU BASE: 3334B			TOP: C4242SSHNU BASE: 3340B	
•	48" ROUND TOP (with Hole)		TOP: C0048RSH BASE: 3334B			TOP: C0048RSH BASE: 3340B	
	48" ROUND TOP (no Hole)		TOP: COO48RSHNU BASE: 3334B			TOP: C0048RSHNU BASE: 3340B	
+	UMBRELLA BASE PLATE (Zinc-plated, Solid-steel)	23UMBP (Required with Umbrella)	33UMBP (Required with Umbrella)	N/A	23UMBP (Required with Umbrella)	33UMBP (Required with Umbrella)	N/A

SHADOW ROCK FIRE TABLES NATURAL SERIES

The distinct texture and natural colors of Homecrest's Shadow Rock fire tables complement any outdoor furniture set beautifully. Shadow Rock creates an impressive centerpiece with its elegant design. These handcrafted fire table tops feature subtle texture with a natural edge and are able to withstand the test of time and weather, season after season. Homecrest fire tables offer a powerful burner (up to 65,000 BTUs) and come standard with your choice of fire jewelry, as well as a secure key and black 3/4" aluminum fire burner riser.

个 Round

fire tables feature a

1.5" edge

Rectangular

and square fire tables feature a 3' edge

AVAILABLE TOP COLORS









74 - BOULDER

72 - MIDNIGHT



INDIVIDUALLY Note: Each top is individually handcrafted and will vary in color. Colors are representations, refer to an actual sample. For table options, including occasional, dining, café, balcony, and bar options, check out pages 108-111.




PRODUCT FEATURE

Every Homecrest fire table features easy propane access, a removable key valve for flame control, and a standard burner riser to keep the table surface cool. We also offer glass guards, which are







FIRE PITS | AURORA BASE & ACCESSORIES Features a 3" natural edge profile.

Note: Each fire table comes standard with a 12" x 24" rectangular or 20" round 65,000 BTU stainless steel black powder-coated burner, external key valve, match-light ignition, 20 lbs of fire jewelry (select one or two colors), and a black 3/4" fire burner riser. The burner is available as either Liquid Propane (XXX-JLP) or Natural Gas (XXX-JNG)—if one is not selected, the burner will default to the Liquid Propage option.



42" COFFEE 8942SLSH (-JLP or -JNG) Aurora Base - H: 19" Use fire table cover 005106



42" CHAT 8942SCSH (-JLP or -JNG) Aurora Base - H: 24.5" Use fire table cover 005106



32" x 52" COFFEE 893252XLSH (-JLP or -JNG) Aurora Base - H: 19" Use fire table cover 006139



36" x 60" COFFEE 893660XLSH (-JLP or -JNG) Aurora Base - H: 19" Use fire table cover 006138



32" x 52" CHAT 893252XCSH (-JLP or -JNG) Aurora Base - H: 24.5" Use fire table cover 006139



36" x 60" CHAT 893660XCSH (-JLP or -JNG) Aurora Base - H: 24.5" Use fire table cover 006138



22" BURNER COVER Smooth aluminum



14" x 26.25" BURNER COVER Smooth aluminum



22" LAZY SUSAN H: 1.125' Smooth aluminum



22.5" GLASS GUARD 005561 H: 6.75' Use in windy conditions



15.5" x 28.5" GLASS GUARD Use in windy conditions



HORIZONTAL LP TANK 005269 - 20 lbs Use with all 19" height fire pits, sold separately

FIRE PITS | NOVA BASE & ACCESSORIES Features a 1.5" natural edge profile.

Note: Each fire table comes standard with a 12" round 30,000 BTU stainless steel black powder-coated burner, external key valve, match-light ignition, natural gas orifice, 10 lbs of fire jewelry (select one color), and a black 3/4" fire burner riser.



30" CHAT 3430CSH Nova Base - H: 24.5"



3436CSH Nova Base - H: 24.5"



12.25" BURNER COVER 91007 Smooth aluminum



14.5" GLASS GUARD 006840 H: 6"

Use in windy conditions

FIRE PITS & FIRE TABLES | VALERO BASE & ACCESSORIES Features a 1.5" natural edge profile.

Note: Each fire table comes standard with a 20" round 65,000 BTU stainless steel black powder-coated burner, external key valve, match-light ignition, 20 lbs of fire jewelry (select one or two colors), and a black 3/4" fire burner riser. The burner is available as either Liquid Propane (XXX-JLP) or Natural Gas (XXX-JNG)—if one is not selected, the burner will default to the Liquid Propane option. Duo-Tone option is available (select a frame color and a side panel color).



42" COFFEE 4642LSH (-JLP or -JNG) Valero Base - H: 19" Use fire table cover 005369



48" COFFFF 4648LSH (-JLP or -JNG) Valero Base - H: 19" Use fire table cover 005108



4642CSH (-JLP or -JNG) Valero Base - H: 24.5" Use fire table cover 005369



4648CSH (-JLP or -JNG) Valero Base - H: 24.5" Use fire table cover 005108



42" DINING 4642DSH (-JLP or -JNG) Valero Base - H: 27.5" Use fire table cover 005369



48" DINING 4648DSH (-JLP or -JNG) Valero Base - H: 27.5" Use fire table cover 005108



42" BALCONY 4642BSH (-JLP or -JNG) Valero Base - H: 34.5" Use fire table cover 005369



48" BALCONY 4648BSH (-JLP or -JNG) Valero Base - H: 34.5"



22" BURNER COVER 91004 Smooth aluminum



22" LAZY SUSAN 91003 H: 1.125' Smooth aluminum



005561 H: 6.75" Use in windy conditions



HORIZONTAL LP TANK 005269 - 20 lbs Use with all 19" height fire pits, sold separately

FIRE JEWELRY

Note: When ordering fire jewelry individually (without a fire table), use the six-digit model number. When ordering with a fire table, use the two-digit color code number that is next to the color name.



13 - CRYSTAL ICE 006117



20 - PLATINUM 006124 - Reflective



006120 - Reflective

16 - COPPER

14 - BRONZE

006118 - Reflective



19 - MIDNIGHT BLACK

006123 - Reflective



006119 - Reflective



006121 - Reflective



18 - CARIBBEAN BLUE 006122 - Reflective





SLATE TABLES NATURAL SERIES

A welcome addition to any outdoor space, Homecrest's Slate tops feature a rustic elegance that could only be inspired by nature. Cast from the pattern and subtle texture of natural slate and produced using industry-leading technology, Homecrest Slate tops are as beautifully authentic in appearance as they are tough and durable. These smooth-surface tops are a favorite in outdoor spaces across the country and mix seamlessly with pieces from our seating collections.



INDIVIDUALLY Note: Each top is individually handcrafted and will vary in color. Colors are representations, refer to an actual sample. Homecrest Slate tables and table tops with an umbrella hole come with a coordinating resin plug. For fire table options, including coffee, chat, dining, and balcony options, check out pages 120 and 121.



AVAILABLE TOP COLORS









73 - DUNE

20 - SEOUOIA

21 - DRIFT

70 - CHAR

SLATE | COMPLETE TABLES | OCCASIONAL

Note: The complete table units below only require one model number when ordering. Height listed is the complete table height and can vary up to 1/4". Table tops feature a 1.5" natural edge profile.

> 24" ROUND (no Hole)



Side Aluminum Base

H: 15.5" TOP & BASE: 3724RSL



H: 19.5" TOP & BASE: 3723RSL

SLATE | TOP + TABLE BASE COMBINATIONS | OCCASIONAL

Note: Use BOTH top and base model numbers when ordering. Height listed is













1.5" NATURAL EDGE PROFILE

SHOWN IN CHAR

the complete table height and can vary up to 1/4". Table tops feature a 1.5" natural edge profile.



Side Aluminum Base H· 15 75"

End Aluminum Base H· 21'

Aluminum Base H· 18 25" - 30 75"

Aluminum Base Aluminum Base H· 16" H: 20.75"

24" SQUARE TOP (no Hole)		п. 15.5	н. 15.75	п. 21	п. 16.25 - 50.75	п. 10	п. 20.75
(no Hole) BASE: 1122B BASE: 5724B BASE: 5723B							
(no Hole) BASE: 5744B BASE: 5744B							
(no Hole) 30" SQUARE TOP (no Hole) TOP: C3030SSL BASE: 5724B 30" x 48" RECTANGLE TOP TOP: C3048XSL TOP: C3048XSL TOP: C3048XSL							
(no Hole) BASE: 5724B BASE: 5723B 30" x 48" RECTANGLE TOP TOP: C3048XSL TOP: C3048XSL							

SLATE | COMPLETE TABLES | DINING & CAFÉ

Note: The complete table units below only require one model number when ordering. Height listed is the complete table height and can vary up to 1/4". Table tops feature a 1.5" natural edge profile.



Aluminum Base







Aluminum Base



Aluminum Base



Café Aluminum Base

reature	a 1.5 Haturar euge prome.	H: 27.25" H: 27.25" H: 27.75"		H: 27.75"	H: 27.25"	H: 30.25"
•	42" ROUND (with Hole)	TOP & BASE: 3742RDSL				
	42" ROUND (no Hole)	TOP & BASE: 3742RDSLNU				
	42" x 62" RECTANGLE (with Hole)			TOP & BASE: 254262DSL	TOP & BASE: 374262DSL	TOP & BASE: 254262FSL
	42" x 72" 0VAL (with Hole)		TOP & BASE: 374272DSL			
	42" x 82" RECTANGLE (with Hole)			TOP & BASE: 254282DSL	TOP & BASE: 374282DSL	TOP & BASE: 254282FSL
	44" x 84" OVAL (with Hole)		TOP & BASE: 374484DSL			
•	48" ROUND (with Hole)	TOP & BASE: 3748RDSL				
+	*LIFT KIT (Convert Dining to Café Height)	KIT175 (Adds 1.75" in Height)	KIT175 (Adds 1.75" in Height)	N/A	KIT175 (Adds 1.75" in Height)	N/A

NEED TO CHANGE YOUR DINING TABLE TO A CAFÉ HEIGHT?

The Natural Series 37XX dining table base (27.5" in height) is designed to easily convert to a café table base (29.25" in height) by adding a Lift Kit (KIT175). Simply attach the hardware to the base frame for an additional 1.75" in height. The Lift Kit can be removed to convert the café table base back to a dining table base. Lift Kits are available in all finishes.



SLATE TABLES NATURAL SERIES

AVAILABLE TOP COLORS









73 - DUNE

20 - SEQUOIA

21 - DRIFT

70 - CHAR

*These bases feature adjustable floor glides for leveling.

SLATE | TOP + TABLE BASE COMBINATIONS | DINING & CAFÉ

Note: Use BOTH top and base model numbers when ordering. Height listed is the complete table height and can vary up to 1/4". Table tops feature a 1.5" natural edge profile.













	/4". Table tops feature a 1.5"	Dining Aluminum Base*	Dining Aluminum Base*	Caté Aluminum Base*	Caté Aluminum Base*	Café Steel/Aluminum Base	Caté Aluminum Base
atural	edge profile.	H: 27.5"	H: 27.5"	H: 29.25"	H: 29.25"	H: 29.75"	H: 30"
	24" SQUARE TOP (with Hole)	TOP: C2424SSLWH BASE: 23275B		TOP: C2424SSLWH BASE: 2330B			
	24" SQUARE TOP (no Hole)	TOP: C2424SSL BASE: 23275B		TOP: C2424SSL BASE: 2330B		TOP: C2424SSL BASE: 1800B	
	24" x 30" RECTANGLE TOP (with Hole)	TOP: C2430XSLWH BASE: 23275B		TOP: C2430XSLWH BASE: 2330B			
	24" x 30" RECTANGLE TOP (no Hole)	TOP: C2430XSL BASE: 23275B		TOP: C2430XSL BASE: 2330B		TOP: C2430XSL BASE: 1800B	
	24" x 36" RECTANGLE TOP (with Hole)	TOP: C2436XSLWH BASE: 23275B		TOP: C2436XSLWH BASE: 2330B			
	24" x 36" RECTANGLE TOP (no Hole)	TOP: C2436XSL BASE: 23275B		TOP: C2436XSL BASE: 2330B		TOP: C2436XSL BASE: 1800B	
•	30" ROUND TOP (with Hole)	TOP: C0030RSLWH BASE: 23275B		TOP: C0030RSLWH BASE: 2330B			
•	30" ROUND TOP (no Hole)	TOP: C0030RSL BASE: 23275B		TOP: C0030RSL BASE: 2330B		TOP: C0030RSL BASE: 1800B	
	30" SQUARE TOP (with Hole)	TOP: C3030SSLWH BASE: 23275B		TOP: C3030SSLWH BASE: 2330B			
	30" SQUARE TOP (no Hole)	TOP: C3030SSL BASE: 23275B		TOP: C3030SSL BASE: 2330B		TOP: C3030SSL BASE: 1800B	
	30" x 48" RECTANGLE TOP (no Hole)	TOP: C3048XSL BASE: 23275B (x2)		TOP: C3048XSL BASE: 2330B (x2)		TOP: C3048XSL BASE: 1800B (x2)	TOP: C3048XSL BASE: 18ADAB
•	36" ROUND TOP (with Hole)	TOP: C0036RSL BASE: 23275B		TOP: C0036RSL BASE: 2330B			
•	36" ROUND TOP (no Hole)	TOP: C0036RSLNU BASE: 23275B		TOP: C0036RSLNU BASE: 2330B		TOP: C0036RSLNU BASE: 1800B	
	36" SQUARE TOP (with Hole)	TOP: C3636SSL BASE: 23275B		TOP: C3636SSL BASE: 2330B			TOP: C3636SSL BASE: 18ADAB
	36" SQUARE TOP (no Hole)	TOP: C3636SSLNU BASE: 23275B		TOP: C3636SSLNU BASE: 2330B		TOP: C3636SSLNU BASE: 1800B	TOP: C3636SSLNI BASE: 18ADAB
•	42" ROUND TOP (with Hole)		TOP: C0042RSL BASE: 33275B		TOP: C0042RSL BASE: 3330B		
•	42" ROUND TOP (no Hole)		TOP: C0042RSLNU BASE: 33275B		TOP: C0042RSLNU BASE: 3330B		
	42" SQUARE TOP (with Hole)		TOP: C4242SSL BASE: 33275B		TOP: C4242SSL BASE: 3330B		
	42" SQUARE TOP (no Hole)		TOP: C4242SSLNU BASE: 33275B		TOP: C4242SSLNU BASE: 3330B		
•	48" ROUND TOP (with Hole)		TOP: C0048RSL BASE: 33275B		TOP: C0048RSL BASE: 3330B		
	48" ROUND TOP (no Hole)		TOP: C0048RSLNU BASE: 33275B		TOP: C0048RSLNU BASE: 3330B		
+	UMBRELLA BASE PLATE (Zinc-plated, Solid-steel)	23UMBP	33UMBP (Required with Umbrella)	23UMBP	33UMBP	N/A	N/A

UMBRELLA BASE PLATE

An <u>umbrella base plate is required</u> when using 23XXX and 33XXX table bases with an umbrella. This zinc-plated, solid-steel umbrella base is available in all frame finishes and attaches to the table base. It can also be used to add weight to any 23XXX and 33XXX table base. To view, refer to page 81.



18" UMBRELLA BASE PLATE

Use with base 23275B, 2330B, 2334B, & 2340B



24" UMBRELLA BASE PLATE

Use with base 33275B, 3330B, 3334B, & 3340B



SLATE | COMPLETE TABLES | BALCONY & BAR

Note: The complete table units below only require one model number when ordering. Height listed is the complete table height











nn vary up to 1/4". Table tops e a 1.5" natural edge profile.	Balcony Aluminum Base H: 34.25"	Balcony Aluminum Base H: 34.25"	Balcony Aluminum Base H: 34.25"	Balcony Aluminum Base H: 34.25"	Bar Aluminum Base H: 40"
42" ROUND (with Hole)	TOP & BASE: 3742RBSL				
42" ROUND (no Hole)	TOP & BASE: 3742RBSLNU				
42" x 62" RECTANGLE (with Hole)			TOP & BASE: 254262BSL	TOP & BASE: 374262BSL	TOP & BASE: 254262BRSL
42" x 72" OVAL (with Hole)		TOP & BASE: 374272BSL			
42" x 82" RECTANGLE (with Hole)			TOP & BASE: 254282BSL	TOP & BASE: 374282BSL	TOP & BASE: 254282BRSL
44" x 84" OVAL (with Hole)		TOP & BASE: 374484BSL			
48" ROUND (with Hole)	TOP & BASE: 3748RBSL				

SLATE | TOP + TABLE BASE COMBINATIONS | BALCONY & BAR

*These bases feature adjustable floor glides for leveling.

Note: Use BOTH top and base model numbers when ordering. Height listed is











	nplete table height and can vary	245	>	1	945	>k	-
up to 1	/4". Table tops feature a 1.5" l edge profile.	Balcony Aluminum Base* H: 33.25"	Balcony Aluminum Base* H: 33.25"	Balcony Steel/Aluminum Base H: 33.75"	Bar Aluminum Base* H: 39.25"	Bar Aluminum Base* H: 39.25"	Bar Steel/Aluminum Base H: 39.75"
	24" SQUARE TOP (with Hole)	TOP: C2424SSLWH BASE: 2334B			TOP: C2424SSLWH BASE: 2340B		
	24" SQUARE TOP (no Hole)	TOP: C2424SSL BASE: 2334B		TOP: C2424SSL BASE: 0834B	TOP: C2424SSL BASE: 2340B		TOP: C2424SSL BASE: 0800B
	24" x 30" RECTANGLE TOP (with Hole)	TOP: C2430XSLWH BASE: 2334B			TOP: C2430XSLWH BASE: 2340B		
	24" x 30" RECTANGLE TOP (no Hole)	TOP: C2430XSL BASE: 2334B		TOP: C2430XSL BASE: 0834B	TOP: C2430XSL BASE: 2340B		TOP: C2430XSL BASE: 0800B
	24" x 36" RECTANGLE TOP (with Hole)	TOP: C2436XSLWH BASE: 2334B			TOP: C2436XSLWH BASE: 2340B		
	24" x 36" RECTANGLE TOP (no Hole)	TOP: C2436XSL BASE: 2334B		TOP: C2436XSL BASE: 0834B	TOP: C2436XSL BASE: 2340B		TOP: C2436XSL BASE: 0800B
•	30" ROUND TOP (with Hole)	TOP: C0030RSLWH BASE: 2334B			TOP: C0030RSLWH BASE: 2340B		
•	30" ROUND TOP (no Hole)	TOP: C0030RSL BASE: 2334B		TOP: C0030RSL BASE: 0834B	TOP: C0030RSL BASE: 2340B		TOP: C0030RSL BASE: 0800B
	30" SQUARE TOP (with Hole)	TOP: C3030SSLWH BASE: 2334B			TOP: C3030SSLWH BASE: 2340B		
	30" SQUARE TOP (no Hole)	TOP: C3030SSL BASE: 2334B		TOP: C3030SSL BASE: 0834B	TOP: C3030SSL BASE: 2340B		TOP: C3030SSL BASE: 0800B
	30" x 48" RECTANGLE TOP (no Hole)	TOP: C3048XSL BASE: 2334B (x2)		TOP: C3048XSL BASE: 0834B (x2)	TOP: C3048XSL BASE: 2340B (x2)		TOP: C3048XSL BASE: 0800B (x2)
	36" ROUND TOP (with Hole)	TOP: C0036RSL BASE: 2334B			TOP: C0036RSL BASE: 2340B		
	36" ROUND TOP (no Hole)	TOP: C0036RSLNU BASE: 2334B		TOP: C0036RSLNU BASE: 0834B	TOP: C0036RSLNU BASE: 2340B		TOP: C0036RSLNU BASE: 0800B
	36" SQUARE TOP (with Hole)	TOP: C3636SSL BASE: 2334B			TOP: C3636SSL BASE: 2340B		
	36" SQUARE TOP (no Hole)	TOP: C3636SSLNU BASE: 2334B		TOP: C3636SSLNU BASE: 0834B	TOP: C3636SSLNU BASE: 2340B		TOP: C3636SSLNU BASE: 0800B
	42" ROUND TOP (with Hole)		TOP: C0042RSL BASE: 3334B			TOP: C0042RSL BASE: 3340B	
	42" ROUND TOP (no Hole)		TOP: C0042RSLNU BASE: 3334B			TOP: C0042RSLNU BASE: 3340B	
	42" SQUARE TOP (with Hole)		TOP: C4242SSL BASE: 3334B			TOP: C4242SSL BASE: 3340B	
	42" SQUARE TOP (no Hole)		TOP: C4242SSLNU BASE: 3334B			TOP: C4242SSLNU BASE: 3340B	
	48" ROUND TOP (with Hole)		TOP: C0048RSL BASE: 3334B			TOP: C0048RSL BASE: 3340B	
	48" ROUND TOP (no Hole)		TOP: C0048RSLNU BASE: 3334B			TOP: C0048RSLNU BASE: 3340B	
+	UMBRELLA BASE PLATE (Zinc-plated, Solid-steel)	23UMBP (Required with Umbrella)	33UMBP (Required with Umbrella)	N/A	23UMBP (Required with Umbrella)	33UMBP (Required with Umbrella)	N/A

SLATE FIRE TABLES NATURAL SERIES

Rustic yet elegant, Homecrest's handcrafted Slate fire tables are a refreshing addition to any outdoor space. Featuring authentic patterns and subtle textures, these smooth-surface fire tables are cast from natural slate and are available in a variety of colors. Our Slate fire tables are as beautiful as they are durable. Homecrest fire tables offer a powerful burner (up to 65,000 BTUs) and come standard with your choice of fire jewelry, as well as a secure key and black 3/4" aluminum fire burner riser.


AVAILABLE TOP COLORS













INDIVIDUALLY Note: Each top is individually handcrafted and will vary in color. Colors are representations, refer to an actual sample. For table options, including occasional, dining, café, balcony, and bar options, check out pages 116-119.



PRODUCT FEATURE

Every Homecrest fire table features easy propane access, a removable key valve for flame control, and a standard burner riser to keep the table surface cool. We also offer glass guards, which are







FIRE PITS | AURORA BASE & ACCESSORIES Features a 3" natural edge profile.

Note: Each fire table comes standard with a 12" x 24" rectangular or 20" round 65,000 BTU stainless steel black powder-coated burner, external key valve, match-light ignition, 20 lbs of fire jewelry (select one or two colors), and a black 3/4" fire burner riser. The burner is available as either Liquid Propane (XXX-JLP) or Natural Gas (XXX-JNG)—if one is not selected, the burner will default to the Liquid Propane option.



42" COFFEE 8942SLSL (-JLP or -JNG) Aurora Base - H: 19" Use fire table cover 005106



42" CHAT 8942SCSL (-JLP or -JNG) Aurora Base - H: 24.5" Use fire table cover 005106



32" x 52" COFFEE 893252XLSL (-JLP or -JNG) Aurora Base - H: 19" Use fire table cover 006139



36" x 60" COFFEE 893660XLSL (-JLP or -JNG) Aurora Base - H: 19" Use fire table cover 006138



32" x 52" CHAT 893252XCSL (-JLP or -JNG) Aurora Base - H: 24.5" Use fire table cover 006139



36" x 60" CHAT 893660XCSL (-JLP or -JNG) Aurora Base - H: 24.5" Use fire table cover 006138



22" BURNER COVER Smooth aluminum



14" x 26.25" BURNER COVER Smooth aluminum



22" LAZY SUSAN H: 1.125" Smooth aluminum



22.5" GLASS GUARD 005561 H: 6.75" Use in windy conditions



15.5" x 28.5" GLASS GUARD 006086 H: 5.8" Use in windy conditions



HORIZONTAL LP TANK 005269 - 20 lbs Use with all 19" height fire pits, sold separately

FIRE PITS | NOVA BASE & ACCESSORIES Features a 1.5" natural edge profile.

Note: Each fire table comes standard with a 12" round 30,000 BTU stainless steel black powder-coated burner, external key valve, match-light ignition, natural gas orifice, 10 lbs of fire jewelry (select one color), and a black 3/4" fire burner riser.



30" CHAT 3430CSL Nova Base - H: 24.5'



3436CSL Nova Base - H: 24.5"



12.25" BURNER COVER 91007 Smooth aluminum



14.5" GLASS GUARD 006840

H· 6"

Use in windy conditions

FIRE PITS & FIRE TABLES | VALERO BASE & ACCESSORIES Features a 1.5" natural edge profile.

Note: Each fire table comes standard with a 20" round 65,000 BTU stainless steel black powder-coated burner, external key valve, match-light ignition, 20 lbs of fire jewelry (select one or two colors), and a black 3/4" fire burner riser. The burner is available as either Liquid Propane (XXX-JLP) or Natural Gas (XXX-JNG)—if one is not selected, the burner will default to the Liquid Propane option. Duo-Tone option is available (select a frame color and a side panel color).



42" COFFEE 4642LSL (-JLP or -JNG) Valero Base - H: 19" Use fire table cover 005369



48" COFFFF 4648LSL (-JLP or -JNG) Valero Base - H: 19" Use fire table cover 005108



4642CSL (-ILP or -ING) Valero Base - H: 24.5" Use fire table cover 005369



48" CHAT 4648CSL (-JLP or -JNG) Valero Base - H: 24.5" Use fire table cover 005108



42" DINING 4642DSL (-JLP or -JNG) Valero Base - H: 27.5" Use fire table cover 005369



48" DINING 4648DSL (-JLP or -JNG) Valero Base - H: 27.5" Use fire table cover 005108



42" BALCONY 4642BSL (-JLP or -JNG) Valero Base - H: 34.5" Use fire table cover 005369



48" BALCONY 4648BSL (-JLP or -JNG) Valero Base - H: 34.5"



22" BURNER COVER 91004 Smooth aluminum



22" LAZY SUSAN 91003 H: 1.125' Smooth aluminum



005561 H: 6.75" Use in windy conditions



HORIZONTAL LP TANK 005269 - 20 lbs Use with all 19" height fire pits, sold separately

FIRE JEWELRY

Note: When ordering fire jewelry individually (without a fire table), use the six-digit model number. When ordering with a fire table, use the two-digit color code number that is next to the color name.



13 - CRYSTAL ICE 006117



20 - PLATINUM 16 - COPPER 006124 - Reflective 006120 - Reflective



14 - BRONZE

006118 - Reflective



19 - MIDNIGHT BLACK 006123 - Reflective



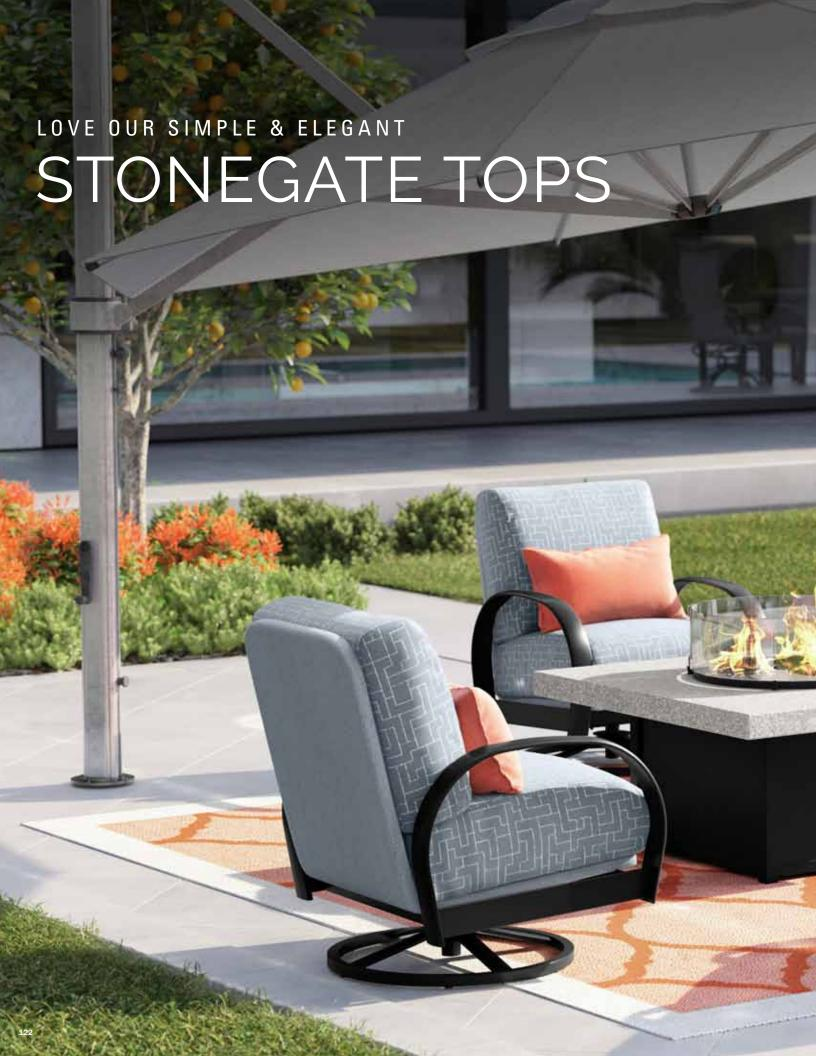
15 - GUNMETAL 006119 - Reflective



006121 - Reflective

18 - CARIBBEAN BLUE

006122 - Reflective





STONEGATE TABLES NATURAL SERIES

Featuring the dramatic beauty of natural rock, our Stonegate tops combine natural elements with modern finishes for style and durability. Stonegate is designed to withstand the elements and is available in many shapes and heights. Its clean simplicity and straight-edge finish gives Stonegate an on-trend appearance and allows it to adapt to a wide range of design applications, whether residential or commercial.



INDIVIDUALLY Note: Each top is individually handcrafted and will vary in color. Colors are representations, refer to an actual sample. Homecrest Stonegate tables and table tops with an umbrella hole come with a coordinating resin plug. For fire table options, including coffee, chat, dining, and balcony options, check out pages 128 and 129.



AVAILABLE TOP COLORS







71 - PEBBLE

74 - BOULDER

72 - MIDNIGHT

STONEGATE | COMPLETE TABLES | OCCASIONAL

Note: The complete table units below only require one model number when ordering. Height listed is the complete table height and can vary up to 1/4". Table tops feature a 2" straight edge profile.









Aluminum Base

теати	ire a 2" straignt eage profile.	H: 15.5"	H: 19.5"	H: 16.5"	H: 21.5"
•	24" ROUND (no Hole)	TOP & BASE: 3724RSG	TOP & BASE: 3723RSG		
	37.5" x 24" TRAPEZOID (no Hole)			TOP & BASE: 1310016SG	TOP & BASE: 1310020SG

STONEGATE | TOP + TABLE BASE COMBINATIONS | OCCASIONAL

Note: Use BOTH top and base model numbers when ordering. Height listed is the complete table height and can vary up to 1/4". Table tops feature a 2" straight edge profile.













Side Aluminum Base

Aluminum Base

End Aluminum Base

Adjustable Aluminum Base

Coffee Aluminum Base

Coffee Aluminum Base

	H: 15.5"	H: 15.75"	H: 21"	H: 18.25" - 30.75"	H: 16"	H: 20.75"
24" SQUARE TOP (no Hole)	TOP: C2424SSG BASE: 1122B	TOP: C2424SSG BASE: 5724B	TOP: C2424SSG BASE: 5723B			
24" x 30" RECTANGLE TOP (no Hole)	TOP: C2430XSG BASE: 1122B	TOP: C2430XSG BASE: 5724B	TOP: C2430XSG BASE: 5723B			
26" x 44" RECTANGLE TOP (no Hole)					TOP: C2644XSG BASE: 5744B	TOP: C2644XSG BASE: 5743B
30" ROUND TOP (no Hole)				TOP: C0030RSG BASE: 1330B		
30" SQUARE TOP (no Hole)		TOP: C3030SSG BASE: 5724B	TOP: C3030SSG BASE: 5723B			
30" x 48" RECTANGLE TOP (no Hole)					TOP: C3048XSG BASE: 5744B	TOP: C3048XSG BASE: 5743B

STONEGATE | COMPLETE TABLES | DINING & CAFÉ

Note: The complete table units below only require one model number when ordering. Height listed is the complete table height and can vary up to 1/4". Table tops













Dining/Café* Aluminum Base

Dining/Café* Aluminum Base

Dining Aluminum Base

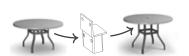
Dining/Café* Aluminum Base Aluminum Base

Aluminum Base

feature	e a 2" straight edge profile.	H: 27.25"	H: 27.25"	H: 27.75"	H: 27.25"	H: 30.25"	H: 30.25"
•	42" ROUND (with Hole)	TOP & BASE: 3742RDSG					
	42" ROUND (no Hole)	TOP & BASE: 3742RDSGNU					
	42" SQUARE (with Hole)		TOP & BASE: 3742SDSG	TOP & BASE: 2542SDSG		TOP & BASE: 2542SFSG	
	42" SQUARE (no Hole)		TOP & BASE: 3742SDSGNU	TOP & BASE: 2542SDSGNU		TOP & BASE: 2542SFSGNU	
	42" x 62" RECTANGLE (with Hole)			TOP & BASE: 254262DSG	TOP & BASE: 374262DSG		TOP & BASE: 254262FSG
	42" x 84" RECTANGLE (with Hole)			TOP & BASE: 254284DSG	TOP & BASE: 374284DSG		TOP & BASE: 254284FSG
•	54" ROUND (with Hole)	TOP & BASE: 3754RDSG					
+	*LIFT KIT (Convert Dining to Café Height)	KIT175 (Adds 1.75" in Height)	KIT175 (Adds 1.75" in Height)	N/A	KIT175 (Adds 1.75" in Height)	N/A	N/A

NEED TO CHANGE YOUR DINING TABLE TO A CAFÉ HEIGHT?

The Natural Series 37XX dining table base (27.5" in height) is designed to easily convert to a café table base (29.25" in height) by adding a Lift Kit (KIT175). Simply attach the hardware to the base frame for an additional 1.75" in height. The Lift Kit can be removed to convert the café table base back to a dining table base. Lift Kits are available in all finishes.



STONEGATE TABLES NATURAL SERIES

AVAILABLE TOP COLORS







71 - PEBBLE

74 - BOULDER

72 - MIDNIGHT

2" STRAIGHT EDGE PROFILE SHOWN IN MIDNIGHT

*These bases feature adjustable floor glides for leveling.

STONEGATE | TOP + TABLE BASE COMBINATIONS | DINING & CAFÉ

Note: Use BOTH top and base model numbers when ordering. Height listed vary up to 1/4". Table tops feature a 2"











is the complete table height and can

	t edge profile.	Aluminum Base* H: 27.5"	Aluminum Base* H: 27.5"	Aluminum Base* H: 29.25"	Aluminum Base* H: 29.25"	Steel/Aluminum Base H: 29.75"	Aluminum Base H: 30"
	24" SQUARE TOP (with Hole)	TOP: C2424SSGWH BASE: 23275B		TOP: C2424SSGWH BASE: 2330B			
	24" SQUARE TOP (no Hole)	TOP: C2424SSG BASE: 23275B		TOP: C2424SSG BASE: 2330B		TOP: C2424SSG BASE: 1800B	
	24" x 30" RECTANGLE TOP (with Hole)	TOP: C2430XSGWH BASE: 23275B		TOP: C2430XSGWH BASE: 2330B			
	24" x 30" RECTANGLE TOP (no Hole)	TOP: C2430XSG BASE: 23275B		TOP: C2430XSG BASE: 2330B		TOP: C2430XSG BASE: 1800B	
	24" x 36" RECTANGLE TOP (with Hole)	TOP: C2436XSGWH BASE: 23275B		TOP: C2436XSGWH BASE: 2330B			
	24" x 36" RECTANGLE TOP (no Hole)	TOP: C2436XSG BASE: 23275B		TOP: C2436XSG BASE: 2330B		TOP: C2436XSG BASE: 1800B	
•	30" ROUND TOP (with Hole)	TOP: C0030RSGWH BASE: 23275B		TOP: C0030RSGWH BASE: 2330B			
	30" ROUND TOP (no Hole)	TOP: C0030RSG BASE: 23275B		TOP: C0030RSG BASE: 2330B		TOP: C0030RSG BASE: 1800B	
	30" SQUARE TOP (with Hole)	TOP: C3030SSGWH BASE: 23275B		TOP: C3030SSGWH BASE: 2330B			
	30" SQUARE TOP (no Hole)	TOP: C3030SSG BASE: 23275B		TOP: C3030SSG BASE: 2330B		TOP: C3030SSG BASE: 1800B	
	30" x 48" RECTANGLE TOP (no Hole)	TOP: C3048XSG BASE: 23275B (x2)		TOP: C3048XSG BASE: 2330B (x2)		TOP: C3048XSG BASE: 1800B (x2)	TOP: C3048XSG BASE: 18ADAB
•	36" ROUND TOP (with Hole)	TOP: C0036RSG BASE: 23275B		TOP: C0036RSG BASE: 2330B			
•	36" ROUND TOP (no Hole)	TOP: C0036RSGNU BASE: 23275B		TOP: C0036RSGNU BASE: 2330B		TOP: C0036RSGNU BASE: 1800B	
	36" SQUARE TOP (with Hole)	TOP: C3636SSG BASE: 23275B		TOP: C3636SSG BASE: 2330B			TOP: C3636SSG BASE: 18ADAB
	36" SQUARE TOP (no Hole)	TOP: C3636SSGNU BASE: 23275B		TOP: C3636SSGNU BASE: 2330B		TOP: C3636SSGNU BASE: 1800B	TOP: C3636SSGNU BASE: 18ADAB
	42" ROUND TOP (with Hole)		TOP: C0042RSG BASE: 33275B		TOP: C0042RSG BASE: 3330B		
	42" ROUND TOP (no Hole)		TOP: C0042RSGNU BASE: 33275B		TOP: C0042RSGNU BASE: 3330B		
	42" SQUARE TOP (with Hole)		TOP: C4242SSG BASE: 33275B		TOP: C4242SSG BASE: 3330B		
	42" SQUARE TOP (no Hole)		TOP: C4242SSGNU BASE: 33275B		TOP: C4242SSGNU BASE: 3330B		
+	UMBRELLA BASE PLATE (Zinc-plated, Solid-steel)	23UMBP (Required with Umbrella)	33UMBP (Required with Umbrella)	23UMBP (Required with Umbrella)	33UMBP (Required with Umbrella)	N/A	N/A

UMBRELLA BASE PLATE

An umbrella base plate is required when using 23XXX and 33XXX table bases with an umbrella. This zinc-plated, solid-steel umbrella base is available in all frame finishes and attaches to the table base. It can also be used to add weight to any 23XXX and 33XXX table base. To view, refer to page 81.



18" UMBRELLA BASE PLATE 23UMBP

Use with base 23275B, 2330B, 2334B, & 2340B



24" UMBRELLA BASE PLATE

33UMBP Use with base 33275B, 3330B, 3334B, & 3340B



STONEGATE | COMPLETE TABLES | BALCONY & BAR

Note: The complete table units below only require one model number when ordering.













feature	a 2" straight edge profile.	Aluminum Base H: 34.25"	Aluminum Base H: 40"	Aluminum Base H: 40"				
and car	n vary up to 1/4". Table tops					,		
_	isted is the complete table neight	Balconv	Balcony	Balconv	Balconv	Balconv	Bar	Bar

e a 2" straight edge profile.	Aluminum Base H: 34.25"	Aluminum Base H: 40"	Aluminum Base H: 40"				
42" ROUND (with Hole)	TOP & BASE: 3742RBSG						
42" ROUND (no Hole)	TOP & BASE: 3742RBSGNU						
42" SQUARE (with Hole)		TOP & BASE: 3742SBSG	TOP & BASE: 2542SBSG		TOP & BASE: 374262BSL	TOP & BASE: 2542SBRSG	
42" SQUARE (no Hole)		TOP & BASE: 3742SBSGNU	TOP & BASE: 2542SBSGNU			TOP & BASE: 2542SBRSGNU	
42" x 62" RECTANGLE (with Hole)				TOP & BASE: 254262BSG	TOP & BASE: 374262BSG		TOP & BASE: 254262BRSG
42" x 84" RECTANGLE (with Hole)				TOP & BASE: 254284BSG	TOP & BASE: 374284BSG		TOP & BASE: 254282BRSG
54" ROUND (with Hole)	TOP & BASE: 3754RBSG						

STONEGATE | TOP + TABLE BASE COMBINATIONS | BALCONY & BAR

*These bases feature adjustable floor glides for leveling.

Note: Use BOTH top and base model numbers when ordering. Height listed













is the complete table height and can

	to 1/4". Table tops feature a 2" t edge profile.	Balcony Aluminum Base* H: 33.25"	Balcony Aluminum Base* H: 33.25"	Balcony Steel/Aluminum Base H: 33.75"	Bar Aluminum Base* H: 39.25"	Bar Aluminum Base* H: 39.25"	Bar Steel/Aluminum Base H: 39.75"
	24" SQUARE TOP (with Hole)	TOP: C2424SSGWH BASE: 2334B			TOP: C2424SSGWH BASE: 2340B		
	24" SQUARE TOP (no Hole)	TOP: C2424SSG BASE: 2334B		TOP: C2424SSG BASE: 0834B	TOP: C2424SSG BASE: 2340B		TOP: C2424SSG BASE: 0800B
	24" x 30" RECTANGLE TOP (with Hole)	TOP: C2430XSGWH BASE: 2334B			TOP: C2430XSGWH BASE: 2340B		
	24" x 30" RECTANGLE TOP (no Hole)	TOP: C2430XSG BASE: 2334B		TOP: C2430XSG BASE: 0834B	TOP: C2430XSG BASE: 2340B		TOP: C2430XSG BASE: 0800B
	24" x 36" RECTANGLE TOP (with Hole)	TOP: C2436XSGWH BASE: 2334B			TOP: C2436XSGWH BASE: 2340B		
	24" x 36" RECTANGLE TOP (no Hole)	TOP: C2436XSG BASE: 2334B		TOP: C2436XSG BASE: 0834B	TOP: C2436XSG BASE: 2340B		TOP: C2436XSG BASE: 0800B
	30" ROUND TOP (with Hole)	TOP: C0030RSGWH BASE: 2334B			TOP: C0030RSGWH BASE: 2340B		
•	30" ROUND TOP (no Hole)	TOP: C0030RSG BASE: 2334B		TOP: C0030RSG BASE: 0834B	TOP: C0030RSG BASE: 2340B		TOP: C0030RSG BASE: 0800B
	30" SQUARE TOP (with Hole)	TOP: C3030SSGWH BASE: 2334B			TOP: C3030SSGWH BASE: 2340B		
	30" SQUARE TOP (no Hole)	TOP: C3030SSG BASE: 2334B		TOP: C3030SSG BASE: 0834B	TOP: C3030SSG BASE: 2340B		TOP: C3030SSG BASE: 0800B
	30" x 48" RECTANGLE TOP (no Hole)	TOP: C3048XSG BASE: 2334B (x2)		TOP: C3048XSG BASE: 0834B (x2)	TOP: C3048XSG BASE: 2340B (x2)		TOP: C3048XSG BASE: 0800B (x2)
	36" ROUND TOP (with Hole)	TOP: C0036RSG BASE: 2334B			TOP: C0036RSG BASE: 2340B		
	36" ROUND TOP (no Hole)	TOP: C0036RSGNU BASE: 2334B		TOP: C0036RSGNU BASE: 0834B	TOP: C0036RSGNU BASE: 2340B		TOP: C0036RSGNU BASE: 0800B
	36" SQUARE TOP (with Hole)	TOP: C3636SSG BASE: 2334B			TOP: C3636SSG BASE: 2340B		
	36" SQUARE TOP (no Hole)	TOP: C3636SSGNU BASE: 2334B		TOP: C3636SSGNU BASE: 0834B	TOP: C3636SSGNU BASE: 2340B		TOP: C3636SSGNU BASE: 0800B
•	42" ROUND TOP (with Hole)		TOP: C0042RSG BASE: 3334B			TOP: C0042RSG BASE: 3340B	
	42" ROUND TOP (no Hole)		TOP: C0042RSGNU BASE: 3334B			TOP: C0042RSGNU BASE: 3340B	
	42" SQUARE TOP (with Hole)		TOP: C4242SSG BASE: 3334B			TOP: C4242SSG BASE: 3340B	
	42" SQUARE TOP (no Hole)		TOP: C4242SSGNU BASE: 3334B			TOP: C4242SSGNU BASE: 3340B	
+	UMBRELLA BASE PLATE (Zinc-plated, Solid-steel)	23UMBP (Required with Umbrella)	33UMBP (Required with Umbrella)	N/A	23UMBP (Required with Umbrella)	33UMBP (Required with Umbrella)	N/A

STONEGATE FIRE TABLES NATURAL SERIES

Stonegate fire tables feature the dramatic beauty of natural rock and a clean, straight-edge finish to create a versatile design. Combining traditional elements with modern finishes, Stonegate is made for style and durability. Personalized with Homecrest's range of accessories, these fire tables are on-trend yet timeless and perfect for both residential and commercial applications. Homecrest fire tables offer a powerful burner (up to 65,000 BTUs) and come standard with your choice of fire jewelry, as well as a secure key and black 3/4" aluminum fire burner riser.

> Round fire tables

feature a

2" edge.

Rectangular

and square

fire tables feature a 3' edge.

AVAILABLE TOP COLORS



71 - PEBBLE










INDIVIDUALLY Note: Each top is individually handcrafted and will vary in color. Colors are representations, refer to an actual sample. For table options, including occasional, dining, café, balcony, and bar options, check out pages 124-127.



PRODUCT FEATURE

Every Homecrest fire table features easy propane access, a removable key valve for flame control, and a standard burner riser to keep the table surface cool. We also offer glass guards, which are recommended for use in windy conditions to contain the flame.







FIRE PITS | AURORA BASE & ACCESSORIES Features a 3" straight edge profile.

Note: Each fire table comes standard with a 12" x 24" rectangular or 20" round 65,000 BTU stainless steel black powder-coated burner, external key valve, match-light ignition, 20 lbs of fire jewelry (select one or two colors), and a black 3/4" fire burner riser. The burner is available as either Liquid Propane (XXX-JLP) or Natural Gas (XXX-JNG)—if one is not selected, the burner will default to the Liquid Propage option.



42" COFFEE 8942SLSG (-JLP or -JNG) Aurora Base - H: 19' Use fire table cover 005106



42" CHAT 8942SCSG (-JLP or -JNG) Aurora Base - H: 24.5' Use fire table cover 005106



32" x 52" COFFEE 893252XLSG (-JLP or -JNG) Aurora Base - H: 19" Use fire table cover 006139



36" x 60" COFFEE 893660XLSG (-JLP or -JNG) Aurora Base - H: 19" Use fire table cover 006138



32" x 52" CHAT 893252XCSG (-JLP or -JNG) Aurora Base - H: 24.5" Use fire table cover 006139



36" x 60" CHAT 893660XCSG (-JLP or -JNG) Aurora Base - H: 24.5" Use fire table cover 006138



22" BURNER COVER Smooth aluminum



14" x 26.25" BURNER COVER Smooth aluminum



22" LAZY SUSAN H: 1.125' Smooth aluminum



24" LAZY SUSAN H: 1.5" Stonegate Boulder, Midnight, & Pebble



22.5" GLASS GUARD 005561 H: 6.75" Use in windy conditions



15.5" x 28.5" GLASS GUARD 006086 H: 5.8" Use in windy conditions



HORIZONTAL LP TANK 005269 - 20 lbs Use with all 19" height fire pits, sold separately

FIRE PITS | NOVA BASE & ACCESSORIES Features a 2" straight edge profile.

Note: Each fire table comes standard with a 12" round 30,000 BTU stainless steel black powder-coated burner, external key valve, match-light ignition, natural gas orifice, 10 lbs of fire jewelry (select one color), and a black 3/4" fire burner riser.



3430CSG Nova Base - H: 24.5'



3436CSG Nova Base - H: 24.5'



12.25" BURNER COVER 91007 Smooth aluminum



14.5" GLASS GUARD 006840

H: 6"

Use in windy conditions

FIRE PITS & FIRE TABLES | VALERO BASE & ACCESSORIES Features a 2" straight edge profile.

Note: Each fire table comes standard with a 20" round 65,000 BTU stainless steel black powder-coated burner, external key valve, match-light ignition, 20 lbs of fire jewelry (select one or two colors), and a black 3/4" fire burner riser. The burner is available as either Liquid Propane (XXX-JLP) or Natural Gas (XXX-JNG)—if one is not selected, the burner will default to the Liquid Propane option. Duo-Tone option is available (select a frame color and a side panel color).



42" COFFFF 4642LSG (-JLP or -JNG) Valero Base - H: 19" Use fire table cover 005369



54" COFFFF 4654LSG (-JLP or -JNG) Valero Base - H: 19" Use fire table cover 005108



42" CHAT 4642CSG (-JLP or -JNG) Valero Base - H: 24.5" Use fire table cover 005369



54" CHAT 4654CSG (-JLP or -JNG) Valero Base - H: 24.5" Use fire table cover 005108



42" DINING 4642DSG (-JLP or -JNG) Valero Base - H: 27.5" Use fire table cover 005369



54" DINING 4654DSG (-JLP or -JNG) Valero Base - H: 27.5" Use fire table cover 005108



42" BALCONY 4642BSG (-JLP or -JNG) Valero Base - H: 34.5" Use fire table cover 005369



54" BALCONY 4654BSG (-JLP or -JNG) Valero Base - H: 34.5" Use fire table cover 005108



22" BURNER COVER 91004 Smooth aluminum



22" LAZY SUSAN 91003 H: 1.125' Smooth aluminum



24" LAZY SUSAN 91005 H: 1.5"

Stonegate Boulder,

Midnight, & Pebble



H: 6.75' Use in windy conditions



HORIZONTAL LP TANK 005269 - 20 lbs Use with all 19 height fire pits, sold separately

FIRE JEWELRY

Note: When ordering fire jewelry individually (without a fire table), use the six-digit model number. When ordering with a fire table, use the two-digit color code number that is next to the color name.



13 - CRYSTAL ICE 006117




006124 - Reflective

20 - PLATINUM 16 - COPPER

006120 - Reflective



006118 - Reflective





006123 - Reflective

19 - MIDNIGHT BLACK 15 - GUNMETAL




006119 - Reflective

17 - SAPPHIRE

006121 - Reflective

18 - CARIBBEAN BLUE 006122 - Reflective





TIMBER NATURAL SERIES

Cast from beautiful reclaimed wood tables, our popular Timber collection is on-trend and timeless. Using the same technology we use in all Natural Series tops, we are able to achieve a look that is marvelously realistic while retaining the outstanding outdoor performance characteristics you expect from Homecrest. Timber is available in a variety of authentic colors that coordinate with your outdoor space.



INDIVIDUALLY Note: Each top is individually handcrafted and will vary in color. Colors are representations, refer to an actual sample. Homecrest Timber tables and table tops with an umbrella hole come with a coordinating resin plug. For fire table options, including coffee, chat, dining, and balcony options, check out pages 136 and 137.



AVAILABLE TOP COLORS







21 - DRIFT



73 - DUNE

20 - SEQUOIA

70 - CHAR

TIMBER | COMPLETE TABLES | OCCASIONAL

Note: The complete table units below only require one model number when ordering. Height listed is the complete table height and can vary up to 1/4". Table tops feature a 1.75" straight edge profile.



Aluminum Base H: 21.25"

42" ROUND	TOP & BASE:
(no Hole)	3742RCTMNU
54" ROUND	TOP & BASE:
(no Hole)	3754RCTMNU

TIMBER | TOP + TABLE BASE COMBINATIONS | OCCASIONAL

Note: Use BOTH top and base model numbers when ordering. Height listed is the complete table height and can vary

















1.75" STRAIGHT EDGE PROFILE

SHOWN IN SEQUOIA

up to 1/4". Table tops feature a 1.75" straight edge profile.

Side Aluminum Base

Side Aluminum Base

Aluminum Base

Aluminum Base

Adjustable Aluminum Base

Aluminum Base

Coffee Aluminum Base

Aluminum Base

	H: 15.5"	H: 15.75"	H: 21"	H: 20.75"	H: 18.25" - 30.75"	H: 16"	H: 20.75"	H: 16"
24" SQUARE TOP (no Hole)	TOP: C2424STM BASE: 1122B	TOP: C2424STM BASE: 5724B	TOP: C2424STM BASE: 5723B	TOP: C2424STM BASE: 3524SB				
26" x 44" RECTANGLE TOP (no Hole)						TOP: C2644XTM BASE: 5744B	TOP: C2644XTM BASE: 5743B	TOP: C2644XTM BASE: 352644B
30" ROUND TOP (no Hole)					TOP: C0030RTM BASE: 1330B			
30" SQUARE TOP (no Hole)		TOP: C3030STM BASE: 5724B	TOP: C3030STM BASE: 5723B	TOP: C3030STM BASE: 3524SB				

TIMBER | COMPLETE TABLES | DINING & CAFÉ

Note: The complete table units below only require one model number when ordering. Height listed is the complete table height











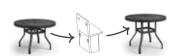




	n vary up to 1/4". Table tops e a 1.75" straight edge profile.	Dining/Café* Aluminum Base H: 27.25"	Dining Aluminum Base H: 27.25"	Dining Aluminum Base H: 27.75"	Dining Aluminum Base H: 27.25"	Dining Aluminum Base H: 27.5"	Café Aluminum Base H: 30.25"	Café Aluminum Base H: 30.25"
	42" ROUND (with Hole)	TOP & BASE: 3742RDTM						
•	42" ROUND (no Hole)	TOP & BASE: 3742RDTMNU						
	48" SQUARE (with Hole)		TOP & BASE: 2548SDTM	TOP & BASE: 3548SD			TOP & BASE: 2548SFTM	
	48" SQUARE (no Hole)		TOP & BASE: 2548SDTMNU	TOP & BASE: 3548SDNU			TOP & BASE: 2548SFTMNU	
•	54" ROUND (with Hole)	TOP & BASE: 3754RDTM						
•	54" ROUND (no Hole)	TOP & BASE: 3754RDTMNU						
	42" x 62" RECTANGLE (with Hole)				TOP & BASE: 254262DTM	TOP & BASE: 354262D		TOP & BASE: 254262FTM
	42" x 62" RECTANGLE (no Hole)				TOP & BASE: 254262DTMNU	TOP & BASE: 354262DNU		TOP & BASE: 254262FTMNU
	42" x 84" RECTANGLE (with Hole)				TOP & BASE: 254284DTM	TOP & BASE: 354284D		TOP & BASE: 254284FTM
	42" x 84" RECTANGLE (no Hole)				TOP & BASE: 254284DTMNU	TOP & BASE: 354284DNU		TOP & BASE: 254284FTMNU
+	*LIFT KIT (Convert Dining to Café Height)	KIT175 (Adds 1.75" in Height)	N/A	N/A	N/A	N/A	N/A	N/A

NEED TO CHANGE YOUR DINING TABLE TO A CAFÉ HEIGHT?

The Natural Series 37XX dining table base (27.5" in height) is designed to easily convert to a café table base (29.25" in height) by adding a Lift Kit (KIT175). Simply attach the hardware to the base frame for an additional 1.75" in height. The Lift Kit can be removed to convert the café table base back to a dining table base. Lift Kits are available in all finishes.



TIMBER NATURAL SERIES

AVAILABLE TOP COLORS







21 - DRIFT



73 - DUNE

20 - SEQUOIA

70 - CHAR



TIMBER | TOP + TABLE BASE COMBINATIONS | DINING & CAFÉ

Note: Use BOTH top and base model numbers when ordering. Height listed is the complete table height and can vary





*These bases feature adjustable floor glides for leveling.

	/4". Table tops feature a 1.75" t edge profile.	Aluminum Base* H: 27.5"	Aluminum Base* H: 27.5"	Aluminum Base* H: 29.25"	Aluminum Base* H: 29.25"	Steel/Aluminum Base H: 29.75"	Aluminum Base H: 30"
	24" SQUARE TOP (with Hole)	TOP: C2424STMWH BASE: 23275B		TOP: C2424STMWH BASE: 2330B			
	24" SQUARE TOP (no Hole)	TOP: C2424STM BASE: 23275B		TOP: C2424STM BASE: 2330B		TOP: C2424STM BASE: 1800B	
	30" ROUND TOP (with Hole)	TOP: C0030RTMWH BASE: 23275B		TOP: C0030RTMWH BASE: 2330B			
	30" ROUND TOP (no Hole)	TOP: C0030RTM BASE: 23275B		TOP: C0030RTM BASE: 2330B		TOP: C0030RTM BASE: 1800B	
	30" SQUARE TOP (with Hole)	TOP: C3030STMWH BASE: 23275B		TOP: C3030STMWH BASE: 2330B			
	30" SQUARE TOP (no Hole)	TOP: C3030STM BASE: 23275B		TOP: C3030STM BASE: 2330B		TOP: C3030STM BASE: 1800B	
•	36" ROUND TOP (with Hole)	TOP: C0036RTM BASE: 23275B		TOP: C0036RTM BASE: 2330B			
	36" ROUND TOP (no Hole)	TOP: C0036RTMNU BASE: 23275B		TOP: C0036RTMNU BASE: 2330B		TOP: C0036RTMNU BASE: 1800B	
	36" SQUARE TOP (with Hole)	TOP: C3636STM BASE: 23275B		TOP: C3636STM BASE: 2330B			TOP: C3636STM BASE: 18ADAB
	36" SQUARE TOP (no Hole)	TOP: C3636STMNU BASE: 23275B		TOP: C3636STMNU BASE: 2330B		TOP: C3636STMNU BASE: 1800B	TOP: C3636STMNU BASE: 18ADAB
•	42" ROUND TOP (with Hole)		TOP: C0042RTM BASE: 33275B		TOP: C0042RTM BASE: 3330B		
	42" ROUND TOP (no Hole)		TOP: C0042RTMNU BASE: 33275B		TOP: C0042RTMNU BASE: 3330B		
	42" SQUARE TOP (with Hole)		TOP: C4242STM BASE: 33275B		TOP: C4242STM BASE: 3330B		
	42" SQUARE TOP (no Hole)		TOP: C4242STMNU BASE: 33275B		TOP: C4242STMNU BASE: 3330B		
+	UMBRELLA BASE PLATE (Zinc-plated, Solid-steel)	23UMBP (Required with Umbrella)	33UMBP (Required with Umbrella)	23UMBP (Required with Umbrella)	33UMBP (Required with Umbrella)	N/A	N/A



TIMBER | COMPLETE TABLES | BALCONY & BAR

Note: The complete table units below only require one model number when ordering. Height listed is the complete table height and can vary up to 1/4". Table tops feature a 1.75" straight edge profile.







Aluminum Base Aluminum Base

Balcony Aluminum Base

catare	ta 1.10 Straight eage prome.	H: 34.25"	H: 34.25"	H: 34.25"	H: 40"	H: 40"
	42" ROUND (with Hole)	TOP & BASE: 3742RBTM				
•	42" ROUND (no Hole)	TOP & BASE: 3742RBTMNU				
	48" SQUARE (with Hole)		TOP & BASE: 2548SBTM		TOP & BASE: 2548SBRTM	
	48" SQUARE (no Hole)		TOP & BASE: 2548SBTMNU		TOP & BASE: 2548SBRTMNU	
•	54" ROUND (with Hole)	TOP & BASE: 3754RBTM				
•	54" ROUND (no Hole)	TOP & BASE: 3754RBTMNU				
	42" x 62" RECTANGLE (with Hole)			TOP & BASE: 254262BTM		TOP & BASE: 254262BRTM
	42" x 62" RECTANGLE (no Hole)			TOP & BASE: 254262BTMNU		TOP & BASE: 254262BRTMNU
	42" x 84" RECTANGLE (with Hole)			TOP & BASE: 254284BTM		TOP & BASE: 254284BRTM
	42" x 84" RECTANGLE (no Hole)			TOP & BASE: 254284BTMNU		TOP & BASE: 254284BRTMNU

TIMBER | TOP + TABLE BASE COMBINATIONS | BALCONY & BAR

Note: Use BOTH top and base model













numbers when ordering. Height listed is the complete table height and can vary up to 1/4". Table tops feature a 1.75"

Balcony

straight edge profile.		Aluminum Base* H: 33.25"	Aluminum Base* H: 33.25"	Steel/Aluminum Base H: 33.75"	Aluminum Base* H: 39.25"	Aluminum Base* H: 39.25"	Steel/Aluminum Base H: 39.75"
	24" SQUARE TOP (with Hole)	TOP: C2424STMWH BASE: 2334B			TOP: C2424STMWH BASE: 2340B		
	24" SQUARE TOP (no Hole)	TOP: C2424STM BASE: 2334B		TOP: C2424STM BASE: 0834B	TOP: C2424STM BASE: 2340B		TOP: C2424STM BASE: 0800B
•	30" ROUND TOP (with Hole)	TOP: C0030RTMWH BASE: 2334B			TOP: C0030RTMWH BASE: 2340B		
•	30" ROUND TOP (no Hole)	TOP: C0030RTM BASE: 2334B		TOP: C0030RTM BASE: 0834B	TOP: C0030RTM BASE: 2340B		TOP: C0030RTM BASE: 0800B
	30" SQUARE TOP (with Hole)	TOP: C3030STMWH BASE: 2334B			TOP: C3030STMWH BASE: 2340B		
	30" SQUARE TOP (no Hole)	TOP: C3030STM BASE: 2334B		TOP: C3030STM BASE: 0834B	TOP: C3030STM BASE: 2340B		TOP: C3030STM BASE: 0800B
•	36" ROUND TOP (with Hole)	TOP: C0036RTM BASE: 2334B			TOP: C0036RTM BASE: 2340B		
	36" ROUND TOP (no Hole)	TOP: C0036RTMNU BASE: 2334B		TOP: C0036RTMNU BASE: 0834B	TOP: C0036RTMNU BASE: 2340B		TOP: C0036RTMNU BASE: 0800B
	36" SQUARE TOP (with Hole)	TOP: C3636STM BASE: 2334B			TOP: C3636STM BASE: 2340B		
	36" SQUARE TOP (no Hole)	TOP: C3636STMNU BASE: 2334B		TOP: C3636STMNU BASE: 0834B	TOP: C3636STMNU BASE: 2340B		TOP: C3636STMNU BASE: 0800B
	42" ROUND TOP (with Hole)		TOP: C0042RTM BASE: 3334B			TOP: C0042RTM BASE: 3340B	
	42" ROUND TOP (no Hole)		TOP: C0042RTMNU BASE: 3334B			TOP: C0042RTMNU BASE: 3340B	
	42" SQUARE TOP (with Hole)		TOP: C4242STM BASE: 3334B			TOP: C4242STM BASE: 3340B	
	42" SQUARE TOP (no Hole)		TOP: C4242STMNU BASE: 3334B			TOP: C4242STMNU BASE: 3340B	
+	UMBRELLA BASE PLATE (Zinc-plated, Solid-steel)	23UMBP (Required with Umbrella)	33UMBP (Required with Umbrella)	N/A	23UMBP (Required with Umbrella)	33UMBP (Required with Umbrella)	N/A

UMBRELLA BASE PLATE

An $\underline{\text{umbrella base plate is required}}$ when using 23XXX and 33XXX table bases with an umbrella. This zinc-plated, solid-steel umbrella base is available in all frame finishes and attaches to the table base. It can also be used to add weight to any 23XXX and 33XXX table base. To view, refer to page 81.



18" UMBRELLA BASE PLATE

Use with base 23275B, 2330B, 2334B, & 2340B



24" UMBRELLA BASE PLATE 33UMBP

Base shown with umbrella base plate. Use with base 33275B, 3330B, 3334B, & 3340B

TIMBER FIRE TABLES NATURAL SERIES

Individually handcrafted and cast from beautiful reclaimed wood tables, our Timber fire tables look incredibly realistic. A favorite from coast to coast, our versatile Timber fire tables will be the focal point of your outdoor space. Our Timber tops are made with extremely durable materials, allowing them to withstand even the toughest weather conditions. Homecrest fire tables offer a powerful burner (up to 65,000 BTUs) and come standard with your choice of fire jewelry, as well as a secure key and black 3/4" aluminum fire burner riser.

AVAILABLE TOP COLORS




73 - DUNE











INDIVIDUALLY Note: Each top is individually handcrafted and will vary in color. Colors are representations, refer to an actual HANDCRAFTED sample. For table options, including occasional, dining, café, balcony, and bar options, check out pages 132-135



PRODUCT FEATURE

Every Homecrest fire table features easy propane access, a removable key valve for flame control, and a standard burner riser to keep the table surface cool. We also offer glass guards, which are







3" STRAIGHT EDGE PROFILE SHOWN IN CHAR

FIRE PITS | AURORA BASE & ACCESSORIES Features a 3" straight edge profile.

Note: Each fire table comes standard with a 12" x 24" rectangular or 20" round 65,000 BTU stainless steel black powder-coated burner, external key valve, match-light ignition, 20 lbs of fire jewelry (select one or two colors), and a black 3/4" fire burner riser. The burner is available as either Liquid Propane (XXX-JLP) or Natural Gas (XXX-JNG)—if one is not selected, the burner will default to the Liquid Propane option



42" COFFEE 8942SLTM (-JLP or -JNG) Aurora Base - H: 19" Use fire table cover 005106



42" CHAT 8942SCTM (-JLP or -JNG) Aurora Base - H: 24.5" Use fire table cover 005106



32" x 52" COFFEE 893252XLTM (-JLP or -JNG) Aurora Base - H: 19" Use fire table cover 006139



36" x 60" COFFEE 893660XLTM (-JLP or -JNG) Aurora Base - H: 19" Use fire table cover 006138



32" x 52" CHAT 893252XCTM (-JLP or -JNG) Aurora Base - H: 24.5 Use fire table cover 006139



36" x 60" CHAT 893660XCTM (-JLP or -JNG) Aurora Base - H: 24.5" Use fire table cover 006138



22" BURNER COVER 91004 Smooth aluminum



14" x 26 25" BURNER COVER 91006 Smooth aluminum



22" LAZY SUSAN 91003 H: 1.125



22 5" GLASS GUARD 005561 H: 6.75" Use in windy conditions



15.5" x 28.5" GLASS GUARD 006086 H: 5.8' Use in windy conditions



HORIZONTAL LP TANK 005269 - 20 lbs Use with all 19" height fire pits, sold separately

FIRE PITS | NOVA BASE & ACCESSORIES Features a 1.75" straight edge profile.

Note: Each fire table comes standard with a 12" round 30,000 BTU stainless steel black powder-coated burner, external key valve, match-light ignition, natural gas orifice, 10 lbs of fire jewelry (select one color), and a black 3/4" fire burner riser.



30" CHAT 3430CTM Nova Base - H: 24.5"



3436CTM Nova Base - H: 24.5"



12.25" BURNER COVER 91007 Smooth aluminum



14.5" GLASS GUARD 006840 H: 6"

Use in windy conditions

FIRE PITS & FIRE TABLES | VALERO BASE & ACCESSORIES Features a 1.75" straight edge profile.

Note: Each fire table comes standard with a 20" round 65,000 BTU stainless steel black powder-coated burner, external key valve, match-light ignition, 20 lbs of fire jewelry (select one or two colors), and a black 3/4" fire burner riser. The burner is available as either Liquid Propane (XXX-JLP) or Natural Gas (XXX-JNG)—if one is not selected, the burner will default to the Liquid Propane option. Duo-Tone option is available (select a frame color and a side panel color).



42" COFFEE 4642LTM (-JLP or -JNG) Valero Base - H: 19" Use fire table cover 005369



4654LTM (-JLP or -JNG) Valero Base - H: 19" Use fire table cover 005108



4642CTM (-II P or -ING) Valero Base - H: 24.5" Use fire table cover 005369



4654CTM (-II P or -ING) Valero Base - H: 24.5" Use fire table cover 005108



42" DINING 4642DTM (-JLP or -JNG) Valero Base - H: 27.5" Use fire table cover 005369



54" DINING 4654DTM (-II P or -ING) Valero Base - H: 27.5" Use fire table cover 005108



42" BALCONY 4642BTM (-JLP or -JNG) Valero Base - H: 34.5" Use fire table cover 005369



54" BALCONY 4654BTM (-JLP or -JNG) Valero Base - H: 34.5" Use fire table cover 005108



22" BURNER COVER 91004 Smooth aluminum



22" LAZY SUSAN 91003 H: 1.125" Smooth aluminum



22.5" GLASS GUARD 005561 H: 6.75" Use in windy conditions



HORIZONTAL LP TANK 005269 - 20 lbs Use with all 19" height fire pits, sold separately

FIRE JEWELRY

Note: When ordering fire jewelry individually (without a fire table), use the six-digit model number. When ordering with a fire table, use the two-digit color code number that is next to the color name.



13 - CRYSTAL ICE 006117



006124 - Reflective

16 - COPPER

006120 - Reflective



006118 - Reflective





006123 - Reflective






006119 - Reflective


17 - SAPPHIRE

006121 - Reflective



18 - CARIBBEAN BLUE 006122 - Reflective





EXPERIENCE CHOICE AND STYLE

Decorate your outdoor space like you would indoors with Homecrest Outdoor Essentials. Go beyond a comfortable seating arrangement and add a coordinating market, cantilever, or telescoping umbrella, or choose from our selection of throw pillows to complete your outdoor setting.





OUTDOOR ACCESSORIES

Take customization one step further with Homecrest outdoor accessories. Bring your outdoor space to life with several options to choose from, including lazy susans, glass guards, and fire burner cover options.

LAZY SUSANS

Note: Lazy susans can be purposed as a fire burner cover. Be sure to specify the top or finish color when ordering the metal lazy susan and the color name when ordering the Stonegate lazy susans.



22" ROUND 91003 H: 1.125" Smooth aluminum



91005 - Stonegate Pebble H: 1.5"



91005 - Stonegate Boulder H: 1.5"



91005 - Stonegate Midnight H: 1.5"

FIRE TABLE ACCESSORIES Note: Fire table covers may vary in color and aesthetics.



44" COVER 005369 H: 21.5" Use ripstop polyester cover with 42" round



45" COVER 005106 H: 25.25" Use ripstop polyester cover with 42" square



54" COVER 005108 H: 25" Use ripstop polyester cover with 48" or 54" round



006139 H: 22.4" Use ripstop polyester cover with 32" x 52" rectangle



36" x 60" COVER 006138 Use ripstop polyester cover with 36" x 60" rectangle



006840 Use in windy conditions

14.5" GLASS GUARD



005561 H: 6.75' Use in windy conditions



15.5" x 28.5" GLASS GUARD 006086 H: 5.8' Use in windy conditions



12.25" BURNER COVER 91007 Smooth aluminum



22" BURNER COVER 91004 Smooth aluminum



14" x 26.25" BURNER COVER 91006 Smooth aluminum



HORIZONTAL LP TANK 005269 - 20 lbs Use with all 19" height fire pits, sold separately



& REGULATOR KIT 005598 Use for in-store demonstrations

FIRE JEWELRY

Note: Aurora and Valero base fire tables come with two 10 lb bags of your choice of one or two colors. Nova base fire pits come with one 10 lb bag and only allow for one color selection. When ordering fire jewelry individually (without a fire table), use the six-digit model number. When ordering with a fire table, use the two-digit color code number that is next to the color name.



13 - CRYSTAL ICE 006117



20 - PLATINUM 006124 - Reflective



16 - COPPER 006120 - Reflective



14 - BRONZE 006118 - Reflective



19 - MIDNIGHT BLACK 006123 - Reflective



15 - GUNMETAL 006119 - Reflective



17 - SAPPHIRE 006121 - Reflective



18 - CARIBBEAN BLUE 006122 - Reflective

UNIVERSAL ANCHOR KIT - Homecrest offers a Universal Anchor Kit (406980) to secure furniture to the ground. This kit consists of four discreet powder-coated brackets and is compatible with most Homecrest lounge seating and table collections.





THROW PILLOWS

Take outdoor comfort and style to the next level with our incredibly durable pillows. Mix and match with solids, patterns, and textures from our fabric offering to add a touch of colorful style to your outdoor space. Whether you're adding color and dimension to deep seating or fashion to a lounge, Homecrest outdoor throw pillows are sure to make a statement.



16" SQUARE 00016 (with Welt) H: 16" W: 16" D: N/A



18" SQUARE 00018 (with Welt) H: 18" W: 18" D: N/A



20" SQUARE 00020 (with Welt) H: 20" W: 20" D: N/A



12" x **16"** KIDNEY 01216 (with Welt) H: 12" W: 16" D: N/A



12" x **22"** KIDNEY 01222 (with Welt) H: 12" W: 22" D: N/A



12" x **30"** KIDNEY 01230 (no Welt) H: 12" W: 30" D: N/A



GRACE CUSHION ARM PILLOW 10380PO (no Welt) H: 8.5" W: 21.5" D: 6"



ALLURE MODULAR LEFT ARM PILLOW 1135POLH H: 12" W: 4" D: 26.5"



ALLURE MODULAR RIGHT ARM PILLOW 1135PORH H: 12" W: 4" D: 26.5"

HOMECREST MARKET UMBRELLAS

CRANK LIFT/AUTO TILT & PULLEY LIFT

Our fiberglass market umbrellas are manufactured using the most resilient materials available. The half-inch thick fiberglass ribs allow the frame to bend and flex easily in windy conditions, while the durable aluminum center pole, maintenance-free resin, and stainless steel parts ensure this umbrella will provide years of worry-free shade. Choose from a heavy gauge pulley system or industry-best crank lift/auto tilt. Our market umbrellas offer commercial-grade quality and durability to any outdoor space.



MARKET UMBRELLA CRANK LIFT/AUTO TILT

This is the ONLY crank lift/auto tilt in the industry designed and warranted for commercial use. Our crank lift/auto tilt market umbrella is engineered to withstand 40 mph sustained winds.

- · 316 stainless steel, commercial-grade, 60° tilt crank handle and axle
- \cdot 1.5" diameter center pole with a durable 1/8" aluminum wall thickness provides incredible strength and durability

Mast Diameter: 1.5"



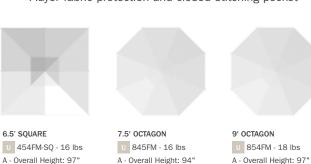
Mast Diameter: 1.5"



MARKET UMBRELLA PULLEY LIFT

Our easy glide pulley system is supported by a durable woven cord, which allows you to effortlessly open and close the umbrella. All of our pulley lift umbrellas are designed with a hook pin to keep the pulley cord out of reach and out of sight. Our pulley lift market umbrella is engineered to withstand 40 mph sustained winds.

- 1.5" diameter center pole with a durable 1/8" aluminum wall thickness provides incredible strength and durability
- 1/2" fiberglass ribs and struts for maximum strength and flexibility
- · Smooth and effortless pulley system
- · Stainless steel grommets attach the canopy securely to the frame
- · 4-layer fabric protection and closed stitching pocket



BASE OPTIONS Note: Umbrella bases are available in all Homecrest frame finishes, except for the aluminum shell with wheels, which is matte silver.

B - Clearance: 76"

Mast Diameter: 1.5"

C - Closed Clearance: 44"



C - Closed Clearance: 41"

Mast Diameter: 1.5"

00091 - 45 lbs H: 20.5" W: 20" D: 20"



ALUMINUM SHELL 00090 - 50 lbs H: 6" W: 18" D: 18" Must fill with sand.



PREMIUM ALUMINUM BASE (with Wheels) 100A - 100 lbs H: 4" W: 24" D: 24"

B - Clearance: 77"

Mast Diameter: 1.5"

C - Closed Clearance: 41"

"bar" when ordering.

CANOPY FABRICS UMBRELLA FINIAL Ranging from patterns to Our market umbrellas solids, visit page 154 for feature high-impact information on available TPU copolymer classic canopy fabric options! Note: All umbrella canopy fabrics with a stripe pattern. except Recacril fabrics, must be ordered in even quantities. BAR HEIGHT POLE OPTION A bar height pole is available and adds 10" to the overall height. Use the umbrella model numbers on the left and specify

MARKET POLE COLORS







MATTE SILVER

MATTE BLACK

Turn the page to view additional umbrella options! —

ARBOR UMBRELLA TELESCOPE

Arbor offers maximum shade and weather protection for commercial environments. Its 9 oz. marine-grade acrylic canopy is supported by reinforced extruded aluminum ribs that connect to a 4" mast. Every detail of this premium giant center-post umbrella ensures that the Arbor will withstand even the harshest conditions. The commercial-grade telescoping crank mechanism allows for effortless opening and closing of the umbrella without having to move any furniture underneath. Umbrellas comparable to Arbor in size and weight almost always require a permanent installation. Arbor is one of the only large shade structures in the industry with a semi-permanent and non-permanent mount available. This umbrella not only looks spectacular, but is a practical shade solution in a number of commercial applications.





13' SOUARE

- U 8110NGU-SQ 195 lbs A - Closed Height: 168"
- B Onen Height: 126"
- C Closed Clearance: 52"
- D Open Clearance: 96"

E - Crank Clearance: 43" Mast Diameter: 4"

16' OCTAGON

- U 896NGU 205 lbs
- A Closed Height: 168"
- B Open Height: 126"
- C Closed Clearance: 66" D - Open Clearance: 98"
- E Crank Clearance: 43"

Mast Diameter: 4"

PRODUCT FEATURES







DOUBLE REINFORCED JOINTS TELESCOPING MAST

EXTRUDED ALUMINUM MAST

Note: Umbrella clearance dimensions are measured while not mounted in a base. Depending on the selected base, these clearance measurements will change. All dimensions have a +/-5" tolerance based on multiple variables: pin placement height, crank tautness, and fabric weight.

BASE OPTIONS Note: Umbrella bases are in matte silver.



STEEL MAX NGU-550-E - 150 lbs H: 5" W: 45" D: 45" Pavers not included.



STEEL MAX NGU-550 - 550 lbs H: 5" W: 45" D: 45" Base includes pavers.



IN-GROUND MOUNT NGU-IG - 18 lbs H: 8" W: 20" D: 20" Can be mounted in concrete, soil, and hard clay.



DIRECT SURFACE MOUNT NGU-DP - 20 lbs H: 5" W: 20" D: 20' Can be mounted to concrete, wood deck, or any stable solid surface.

ARBOR POLE COLOR



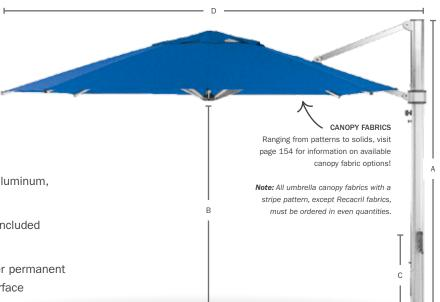
MATTE SILVER


Available in: U Umbrella

SOREN UMBRELLA CANTILEVER

This umbrella combines style with size, strength, and durability to provide a lasting solution to your shade needs. The Soren cantilever umbrella is available in a 13' octagon and a 10' square with five base options. Its 360° rotation and infinite tilt system allow for easy opening and closing, while providing complete shade flexibility. Heavy gauge extruded aluminum and stainless-steel parts on a marine-grade, corrosion-resistant aluminum frame ensure the Soren is ideal for both commercial and residential environments. Choose from among dozens of high-quality fabrics for a beautiful, low-maintenance shade solution!

- Full 360° rotation and the infinite tilt system allow for countless tilt angles, providing hours of maximum shade regardless of the position of the sun
- · Maintenance-free stainless steel hardware
- The crank lift is built for commercial use and is designed for smooth and effortless operation in any environment
- The mast and all critical joints are extruded aluminum, ensuring unmatched strength and durability
- Engineered to withstand 35 MPH winds; the included wind stabilizer kit increases this by 5 MPH
- Multiple mounting options are available, either permanent or semi-permanent, for installation on any surface





10' SQUARE

- U 883ECU-SQ 108 lbs A - Overall Height: 110"
- B Clearance: 82"
- C Closed Clearance: 26"
- D Overall Depth: 135"

Mast Diameter: 3.3" x 5"



13' OCTAGON

- U 880ECU 112 lbs A - Overall Height: 110"
- B Clearance: 82"
- C Closed Clearance: 32"
- D Overall Depth: 163"

Mast Diameter: 3.3" x 5"

PRODUCT FEATURES



INFINITE TILT SYSTEM



EXTRUDED ALUMINUM MAST



EXTRUDED ALUMINUM ON ALL CRITICAL JOINTS

Note: Umbrella clearance dimensions are measured while not mounted in a base. Depending on the selected base, these clearance measurements will change.

All dimensions have a +/-5" tolerance based on multiple variables: pin placement height, crank tautness, and fabric weight.

BASE OPTIONS Note: Umbrella bases are in matte silver, except for the direct surface mount, which is matte black.



STEEL MAX

NGU-550-E - 150 lbs H: 5" W: 45" D: 45" Payers not included.



STEEL MAX

NGU-550 - 550 lbs H: 5" W: 45" D: 45" Base includes payers.



MAX PLATE STACK ECU40G-X3 - 555 lbs H: 2" W: 40" D: 40"



IN-GROUND MOUNT

ECU-IG - 18 lbs H: 20" W: 8" D: 8" Can be mounted in concrete, soil, and hard clay.



DIRECT SURFACE MOUNT

ECU-DP - 12 lbs
H: 5" W: 12.5" D: 12.5"
Can be mounted to concrete, wood deck, or any stable solid surface.





MATTE SILVER

Available in: U Umbrella





FASHION AND FUNCTION


Experience the ultimate in style and selection with Homecrest's outdoor fabrics and durable finishes. With a wide variety of colors and textures, you can choose the look that suits you. Customize your chair, loveseat, sofa, or chaise by using our online Interactive Design Center at design.homecrest.com. Here, you can customize Homecrest furniture with a variety of fabrics and finishes.

HOMECREST FABRICS

SENSATION & OTHER SLINGABLE FABRICS

Design matters. Without great fabrics, outdoor spaces lack meaning and inspiration. The perfect combination of color, texture, and pattern not only adds beauty, but has the power to invigorate and rejuvenate. Our exclusive Sensation slingable fabrics are as innovative as they are beautiful. In addition to our complete sling offerings, Homecrest has partnered with Sunbrella®, Outdura®, and Brisa® to offer exclusive fabric options that feature unparalleled performance and durability without sacrificing design. These fabulous collections help you create a beautiful custom outdoor space tailored to your design aesthetic.

For design ideas and inspiration, visit our website. To help you visualize and customize your chair or fire table, use our Interactive Design Center at design.homecrest.com. Here you'll have the opportunity to: (1) pick your frame, (2) choose your finish, (3) select your fabric, and (4) view, print, and buy.



Five-Year Double Layer Sling Residential Warranty

Homecrest Outdoor Living offers a five-year residential warranty on the celebrated Homecrest double layer sling. Homecrest's patented sling and padded sling designs have been the industry's most comfortable and durable sling products for decades, and customers can now enjoy the longest consumer warranty protection of any sling or padded sling on the market. Our five-year residential warranty applies to all new Homecrest chairs sold with a double layer sling or padded sling design, including air products that feature our double layer sling technology.

SEATING OPTIONS LEGEND:

A Air s Sling Ps Padded Sling C Cushion U Umbrella V Vintage Wire w Welt

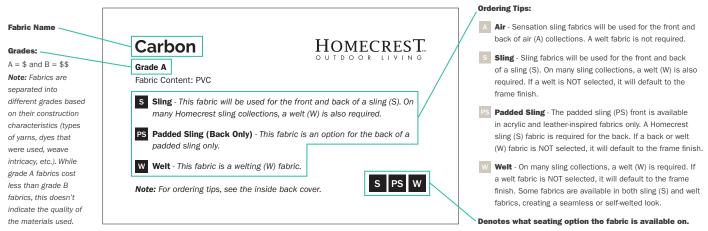
SEATING OPTION & FABRIC SELECTION GUIDE



- Air | Homecrest air collections feature the appearance and comfort of deep seating in a foam-free, cushionless construction. Luxurious and exclusive Sensation sling fabrics are used for the ultimate in low-maintenance comfort, and also feature benefits such as exceptional shape retention and surface memory. The air sling is a double layer design that is extremely comfortable and field-replaceable. All double layer slings carry a five-year residential warranty.
- Sling | The Homecrest-pioneered sling is constructed of two layers for unmatched comfort and support. Our durable sling is easily replaceable and available in a variety of outdoor fabrics, including our exclusive Sensation slings. Minimal maintenance and comfortable design continues to make the Homecrest sling a #1 choice from coast to coast. When selecting a Homecrest sling seating option (except for Allure and Elevate), a welt or binding selection is required. Welting will match the frame finish unless an alternate is selected. Slings utilize the same fabric on the front and back for an attractive look. All double layer slings carry a five-year residential warranty.
- Padded Sling | Our padded sling seating option features a triple layer sling with slight padding for added comfort. This attractive chair, with distinctive silhouette stitching, gives you not only a comfortable sit, but also a stylish addition to your outdoor space. The padded sling seating option expands your fabric options to include Outdura*, Tempotest*, Sunbrella*, and Brisa* acrylic and leather-inspired outdoor fabrics. For the padded sling seating option, select an acrylic or leather-inspired outdoor fabric for the front and a Homecrest sling fabric for the back. Like the sling seating option, our padded sling requires a welt or binding selection. Welting will match the frame finish unless an alternate is selected.
- Cushion | Our durable cushions provide additional comfort in a fast-paced world. The cushion seating option includes UltraCore™, DreamCore™, Luxe Outdoor, dining cushions, removable cushions, and padded seats. Homecrest cushions are extremely comfortable and weather resistant.
- Welt | Welting or binding will match the frame finish unless an alternate is selected.

HOW TO READ A HOMECREST FABRIC LABEL & MAKE ORDERING EASY

When choosing a fabric for the product selected, seating option coding will confirm the availability. Please indicate the fabric grade and follow the "ordering process" instructions for that fabric.



SENSATION FABRICS

For nearly 70 years, Homecrest has built its reputation on quality, innovation, and comfort. One landmark example of this was our introduction of the Sensation sling in 2002. As pioneers in the elastomeric fabric category, we have more than 15 years of experience building Sensation sling furniture; to this day, there is nothing that comes close to the maintenance-free comfort, memory, colorfastness, and longevity of a Homecrest Sensation chair.

Sensation slings are constructed using an elastomeric yarn that is woven together with normal PVC sling fibers, creating a material that has amazing stretch characteristics for comfort, and outstanding memory for fabric longevity. If you have never sat in a Sensation sling chair, you really need to—the difference in comfort between a Sensation sling and a standard PVC sling is remarkable. The fabric stretches and moves according to the frame of the person sitting in it, while providing excellent support and comfort. Once the chair is vacated, the memory of the elastomeric fibers causes the fabric to return to its smooth, clean profile.

Sensation slings also have an incredible strength story to tell. All of Homecrest's standard sling products go through 50,000 cycles of drop-testing, which in itself is remarkable, but Sensation slings go well over 90,000 cycles without damage. Our testing has also shown that Sensation fabrics promote the structural integrity of the metal frames used in chair construction, as the elastomeric characteristics absorb much of the shock that would normally be borne by the supporting frame.

As for maintenance, Sensation fabrics just can't be beat. There's no such thing as a 'dry time' after rain—if a Sensation seat needs to be used immediately after a storm, towel it off and it's ready to go. Likewise, cleaning is a breeze, and the Sensation fabrics' incredible colorfastness makes them look showroom-ready, year-round.

At Homecrest, we use Sensation fabrics on deep seating and dining furniture alike. Whether on a single chair or a giant sectional, all Sensation products feature double layer slings. Plus, our air collections' unique 'cushionless', foam-free construction brings together the very best in comfort, style, and maintenance-free outdoor living.






SLINGABLE FABRICS

Homecrest sling (S) fabrics can be used on all sling seating collections with the exception of Homecrest air (A) collections. Products that indicate air as a seating option are only available in Homecrest's Sensation slings. Homecrest's double layer sling has both a welted design and non-welted design, signified by the collection. The sling fabric will be the same on the front and the back unless a padded sling is selected.

The padded sling (PS) seating option is only available in acrylic and leather-inspired fabrics, also know as cushion (C) fabrics, but require a sling back fabric selection and a welt (W). Look for sling fabrics with the (W) symbol for welting. The welt color will always default to the frame finish welt color unless an alternate is selected.



WELT FABRICS

Homecrest's industry-leading slings and padded slings are constructed using welting. You may select a welting color below to coordinate with your fabric; if no welt fabric is selected, it will default to match the frame finish. These options can also be used as slings and backing for padded slings.



PADDED SLING, CUSHION, & UMBRELLA FABRICS

Experience the ultimate in style and selection with several resilient outdoor padded sling, cushion, and umbrella fabric options. With a wide variety of colors, textures, and patterns available, you can choose the look that suits you. To view our entire list of available fabrics, simply scan the QR code on the right!



OUTDURA® FABRICS

Homecrest has partnered with Outdura to offer Homecrest dealers and consumers more exclusive fabric options. With the addition of these durable and fashion-forward fabrics, you'll be sure to create an outdoor space that speaks your style.

TEMPOTEST® FABRICS

Designed for any outdoor space, Tempotest fabrics combine the resistance and performance of solution-dyed fabric with style and color. These fabrics are treated with Teflon® Extreme, which provides stain resistance, easy cleanability, and minimal maintenance.

BRISA® LEATHER-INSPIRED FABRICS

Brisa leather-inspired outdoor fabrics are available on our cushion and padded sling seating options. For padded slings, we recommend selecting a coordinating solid sling welt/back for a seamless look (i.e. Polar front and Glacier welt/back).

RECACRIL® UMBRELLA FABRICS

Recacril canvases are high-performance fabrics made from fade-resistant, solution-dyed acrylic specially designed for umbrella canopies. All of these marine-grade fabrics undergo rigorous quality assurance testing, have an outer surface finish, and are treated with a specific process that makes the fabric waterproof. These easy-to-clean fabrics are mold and mildew resistant.

Note: Recacril stripe fabrics can only be sewn horizontally. For additional umbrella canopy fabric options, look for the "U" symbol in the other fabric collections. Sunbrella fabrics are available as COM fabrics and may have longer lead times.

ANTIMICROBIAL PROPERTIES

One of the great things about Homecrest Outdoor Living furniture is that it's designed to last for years and perform in any environment. Our products owe this in part to being antimicrobial and easily cleanable.

Homecrest's antimicrobial design starts with our fabric. All of our fabric types are bleachable with the use of a safe bleach cleaning solution, but antimicrobial features go further than that for our most popular fabric types.

For one, our double-layer sling seating—which is known for its high level of comfort—is constructed of antimicrobial-rated, Microban-infused material. And of course, these slings can also be safely bleached without harming their appearance or integrity. This means that our sling seating not only naturally prevents the lingering and transmission of dirt and germs, but it can also easily be cleaned between uses for added protection.



Beyond fabrics, we also have added protections for all of our cushioned seating. With our DreamCore[™] and UltraCore[™] cushions, we include a ticking fabric underlayment beneath the product's exterior. This underlayment prevents transmission of any foreign materials or fluids into the cushion foam. This ensures that cleaning the outer layer of fabric is all the maintenance needed in order to keep our cushioned products hygienic.

Finally, we finish our aluminum frames with a special powder-coating paint. Besides creating an even layer of color, this process makes our frames completely non-porous. In contrast to other materials used in the outdoor furniture industry, such as wood or natural fibers, our powder-coated aluminum frames can be effectively wiped and bleached clean.





FINISHES

All Homecrest outdoor furniture is completely coated with a textured powder-coat finish. Known as an industry leader for our state-of-the-art paint line, our eco-friendly finishing department uses modern powder-coat frame finish colors on all of our furniture frames, tables, and bases. With Homecrest's experience and technology, your outdoor space will endure the seasons, year after year.









34 - NIKO

27 - UMBER

04 - SEDONA







REPLACE. REVIVE. RE-LOVE.

REPLACEMENT SLINGS, CUSHIONS, & PARTS

Whether you're looking for slings, cushions, pillows, paints, or parts, with Homecrest Outdoor Living's exclusive replacement program, you can easily revitalize your existing Homecrest outdoor furniture. Replacements for our outdoor furniture are available for both current and discontinued products. Replacements for many of our classic outdoor furniture collections are still available today, including our vintage wire frame collections.

NEED HELP IDENTIFYING A PRODUCT?

Homecrest has made it easy to determine which collection your product is a part of. Here are three tools to help you with the identification of your product:

The **Catalog Archive**, found at **homecrest.com/catalog-archive**, is an invaluable tool for identifying replacements for resilient Homecrest outdoor furniture by allowing you to look through past catalogs. With the model number identified, use the Model Identification Guide to direct you to the replacement number needed.

The **Model Identification Guide**, found at **homecrest.com/model-identification**, allows you to search (Ctrl-F) by model number, collection name, year of purchase, and product type (i.e. glider, swivel rocker, etc). Once you have found your product, refer to the "Replacement #" column to find the replacement number you need to use when placing an order. **Note:** Replacement arm and floor glides are also listed.

Products manufactured after 1998 have a **manufacturing decal**, which is located on the product's metal frame. On the manufacturing decal, there is a set of digits. The first two digits indicate the week of the year the product was produced, the next set of digits represent the product's model number, and the last two digits are the year the product was produced. With the model number identified, use the Model Identification Guide to direct you to the replacement number needed.







HOW TO IDENTIFY YOUR SLING OR PADDED SLING BASKET

The majority of replacement baskets are low back and high back sling chairs that Homecrest has produced over the years. These chairs utilize four different replacement slings. Here is a quick way to identify replacements needed for these four types of chairs.

· Determine if your chair has an external or internal cross bar and if your chair is a high back sling or a low back sling.



· Select your sling style. Note: A sling replacement tool is included with each order.



HOW TO DETERMINE THE FABRIC YOU NEED

Reference swatch labels or the fabric index in both the catalog and price list to identify fabrics that are available for your type of replacement. You can view an example of the fabric label on page 151.



ASSEMBLY OF REPLACEMENTS

There are several how-to guides and videos available at **homecrest.com/replacements** that will assist you with the assembly of your slings and padded slings.



Need help visualizing these options? Visit the Interactive Design Center at **design.homecrest.com** to create the look that fits your style! Note: Colors are representations, please refer to an actual sample.

CELEBRATING NEARLY 70 YEARS...

From early ottomans, to the original swivel rocker, to one of today's leading outdoor furniture manufacturers, the Homecrest brand has been an industry favorite since 1953. Homecrest combines a rich history of quality and classic design with today's demand for affordable luxury and versatile living. Over the years, Homecrest's focus has broadened to encompass the increasing demands of sophisticated, style-driven consumers seeking to complement their homes' interior designs and create a seamless flow between indoor and outdoor living spaces.



#25 CHAIR

KINGSTON



EDINA

1971

Vinyl strap is a growing

category, bringing new color

and style. The growing wire

frame collection Edina, in

the popular Holly Hill fabric pattern, is widely retailed

across the country.



CRICKET



HOLLY HILL

1953

Homecrest begins in the back warehouse of a furniture store making a Hassock ottoman.



1956

Homecrest patents a swivel rocker mechanism and introduces it on an indoor chair, which brings growth to the company.



Homecrest enters the outdoor casual market with a wire frame café chair.



Well-known models like the 36 and 90 chairs are introduced.



1966

Homecrest's growth inspires a variety of both indoor and outdoor collection designs.



1983

Homecrest introduces the double layer sling, which provides unsurpassed comfort. The double layer sling is unique to the industry and is still in use today.



Homecrest retires the wire collection, yet continues to offer replacement cushions and slings today for most collections, including vintage wire.



Homecrest adds a padded sling option to the growing list of collections.

1991

The introduction of the Holly Hill cushion collection allows Homecrest to offer a wider variety of low-maintenance aluminum pieces to fit the needs of a growing market.



SINCE 1953



AFFINITY



PALISADE



BELLAIRE



ELEMENTS AIR



INFINITI

2000

Homecrest moves into a new state-of-the-art manufacturing facility, which remains home today. All products continue to be proudly engineered and manufactured in the USA.



2001

Homecrest receives the Manufacturer Leadership Award for the fifth time.

2002

Homecrest takes the comfort of the double layer sling to the next level with the use of Sensation stretchable fabrics. Another industry first.



2004

The Holly Hill sling collection is named a Consumers Digest Best Buy.

2009

Homecrest introduces the industry's first swivel rocker balcony stool.

2011

The innovative Airo², a cushionless deep seating group, is introduced to the industry. Airo² offers the comfort of a cushion with the easy care of a sling.

2013

Taking inspiration from Homecrest's 1960s B99 chair, Homecrest launches the Bellaire collection.

2015

It was an exciting new product launch year at Homecrest with fashion-forward styles that continue to speak comfort. A few introductions include Grace deep seating, Grace sling, and over 100 fire table combinations.

2016

The nostalgia of a long-time Homecrest customer favorite prompted Homecrest to introduce the Liberty Barrel Chair.



2017

Homecrest introduces
Elements air and Grace
air. This newly expanded
category brings the most
revolutionary seating
collections to hit the
outdoor furniture market
in years. The new Air
design builds on the Airo²
collection and the popular
and proven double layer
sling design Homecrest is
well-known for.

2018

This year marks Homecrest's
65th anniversary, and
they continue to design
and manufacture products
in Wadena, Minnesota.
Homecrest introduces the
five-year warranty on all
double layer slings, as well as
three "Designed with Weight"
sling collections.

2019

Homecrest introduces new HDPE and aluminum mixed material collections, Eden and Maddox.



2020

Homecrest introduces three mid-century modern collections in air and cushion categories.



Made in the USA



HOMECREST LIMITED WARRANTIES

Product must be registered at myhomecrest.com to activate warranty.

Homecrest Outdoor Living, LLC (Homecrest) is devoted to providing consumers with industry-leading comfort and quality. With nearly 70 years of experience in manufacturing outdoor furniture, we are widely known for our comfort, quality, and style. Our suppliers, manufacturing team, and sales personnel are devoted to making your experience with our products an enjoyable one.

Homecrest's Residential Limited Warranties apply to Homecrest products used in a residential setting only. Homecrest's Commercial Limited Warranties apply to Homecrest products used in a commercial setting only. All warranty periods are based on the original purchaser's date of purchase and are not transferable. All warranties apply only to products shipped from the factory after January 1, 2008 (product codes ending in –08 or later). The purchaser must comply with the required warranty registration as explained. There is no warranty in existence if there is failure to register. Product warranties must be registered at myhomecrest.com within 60 days of purchase for warranty to be activated. A copy of the original sales receipt and the product code must be submitted with all warranty claims (photos may also be required). Any repair of the Product undertaken without prior written authorization from Homecrest will void this warranty. Warranty for any refinished or replaced Product shall be only for the remainder of the warranty period applicable to the original product.

THESE LIMITED WARRANTIES ARE IN LIEU OF ALL OTHER EXPRESS OR IMPLIED WARRANTIES AND EXPRESS THE SOLE AND EXCLUSIVE LIABILITY OF HOMECREST EXCEPT AS EXPRESSLY STATED HEREIN. THERE ARE NO OTHER WARRANTIES OR GUARANTEES, ORAL OR WRITTEN, EXPRESS OR IMPLIED, FROM ANY COURSE OF DEALING OR USAGE OF TRADE. ALL SUCH IMPLIED WARRANTIES, INCLUDING ANY WARRANTIES OF MERCHANTABILITY OR FITNESS FOR INTENDED PURPOSE, ARE EXPRESSLY DISCLAIMED. THESE LIMITED WARRANTIES MAY NOT BE MODIFIED, EXTENDED, OR ENLARGED BY ANY REPRESENTATIVE OF HOMECREST OR INTERMEDIATE SALES ASSOCIATE OR AGENT.

These warranties give you specific legal rights. You may also have other rights which may vary from state to state. Some states do not allow the exclusion or limitation of incidental or consequential damages, so the above limitations or exclusions may not apply to you.

WHAT OUR WARRANTIES COVER

Aluminum and Steel Frames (excluding Umbrella frames) | 15 years residential and 5 years commercial | Aluminum and steel frames are covered from structural failures for 15 years of residential use and 5 years of commercial usage. If the frame fails during the 15 years residential or 5 years commercial under normal usage and it is not the result of abuse or an act of God, Homecrest will repair or replace the frame at the manufacturer's discretion. If replacement is required and your original frame is no longer manufactured, we will replace it with a similar product. Homecrest will pay the warranty freight if within the first year in the Continental United States. Return of product will not be accepted without prior written approval.

HDPE Surfaces | 15 years residential and 5 years commercial | HDPE surfaces (table tops and benches) are covered from significant warpage and structural failures for 15 years from date of purchase of residential use and 5 years of commercial usage. If the frame or HDPE surface fails, or the HDPE surface significantly warps, during the 15 years residential or 5 years commercial under normal usage and it is not the result of abuse or an act of God, Homecrest will repair or replace the frame, or the HDPE component, at the manufacturer's discretion. If replacement is required and your original frame or HDPE surface is no longer manufactured, we will replace it with a similar product. Homecrest will pay the warranty freight if within the first year in the Continental United States. Return of product will not be accepted without prior written approval.

Fire Table Burners | Crossfire® burner 15 years residential and 5 years commercial and Crystal Fire burner 2 years residential and 1 year commercial | Of our two styles of fire table burners, the Crossfire burners (brass 24" round and 12" x 24" rectangle) are warranted for a period of 15 years of residential use and 5 years of commercial usage. Our Crystal Fire burners (stainless steel 12" round, 24" round, and 12" x 24" rectangle) are warranted for a period of 2 years of residential use and 1 year of commercial usage. For both versions, the warranty is limited to the replacement or repair of defective components or workmanship. Homecrest will pay the warranty freight if within the first year in the Continental United States. Return of product will not be accepted without prior written approval. If replacement is required and your original product is no longer available, we will replace it with a similar product.

Umbrella Canopies | 10 and 5 years residential and 7 and 2 years commercial | Umbrellas manufactured with Recacril fabric are warranted for 10 years of residential use and 7 years of commercial usage when maintained per the recommended care and maintenance instructions. All other upholstery grade fabrics will carry a warranty for 5 years of residential use and 2 years of commercial usage when maintained per the recommended care and maintenance instructions. In the event replacement is required, Homecrest will replace the canopy with the same (if available) or comparable fabric based on manufacturer's discretion (installation labor not included). Homecrest will pay the warranty freight if within the first year in the Continental United States. Return of product will not be accepted without prior written approval.

Painted Surfaces (peeling, flaking, or blistering) | 5 years residential and commercial | Painted frame surfaces are covered against peeling, flaking, or blistering for a period of 5 years for both residential and commercial usage. If the painted surface peels, flakes, or blisters and the furniture has been maintained per the recommended care and maintenance instructions, Homecrest will repair or replace the frame at the manufacturer's discretion. If replacement is required and your original product is no longer manufactured, we will replace with a similar product. Homecrest will pay the warranty freight if within the first year in the Continental United States. Return of product will not be accepted without prior written approval.

Double Layer Slings and Padded Slings | 5 years residential and 2 years commercial | The fabrics used on our double layer slings and padded slings are warranted against tearing, discoloration, or excessive fading for 5 years of residential use and 2 years of commercial usage when maintained per the recommended care and maintenance instructions. In the event a replacement is required, Homecrest will replace the double layer sling or padded sling with the same (if available) or comparable fabric based on manufacturer's discretion (installation labor not included). Homecrest will pay the warranty freight if within the first year in the Continental United States. Return of product will not be accepted without prior written approval. Double layer slings and padded slings 5 year residential and 2 year commercial warranties are valid on product purchased after March 1, 2017.

Umbrella Frames | 3 years residential and commercial | The frame structures of Homecrest Soren, Arbor, and Market umbrellas are covered from structural failures for 3 years of both residential and commercial usage. Warranty includes manufacturer defects to the notch, runner, center pole, and skeleton structure. Warranty DOES NOT INCLUDE damages sustained to these umbrella frames while in any degree of tilt. Homecrest will repair, replace, or provide replacement parts at the manufacturer's discretion. If replacement is required and your original product is no longer manufactured, we will replace it with a similar product. Homecrest will pay the warranty freight if within the first year in the Continental United States. Return of product will not be accepted without prior written approval. This warranty is not valid on umbrella frames purchased prior to September 1, 2020.

Natural Series Table Tops | 3 years residential and 1 year commercial | Natural Series table tops are warranted against structural failures, finish cracks, and blisters for 3 years of residential use and 1 year of commercial usage. Failure to properly maintain the table top or store it properly during inclement weather will void the warranty. If the table top fails or the finish cracks or blisters during the warranty period, we will repair, refinish, or replace the top. Homecrest will pay the warranty freight if within the first year in the Continental United States. Return of product will not be accepted without prior written approval.

Vinyl Straps | 3 years residential and 1 year commercial | Vinyl strapping is warranted from discoloration or breakage for 3 years of residential use and 1 year of commercial usage. In the unlikely event that the strap significantly discolors or breaks, Homecrest will supply replacement strap (installation labor not included). Glider bearing hangers are warranted against failure for 3 years of residential use and 1 year of commercial usage. In the unlikely event a bearing hanger fails, Homecrest will supply a replacement hanger (installation labor not included).

Woven | 3 years residential and 1 year commercial | Homecrest Woven products are covered against fading, cracking, and structural failure for 3 years of residential use and 1 year of commercial usage. If replacement is required and your original product is no longer available, we will replace it with a similar product based on manufacturer's discretion (installation labor not included). Homecrest will pay the warranty freight if within the first year in the Continental United States. Return of product will not be accepted without prior written approval.

Cushions | 2 years residential and 1 year commercial | The fabrics used on our cushions are warranted against tearing, discoloration, or excessive fading for 2 years of residential use and 1 year of commercial usage when maintained per the recommended care and maintenance instructions. In the event replacement is required, Homecrest will replace the cushion with the same (if available) or comparable fabric based on manufacturers discretion (installation labor not included). Homecrest will pay the warranty freight if within the first year in the Continental United States. Return of product will not be accepted without prior written approval.

Miscellaneous Items | 1 year residential and commercial | The finish on coiled steel spring rocker mechanisms, plastic parts, flex plates, glides, swivel inserts, and umbrella bases is warranted for 1 year of both residential and commercial usage when maintained per the recommended care and maintenance instructions. Homecrest will repair or replace the product at the manufacturer's discretion. Homecrest will pay the warranty freight if within the first year in the Continental United States. Return of product will not be accepted without prior written approval. If replacement is required, and your original product is no longer available, we will replace with a similar product.

Replacement Program | 1 year residential and commercial | All slings, cushions, parts, etc. purchased online through shop.homecrest.com or through a retailer carry a 1 year warranty from date of purchase when maintained per the recommended care and maintenance instructions. In the event replacement is required, Homecrest will replace the product with the same (if available) or comparable fabric based on manufacturer's discretion (installation labor not included). Homecrest will pay the warranty freight if within the first year in the Continental United States. Return of product will not be accepted without prior written approval.

WHAT OUR WARRANTIES DO NOT COVER

These Limited Warranties are restricted to failures resulting only from normal usage and natural weathering and will not cover damage or failure of product attributable to:

- · Acts of God, falling objects, fire, explosions, external forces, or any similar physical damage.
- Failure caused by misuse or lack of appropriate care and maintenance of the products (including rust). Refer to the care and maintenance instructions.
- · Damage caused by caustic chemicals and/or power washers.
- Products shipped from the previous factory prior to January 1, 2008.
- · Glass and acrylic table tops.
- · Vinyl furniture covers.
- $\boldsymbol{\cdot}$ Showroom samples and factory outlet purchases.
- · Normal fading of fabrics, straps, and painted surfaces.
- Bursting and cracking of tubing and extrusion caused by exposure to moisture and freezing temperatures.
- · Return freight after one year.
- Salt water exposure—due to the demands of salt air, weekly cleaning and quarterly waxing of painted surfaces must be maintained to prevent finish blisters and corrosion. Failure to carefully follow our care and maintenance instructions will void the warranty.

CLAIMS PROCEDURE

In the event that a warranty claim file needs to be opened, contact your local Homecrest retailer/commercial dealer to facilitate the process. If a local retailer/commercial dealer is not available, you may also contact Homecrest via our website by going to myhomecrest.com. Warranty for any refinished or replaced product shall be only for the remainder of the warranty period applicable to the original product. During the warranty process, you may be required to either return the defective merchandise or provide proof of destruction. Working through your local retailer/commercial dealer is highly recommended, when possible. Many of our retailers/commercial dealers can fix and/or handle issues immediately, saving you both time and expense in the warranty process.

FREIGHT

All Homecrest furniture is delivered to the carrier in factory new condition. Claims for damage or losses that occur during shipping must be noted at the time of delivery and filed with Homecrest. Send written notice of the claimed condition to Homecrest Outdoor Living, LLC, 1250 Homecrest Avenue, Wadena, MN 56482.

TAKE A DEEPER DIVE

Looking for more information on Homecrest Outdoor Living?

Visit the Homecrest modern web experience where you can get more detailed information on products and view additional beauty photography.



Need help visualizing your Homecrest furniture? Visit the Interactive Design Center at **design.homecrest.com** to create the look that fits your style!

CONNECT WITH US

Connect with Homecrest Outdoor Living on social media today to keep up to date with all of our latest product features, trends, beauty photography, and more!



www.homecrest.com